CITY OF TALLAHASSEE & LEON COUNTY

CAPITAL IMPROVEMENTS SCHEDULE



Components of the Schedule of Capital Improvements:

- City of Tallahassee Adopted 5-year Capital Improvements Program Excerpts
- Leon County Adopted 5-year Capital Improvements Program Excerpts
- Blueprint Intergovernmental Agency Capital Improvements Program
- CRTPA 5-year Transportation Improvement Program, Major Capacity
- CRTPA Regional Mobility Plan (RMP) Priority Project List
- Significant Benefit Project Priority List
- Leon County School District 2023-2024 Work Plan

City of Tallahassee Adopted 5-year Capital Improvements Program Excerpts

FY24 - FY28 Five Year Capital Improvement Plan by Funding Source

	FY24	FY25	FY26	FY27	FY28	All Periods
All Departments	253,088,742	221,098,618	228,025,326	202,924,680	185,425,613	1,090,562,97
270000 - Aviation	10,574,500	8,410,000	16,398,889	13,710,000	10,443,333	59,536,72
270203 - CAPITAL PROG & ENV COMPLIANCE	10,574,500	8,410,000	16,398,889	13,710,000	10,443,333	59,536,72
Air Carrier Apron Improvements	0	0	0	3,100,000	0	3,100,00
Air Service Improvement Program	200,000	200,000	200,000	200,000	200,000	1,000,00
Air Traffic Control Tower Repairs & Maintenance	80,000	80,000	80,000	80,000	80,000	400,00
Airfield Preservation	150,000	150,000	150,000	150,000	150,000	750,00
Airport Safety Project	15,000	15,000	15,000	15,000	15,000	75,00
ARFF Station Maintenance	15,000	15,000	15,000	15,000	15,000	75,00
Aviation Stormwater	25,000	25,000	25,000	25,000	25,000	125,00
Baggage Handling System-Repairs & Maintenance	75,000	75,000	75,000	75,000	75,000	375,00
Business/Economic Development	35,000	35,000	35,000	35,000	35,000	175,00
Chillers/Boilers Maintenance	60,000	60,000	60,000	60,000	60,000	300,00
Emergency Maintenance	50,000	50,000	50,000	50,000	50,000	250,00
Passenger Loading Bridge	30,000	30,000	30,000	30,000	30,000	150,00
Marketing and Promotions	50,000	50,000	50,000	50,000	50,000	250,00
Miscellaneous Major/Minor Repair/Replacement/Improvements	250,000	250,000	250,000	250,000	250,000	1,250,00
Public Address System*	10,000	10,000	10,000	10,000	10,000	50,00
Rental Car Improvements	150,000	150,000	150,000	150,000	150,000	750,00
Safety & Security System Repairs	65,000	65,000	65,000	65,000	65,000	325,00
Taxiway Alpha North Rehabilitation	0	0	8,888,889	0	0	8,888,88
Vehicle Replacement Upgrade	10,000	10,000	10,000	10,000	10,000	50,00
Contract Security	35,000	35,000	35,000	35,000	35,000	175,00
Floor Care	20,000	20,000	20,000	20,000	20,000	100,00
Professional Studies	100,000	100,000	100,000	100,000	100,000	500,00
Airport Access and Roadway Realignment	0	0	0	0	4,500,000	4,500,00
Taxiway Charlie, Zulu and T-Hangar Rehabilitation and Lighting and	0	750,000	0	8,000,000	0	8,750,00
Helicopter Parking		· .				
MUPIDS	45,000	45,000	45,000	45,000	45,000	225,00
CBP / FTZ	500,000	450,000	450,000	450,000	450,000	2,300,00
Airfield Pavement Maintenance	150,000	150,000	150,000	150,000	150,000	750,00
Aircraft Rescue and Fire Fighting Truck 52 Replacement	0	0	1,200,000	0	0	1,200,00
Air Carrier Incentive Program	300,000	300,000	300,000	300,000	300,000	1,500,00
Airport Security Improvements	1,450,000	0	0	0	0	1,450,00
Cargo Apron Expansion	0	0	0	0	3,333,333	3,333,33
Terminal Front Entrance Pedestrian & Traffic Safety Improvements	1,000,000	0	0	0	0	1,000,00
Terminal Modernization – Main Terminal Central Plant Replacement	4,145,000	0	0	0	0	4,145,00
Terminal Modernization – Landside Restroom Renovations	0	2,000,000	0	0	0	2,000,00
Terminal Modernization - Elevator & Air Handler Improvements	0	2,800,000	0	0	0	2,800,00
Terminal Passenger Loading Bridge Replacement - A5/A6	0	0	3,700,000	0	0	3,700,00
Homeland Security	200,000	200,000	200,000	200,000	200,000	1,000,00
Wireless Technology Improvements	10,000	10,000	10,000	10,000	10,000	50,00
Terminal Modernization – Airside Restroom Renovations	1,000,000	0	0	0	0	1,000,00
ARFF Ring-Down Phone	70,000	0	0	0	0	70,00
FAA Tech OPS Support Building	50,000	250,000	0	0	0	300,00
Furniture and Fixtures	60,000	30,000	30,000	30,000	30,000	180,00
Ground Handling Equipment	20,000	0	0	0	0	20,00
Replacement of Taxiway Airfield Signage	149,500	0	0	0	0	149,50
120000 - City Treasurer-Clerk	100,000	600,000	300,000	150,000	275,000	1,425,00
120301 - RECORDS	0	0	75,000	0	275,000	350,00
OnBase Upgrade	0	0	75,000	0	75,000	150,00
Records Warehouse Repairs	0	0	0	0	200,000	200,00
120401 - REVENUE	100,000	600,000	150,000	150,000	0	1,000,00
Revenue Management System Upgrade/Replacement	0	500,000	0	0	0	500,00
Revenue Management System Enhancements	100,000	100,000	150,000	150,000	0	500,00
120601 - RISK MANAGEMENT	0	0	75,000	0	0	75,00
RISKMASTER Claims Management Application Upgrade	0	0	75,000	0	0	75,00
160000 - Technology & Innovations	24,093,914	10,552,276	12,297,482	14,180,795	11,210,138	72,334,60
160101 - Office of the CIO	1,300,000	3,052,500	3,170,625	3,294,656	3,424,889	14,242,67
Enterprise Software	1,000,000	2,362,500	2,480,625	2,604,656	2,734,889	11,182,67
T&I Service Management	300,000	690,000	690,000	690,000	690,000	3,060,00
160102 - Information Security	500,000	689,055	713,236	738,318	812,149	3,452,75
Cybersecurity	500,000	689,055	713,236	738,318	812,149	3,452,75

FY24 - FY28 Five Year Capital Improvement Plan by Funding Source

	FY24	FY25	FY26	FY27	FY28	All Periods
160201 - INNOVATIONS DEVELOPMENT	390,000	98,700	103,600	108,800	114,200	815,30
Smart City	390,000	98,700	103,600	108,800	114,200	815,30
160301 - PROJECT MANAG & IMPLEMENTATION	15,947,914	550,000	585,000	620,000	655,000	18,357,91
Utility Technology Project Master	15,447,914	0	0	0	0	15,447,91
Enterprise Wide CityWorks Impl	400,000	535,000	570,000	605,000	640,000	2,750,00
Case Management System	100,000	15,000	15,000	15,000	15,000	160,00
160401 - ENTERPRISE INFRASTRUCTURE	2,510,000	3,275,000	3,275,000	3,275,000	3,275,000	15,610,00
TI Lease Equipment	2,000,000	2,605,000	2,605,000	2,605,000	2,605,000	12,420,00
Hardware Replacement Improvements	250,000	400,000	400,000	400,000	400,000	1,850,00
Software Upgrades	85,000	95,000	95,000	95,000	95,000	465,00
Information Technology Center	175,000	175,000	175,000	175,000	175,000	875,00
160501 - SOFTWARE SERVICES	330,000	250,000	250,000	250,000	250,000	1,330,00
Applications and Database Upgr	330,000	250,000	250,000	250,000	250,000	1,330,00
160601 - PUBLIC SAFETY TECHNOLOGY	2,374,000	1,809,900	3,347,900	2,011,900	2,078,900	11,622,60
Public Safety Technology - CDA	150,000	150,000	150,000	150,000	150,000	750,00
Public Safety Technology - TPD	2,204,000	1,589,900	2,577,900	1,841,900	1,908,900	10,122,60
CDA VxRail Maintenance and Replacement	0	50,000	600,000	0	0	650,00
CDA VDI Annual Maintenance	20,000	20,000	20,000	20,000	20,000	100,00
160701 - Utilities Technology	300,000	420,000	445,000	475,000	500,000	2,140,00
Utility Technology Support and Access Database Replacement	300,000	420,000	445,000	475,000	500,000	2,140,00
160901 - 800 MHZ RADIO SYSTEM	442,000	407,121	407,121	3,407,121	100,000	4,763,36
Remote dispatch console	282,000	0	0	0	0	282,00
Virtual Prime Site	0	307,121	307,121	307,121	0	921,36
In building Bi-Directional Amplifiers (BDA)	100,000	100,000	100,000	100,000	100,000	500,00
Tower Site Security	60,000	0	0	0	0	60,00
Console replacement at CDA/airport/station 21	0	0	0	3,000,000	0	3,000,00
200000 - Fire	7,497,500	7,497,500	1,247,500	1,247,500	1,247,500	18,737,50
200101 - FIRE - ADMINISTRATION	7,497,500	7,497,500	1,247,500	1,247,500	1,247,500	18,737,50
Facilities Management & Maintenance Master	400,000	400,000	400,000	400,000	400,000	2,000,00
Fire Hydrant Maintenance Master	847,500	847,500	847,500	847,500	847,500	4,237,50
New Station 17 - Lake Bradford Rd.	6,250,000	6,250,000	0	0	0	12,500,00
210000 - Police	9,022,155	2,140,178	3,406,200	2,390,150	2,473,900	19,432,58
210101 - POLICE - OFFICE OF THE CHIEF	222,750	245,050	269,550	296,500	326,150	1,360,00
TPD Laptop Computer Replacement	222,750	245,050	269,550	296,500	326,150	1,360,00
210503 - Patrol Operations	0	14,000	14,700	15,450	16,250	60,40
RAPID ID Budget	0	14,000	14,700	15,450	16,250	60,40
210505 - POLICE - TACTICAL OPERATIONS	25,000	20,000	20,000	58,100	20,000	143,10
Drone Replacement	25,000	20,000	20,000	20,000	20,000	105,00
Ballistic Vest Replacement	0	0	0	38,100	0	38,10
210604 - POLICE - OPERATIONAL SUPPORT	0	18,100	909,000	19,950	0	947,05
Canine Replacement	0	18,100	38,000	19,950	0	76,05
Canine Facility Renovation	0	0	871,000	0	0	871,00
210701 - HIGH RISK OFFENDERS	0	0	0	0	22,000	22,00
Brasstrax Machine	0	0	0	0	22,000	22,00
210703 - POLICE - TRAINING	55,000	12,550	13,000	13,500	24,000	118,05
Less Lethal Weapon System	55,000	3,600	3,600	3,600	15,500	81,30
Ballistic Shields	0	8,950	9,400	9,900	8,500	36,75
210704 - Employee Resources	1,740,405	1,652,478	2,004,950	1,802,650	1,879,800	9,080,28
Body Worn Camera System	718,400	747,200	777,100	808,200	840,600	3,891,50
Taser Replacement Project	331,128	331,128	396,000	415,800	436,600	1,910,65
Automated License Plate Readers	180,000	189,000	198,450	208,400	218,800	994,65
Operational Support Traffic Safety Equipment	0	66,150	69,450	72,900	76,550	285,05
In-car Printer Replacement	40,000	40,000	0	0	0	80,00
Public Safety Camera Systems	100,000	100,000	100,000	100,000	100,000	500,00
Video Management System and Analytic Software	0	0	276,000	0	000,000	276,00
Real Time Crime Center Infrastructure	221,777	24,000	25,200	26,450	27,800	325,22
Digital Forensic Analysis	71,100	74,650	78,400	82,350	86,450	392,95
Investigative Electronics	78,000	80,350	84,350	88,550	93,000	424,25
210705 - POLICE-INT_EXT AFFAIRS BUREAU	49,000	28,000	25,000	34,000	35,700	171,70
AED System Sustainment	49,000	28,000	25,000	34,000	35,700	171,70
210804 - POLICE - FACILITY MANAGEMENT	6,930,000	150,000	150,000	150,000	150,000	7,530,00
New Police Facility - construction	6,780,000	0	0	0	0	6,780,00
14044 I Olice I acility - construction	0,700,000	U	U	U	U	0,700,00

FY24 - FY28 Five Year Capital Improvement Plan by Funding Source

	FY24	FY25	FY26	FY27	FY28	All Periods
230000 - Parks & Recreation	10,800,000	3,200,000	6,500,000	750,000	750,000	22,000,00
230101 - PARKS & RECREATION - ADMIN	600,000	600,000	600,000	600,000	600,000	3,000,00
PRNA RR&I Master	600,000	600,000	600,000	600,000	600,000	3,000,00
230302 - P&R - MAJOR YOUTH SPORTS	0	200,000	0	0	0	200,00
Levy Park Improvements	0	200,000	0	0	0	200,00
230303 - P&R - AQUATICS	250,000	0	0	0	0	250,00
Jack McLean Pool Liner	250,000	0	0	0	0	250,00
230401 - P&R - PARKS MAINTENANCE	7,800,000	250,000	3,750,000	0	0	11,800,00
East/Northeast Recreation Cen	0	250,000	3,750,000	0	0	4,000,00
Senior Center	7,800,000	0	0	0	0	7,800,00
230701 - ANIMAL SHELTER	150,000	150,000	150,000	150,000	150,000	750,00
Animal Service Center RR&I	150,000	150,000	150,000	150,000	150,000	750,00
231002 - Neighborhood Affairs	2,000,000	2,000,000	2,000,000	0	0	6,000,00
Neighborhood First	2,000,000	2,000,000	2,000,000	0	0	6,000,00
260000 - Housing and Community Resilience	225,000	225,000	375,000	375,000	375,000	1,575,00
260101 - Revitalization	25,000	75,000	225,000	225,000	225,000	775,00
Historic Property Preservation Grant and Loan Pool	0	0	150,000	150,000	150,000	450,00
Vacant to Vibrant	25,000	75,000	75,000	75,000	75,000	325,00
260901 - Housing	200,000	150,000	150,000	150,000	150,000	800,00
Water and Sewer System Charge and Tap Fee Waivers	200,000	150,000	150,000	150,000	150,000	800,00
280000 - StarMetro	20,500,000	0	0	0	0	20,500,00
280101 - STARMETRO - MANAGEMENT	20,500,000	0	0	0	0	20,500,00
South City Transit Center	20,000,000	0	0	0	0	20,000,00
StarMetro Administrative Office Sewer Repair	500,000	0	0	0	0	500,00
290000 - Electric & Gas Utility	60,578,000	64,524,000	72,483,000	51,075,000	56,761,000	305,421,00
290101 - ELECTRIC - MANAGEMENT	300,000	307,000	314,000	321,000	328,000	1,570,00
Operations Center RR&I	300,000	307,000	314,000	321,000	328,000	1,570,00
290102 - ELECTRIC - SYSTEM CONTROL	10,151,000	6,047,000	4,870,000	5,398,000	11,492,000	37,958,00
Relay & Metering RR&I	955,000	572,000	411,000	420,000	429,000	2,787,00
Sub-SCADA Mods &Upgrades	581,000	590,000	599,000	718,000	618,000	3,106,00
SCADA Replacement	4,500,000	0	0	300,000	5,500,000	10,300,00
Electric System Communication	1,350,000	1,620,000	660,000	1,060,000	1,780,000	6,470,00
OMS Replacement	165,000	165,000	0	0	165,000	495,00
Meter Installations	2,600,000	2,700,000	2,800,000	2,900,000	3,000,000	14,000,00
Back-up Control Center	0	400,000	400,000	0	0	800,00
290201 - ELECTRIC - SYSTEM PLANNING	2,400,000	2,400,000	2,900,000	2,900,000	2,900,000	13,500,00
Electric System Planning Resource Studies	500,000	500,000	500,000	500,000	500,000	2,500,00
Energy Efficiency & DSM	500,000	1,500,000	2,000,000	2,000,000	2,000,000	8,000,00
Clean Energy Plan IRP	200,000	200,000	200,000	200,000	200,000	1,000,00
Solar Capacity Expansion	200,000	200,000	200,000	200,000	200,000	1,000,00
COT_EV Charging Stations	1,000,000	0	0	0	0	1,000,00
290301 - ELECTRIC - HOPKINS	3,360,000	4,710,000	17,785,000	4,360,000	4,510,000	34,725,00
Hopkins Master-Outages & BOP W	3,360,000	4,710,000	17,785,000	4,360,000	4,510,000	34,725,00
290302 - ELECTRIC - PURDOM	2,225,000	1,050,000	1,000,000	2,000,000	2,150,000	8,425,00
Purdom Master-Outages & BOP Work	2,225,000	1,050,000	1,000,000	2,000,000	2,150,000	8,425,00
290503 - GAS UTILITY	4,830,000	4,955,000	4,884,000	5,016,000	5,151,000	24,836,00
Gas Operations Master	4,530,000	4,655,000	4,584,000	4,716,000	4,851,000	23,336,00
Gas A/R Master	300,000	300,000	300,000	300,000	300,000	1,500,00
290701 - POWER DELIVERY	37,312,000	45,055,000	40,730,000	31,080,000	30,230,000	184,407,00
Distribution Construction	4,982,000	8,425,000	6,500,000	5,600,000	5,100,000	30,607,00
New Service Installations	4,600,000	4,700,000	4,700,000	4,950,000	4,950,000	23,900,00
Street & Area Lighting	3,600,000	3,600,000	3,200,000	3,200,000	3,200,000	16,800,00
Substation Construction	7,000,000	15,000,000	15,000,000	5,000,000	5,000,000	47,000,00
Transmission Construction	800,000	3,500,000	1,500,000	1,500,000	1,500,000	8,800,00
T&D-Substation RR&I	400,000	400,000	400,000	400,000	400,000	2,000,00
Electric A/R Master	5,000,000	5,000,000	5,000,000	5,000,000	5,000,000	25,000,00
Transmission & Distribution RR&I	8,680,000	3,680,000	3,680,000	3,680,000	3,330,000	23,050,00
Property Acquisitions	0	500,000	500,000	500,000	500,000	2,000,00
Electric A/R Master (write-offs)	250,000	250,000	250,000	250,000	250,000	1,250,00
OH to URD Upgrades (Fd 401)	0	0	0	250,000	250,000	500,00
OH to URD Upgrades (Fd 415)	0	0	0	750,000	750,000	1,500,00
Transmission Line 20 Replacement	2,000,000	0	0	0	0	2,000,00
350000 - Community Beautification & Waste Management	2,624,000	1,409,000	1,461,000	202,000	605,000	6,301,00

FY24 - FY28 Five Year Capital Improvement Plan by Funding Source

1,950,000	1,180,000	1,220,000	50,000	500,000	4,900,000
1,100,000	660,000	680,000	0	450,000	2,890,000
450,000	470,000	490,000	0	0	1,410,000
400,000	50,000	50,000	50,000	50,000	600,000
94,000	229,000	241,000	152,000	105,000	821,000
94,000	97,000	100,000	103,000	105,000	499,000
0	132,000	141,000	49,000	0	322,000
580,000	0	0	0	0	580,000
580,000	0	0	0	0	580,000
435,850	184,000	184,000	0	0	803,850
435,850	184,000	184,000	0	0	803,850
435,850	0	0	0	0	435,850
0	184,000	184,000	0	0	368,000
14,685,836	14,443,515	14,706,109	14,973,635	15,245,866	74,054,96
14,685,836	14,443,515	14,706,109	14,973,635	15,245,866	74,054,96
14,185,836	14,443,515	14,706,109	14,973,635	15,245,866	73,554,96
500,000	0	0	0	0	500,00
85,451,987	88,503,149	81,666,146	96,920,600	83,538,876	436,080,75
4,250,000	4,150,000	4,200,000	4,225,000	4,500,000	21,325,00
4,250,000	4,150,000	4,200,000	4,225,000	4,500,000	21,325,00
46,100,000	49,247,999	43,630,796	58,575,000	44,415,926	241,969,72
12,500,000			8,500,000	10,015,926	51,015,92
400,000	400,000			400,000	2,000,00
0	0	0			6,900,00
13.250.000	16.910.999	12.650.000			65,260,99
					78,592,79
					20,000,00
					18,000,00
-					200,00
	-	-	-		8,550,00
					8,550,00
					17,400,00
					17,400,00
					6,300,00
					6,300,00
					9,975,00
					2,000,00
					1,000,00
	,				500,00
					3,975,00
		-			2,500,00
			,		28,116,05
					13,750,00
					400,00
		-			366,05
					550,00
					1,000,00
					750,00
					9,700,00
					1,600,00
					13,400,00
					6,000,00
					3,000,00
					4,400,00
					68,711,98
					5,150,00
					6,500,00
0					10,000,00
200,000	200,000	200,000	200,000	200,000	1,000,00
500,000	0	0	0	0	500,00
5,379,000	6,500,000	6,500,000	6,500,000	6,500,000	31,379,00
2,182,987	3,000,000	3,000,000	3,000,000	3,000,000	14,182,98
	1,100,000 450,000 450,000 94,000 94,000 94,000 580,000 580,000 435,850 435,850 435,856 14,685,836 14,685,836 14,185,836 500,000 85,451,987 4,250,000 46,100,000 12,500,000 13,250,000 19,750,000 1,600,000 1,600,000 1,600,000 1,100,000 1,100,000 1,100,000 1,995,000 1	1,100,000	1,100,000 660,000 680,000 450,000 450,000 450,000 50,000 50,000 50,000 50,000 94,000 229,000 241,000 94,000 97,000 100,000 0 132,000 141,000 580,000 0 0 0 0 0 580,000 0 0 0 0 0 184,000 435,850 184,000 184,000 184,000 184,685,836 14,443,515 14,706,109 144,685,836 14,443,515 14,706,109 500,000 0 0 0 0 85,451,987 88,503,149 81,666,146 4250,000 4,150,000 4,200,000 4,250,000 41,50,000 42,00,000 42,200,000 42,200,000 12,500,000 11,000,000 9,000,000 400,000 400,000 400,000 400,000 400,000 400,000 400,000 400,000 400,000 400,000 400,000 400,000 400,000 400,000 17,937,000 17,080,796 0 0 0 0 0 0 0 0 0 0 0 0 0 0 0 0 0 0 0	1,100,000	1,100,000

FY24 - FY28 Five Year Capital Improvement Plan by Funding Source

	FY24	FY25	FY26	FY27	FY28	All Periods
Traffic A/R Master	1,250,000	1,250,000	1,250,000	1,250,000	1,250,000	6,250,000
Traffic Operations Master	1,485,000	1,485,000	1,485,000	1,510,000	1,510,000	7,475,000
ATC Cabinet Upgrade	0	0	1,228,000	1,228,000	1,228,000	3,684,000
490905 - TRAFFIC ENGINEERING	520,000	572,000	572,000	630,000	630,000	2,924,000
Traffic Engineering Master	520,000	572,000	572,000	630,000	630,000	2,924,000
550000 - Facilities Management	6,500,000	19,410,000	17,000,000	6,950,000	2,500,000	52,360,000
550101 - Facilities Management	6,500,000	19,410,000	17,000,000	6,950,000	2,500,000	52,360,000
Facilities Improvement Master	1,500,000	1,500,000	1,500,000	1,500,000	1,500,000	7,500,000
HVAC Improvement Master	1,000,000	1,000,000	1,000,000	1,000,000	1,000,000	5,000,000
City Hall Phase Garage Waterproofing	1,000,000	2,000,000	2,000,000	0	0	5,000,000
Kleman Plaza Water Intrusion	2,000,000	12,500,000	12,500,000	0	0	27,000,000
City Hall Roof	0	0	0	4,000,000	0	4,000,000
Parking Level Renovation	0	0	0	450,000	0	450,000
Gemini Building HVAC Replacement	0	950,000	0	0	0	950,000
Treasurer-Clerk Renovation	0	630,000	0	0	0	630,000
Chiller Plant Improvements	0	780,000	0	0	0	780,000
Communications Renovation 2nd floor	1,000,000	0	0	0	0	1,000,000
ADA Enhancements	0	50,000	0	0	0	50,000

Note: During the Comprehensive Plan amendment process for the adoption of the Welaunee Arch Master Plan, staff indicated that the traffic model for the Northeast Gateway shows that the vehicle-to-capacity ratio is not exceeded in Killearn at any point through 2045. with this finding, the FY22 -FY26 Capital Improvements Schedule includes no capacity projects for Killearn roadways. While no capacity projects are included for Killearn roadways, the City may implement maintenance and resurfacing projects or operational improvements if needed.

Leon County Adopted 5- year Capital Improvements Program Excerpts

LEON COUNTY FISCAL YEAR 2024 - 2028 CAPITAL IMPROVEMENT PROGRAM

>>> Capital Projects by Managing Division

Project	Project #	*FY 2023 Adj Budget	FY 2024 Budget	FY 2025 Planned	FY 2026 Planned	FY 2027 Planned	FY 2028 Planned	FY24 - FY28 Total
ENGINEERING SERVICES								
Architectural & Engineering Services	086011	\$99,509	\$60,000	\$60,000	\$60,000	\$60,000	\$60,000	\$300,000
Arterial/Collector and Local Road Resurfacing	056001	\$9,505,639	\$5,959,337	\$6,041,893	\$6,234,914	\$6,433,714	\$6,639,246	\$31,309,104
Baum Road Drainage Improvements	054011	\$1,067,194	\$0	\$0	\$0	\$0	\$0	\$0
Blueprint 2020 Water Quality & Stormwater	067003	\$0	\$2,125,000	\$2,125,000	\$2,125,000	\$2,125,000	\$2,125,000	\$10,625,000
Community Safety & Mobility	056005	\$511,952	\$0 \$0	\$0 \$0	\$100,000	\$0 ©0	\$0 \$0	\$100,000
DOT Old Bainbridge Rd. @ CC NW FDEP Springs Restoration Project	053011 927128	\$809,711 \$594,215	\$0 \$0	\$0 \$0	\$0 \$0	\$0 \$0	\$0 \$0	\$0 \$0
Fords Arm - Lexington Pond Retrofit	063005	\$363,125	\$0 \$0	\$0 \$0	\$0 \$0	\$0 \$0	\$0 \$0	\$0 \$0
Intersection and Safety Improvements	057001	\$4,226,197	\$200,000	\$250,000	\$250,000	\$250,000	\$250,000	\$1,200,000
L.I.F.E. Miccosukee Sense of Place	091004	\$5,958,332	\$258,600	\$0	\$250,000	\$0	\$0	\$258,600
L.I.F.E. Neighborhood Enhancements & Transportation Safety	091006	\$0	\$275,000	\$275,000	\$275,000	\$275,000	\$275,000	\$1,375,000
L.I.F.E. Rural Road Safety Stabilization	091003	\$180,635	\$100,000	\$100,000	\$100,000	\$100,000	\$100,000	\$500,000
L.I.F.E. Stormwater and Flood Relief	091009	\$290,107	\$0	\$295,460	\$333,270	\$302,220	\$412,310	\$1,343,260
L.I.F.E. Street Lighting	091005	\$380,267	\$125,000	\$125,000	\$125,000	\$125,000	\$125,000	\$625,000
Lake Henrietta Renovation	061001	\$640,000	\$0	\$0	\$0	\$0	\$0	\$0
Magnolia Drive Multi-Use Trail	055010	\$1,840,738	\$0	\$0	\$0	\$0	\$0	\$0
Maylor Road Accessibility / Stormwater Improvements	065005	\$2,252,240	\$0	\$0	\$0	\$0	\$0	\$0
Miccosukee Road Bridge Replacement	057918	\$567,500	\$0	\$0	\$0	\$0	\$0	\$0
N. Florida Fairgrounds Road Milling and Resurfacing	051009	\$0	\$0	\$220,000	\$0	\$0	\$0	\$220,000
NE Lake Munson Septic to Sewer	062008	\$16,317,178	\$0	\$0	\$0	\$0	\$0	\$0
Public Works Design and Engineering Services	056011	\$200,255	\$100,000	\$100,000	\$100,000	\$100,000	\$100,000	\$500,000
Serenity Cemetery Expansion	091002	\$0	\$0	\$0	\$190,000	\$0	\$190,000	\$380,000
Sheriff Facilities Capital Maintenance	086031	\$8,999,409	\$0	\$4,730,000	\$3,985,000	\$3,060,630	\$2,805,000	\$14,580,630
Sidewalk Program	056013	\$8,783,422	\$2,699,890	\$2,731,763	\$2,764,348	\$2,797,693	\$2,832,005	\$13,825,699
Stormwater Infrastructure Preventative Maintenance	067006	\$2,499,014	\$231,256	\$800,000	\$800,000	\$800,000	\$800,000	\$3,431,256
Woodville Sewer Project Engineering Servi	062003	\$20,113,050 \$86,199,689	\$0 \$12,134,083	\$17,854,116	\$17,442,532	\$16,429,257	\$16,713,561	\$0 \$80,573,549
FACILITIES MANAGEMENT Building General Maintenance and Renovations	086079	\$2,981,270	\$0	\$1,670,000	\$546,386	\$1,800,000	\$1,500,000	\$5,516,386
Building Infrastructure and Improvements	086078	\$1,495,708	\$785,000	\$1,100,000	\$1,662,800	\$1,795,000	\$1,795,000	\$7,137,800
Building Mechanical Repairs and Improvements	086077	\$2,273,095	\$0	\$791,000	\$786,000	\$1,500,000	\$1,506,000	\$4,583,000
Building Roofing Repairs and Replacements	086076	\$2,320,449	\$0	\$425,000	\$100,000	\$175,000	\$175,000	\$875,000
Courthouse Renovations	086027	\$731,878	\$90,000	\$165,000	\$40,000	\$40,000	\$40,000	\$375,000
Courthouse Security	086016	\$61,160	\$35,000	\$35,000	\$35,000	\$35,000	\$35,000	\$175,000
Courtroom Minor Renovations	086007	\$84,603	\$75,000	\$75,000	\$75,000	\$75,000	\$75,000	\$375,000
Essential Libraries Initiative	086085	\$1,331,706	\$500,000	\$1,000,000	\$1,000,000	\$500,000	\$0	\$3,000,000
General Furnishings	086017	\$80,228	\$55,000	\$55,000	\$55,000	\$55,000	\$55,000	\$275,000
Lake Jackson Town Center	083002	\$402,878	\$158,570	\$91,813	\$0	\$30,000	\$0	\$280,383
Leon County Government Annex	086025	\$1,332,411	\$565,737	\$401,195	\$101,511	\$76,557	\$138,905	\$1,283,905
Medical Examiner Facility	086067	\$60,000	\$0	\$0	\$0	\$0	\$0	\$0
Public Safety Complex	096016	\$657,451	\$755,000	\$1,150,000	\$1,150,000	\$1,000,000	\$1,000,000	\$5,055,000
Solar Arrays on County Buildings Facilities Managem	086081	\$130,032 \$13,942,869	\$50,000 \$3,069,307	\$80,000 \$7,039,008	\$80,000 \$5,631,697	\$50,000 \$7,131,557	\$50,000 \$6,369,905	\$310,000 \$29,241,474
FLEET MANAGEMENT		ψ13,712,007	43,007,307	Ψ7,037,000	ψ3,031,077	Ψ7,131,337	40,507,705	Ψ27,211,171
Emergency Medical Services Vehicles & Equipment Replacement	026014	\$3,688,354	\$2,095,000	\$3,165,000	\$3,135,000	\$3,610,000	\$3,675,000	\$15,680,000
Fleet Management Shop Equipment	026014	\$109,280	\$18,700	\$45,000	\$37,000	\$0,010,000	\$5,075,000	\$100,700
General Vehicle & Equipment Replacement	026003	\$1,373,558	\$10,700	\$598,000	\$722,859	\$935,425	\$704,386	\$2,960,670
Hazardous Waste Vehicle and Equipment Replacement	036042	\$34,500	\$70,000	\$70,000	\$15,000	\$70,000	\$0	\$225,000
New Emergency Medical Services Vehicle & Equipment	026021	\$315,000	\$400,000	\$0	\$410,000	\$0	\$420,000	\$1,230,000
New Parks/Greenways Vehicles and Equipment	046007	\$179,180	\$0	\$0	\$0	\$0	\$0	\$0
New Public Works Vehicles & Equipment	026022	\$164,180	\$0	\$0	\$0	\$0	\$0	\$0
Public Works Vehicle & Equipment Replacement	026005	\$2,967,586	\$0	\$1,663,000	\$1,560,000	\$1,634,000	\$1,715,700	\$6,572,700
Rural Waste Vehicle and Equipment Replacement	036033	\$214,000	\$240,000	\$110,000	\$255,000	\$110,000	\$400,000	\$1,115,000
Solid Waste Facility Heavy Equipment & Vehicle Replacement	036003	\$42,500	\$5,000	\$294,000	\$520,000	\$421,000	\$98,000	\$1,338,000
Stormwater Vehicle & Equipment Replacement	026004	\$1,477,081	\$0	\$1,024,520	\$1,011,000	\$1,250,425	\$1,081,500	\$4,367,445
Transfer Station Heavy Equipment Replacement	036010	\$500,000	\$775,000	\$205,000	\$460,000	\$400,000	\$150,000	\$1,990,000
Fleet Managem	ent Subtotal	\$11,065,219	\$3,603,700	\$7,174,520	\$8,125,859	\$8,430,850	\$8,244,586	\$35,579,515

^{*}Funding for projects not completed in FY 2023 will be included in the FY 2023 to FY 2024 carry forwards to provide continued project funding.

Fiscal Year 2024 Summary

LEON COUNTY FISCAL YEAR 2024 - 2028 CAPITAL IMPROVEMENT PROGRAM

>>> Capital Projects by Managing Division

Project Project	Project #	*FY 2023 Adj Budget	FY 2024 Budget	FY 2025 Planned	FY 2026 Planned	FY 2027 Planned	FY 2028 Planned	FY24 - FY28 Total
MANAGEMENT INFORMATION SERVICES (MI	S)							
Building Inspection Technology	076055	\$80,000	\$81,600	\$83,232	\$99,878	\$101,876	\$103,913	\$470,499
County Compute Infrastructure	076008	\$920,037	\$705,000	\$667,780	\$669,813	\$451,908	\$124,065	\$2,618,566
Courtroom Technology	076023	\$131,320	\$233,781	\$220,575	\$205,575	\$205,575	\$110,000	\$975,506
E-Filing System for Court Documents	076063	\$456,934	\$0	\$125,000	\$125,000	\$125,000	\$125,000	\$500,000
Emergency Medical Services Technology	076058	\$108,356	\$25,000	\$25,000	\$25,000	\$25,000	\$25,000	\$125,000
Financial Hardware and Software	076001	\$64,000	\$284,570	\$95,157	\$95,762	\$96,385	\$50,000	\$621,874
Geographic Information Systems	076009	\$405,095	\$349,000	\$359,000	\$380,000	\$440,000	\$440,000	\$1,968,000
GIS Incremental Basemap Update	076060	\$298,500	\$298,500	\$298,500	\$298,500	\$298,500	\$298,500	\$1,492,500
Justice Information System (JIS) Upgrade	076065	\$100,000	\$250,000	\$1,000,000	\$1,000,000	\$1,000,000	\$1,000,000	\$4,250,000
Large Application Refreshes and Upgrades	076066	\$150,000	\$110,000	\$115,000	\$120,000	\$250,000	\$250,000	\$845,000
Library Services Technology	076011	\$372,910	\$325,030	\$255,030	\$255,030	\$245,030	\$245,030	\$1,325,150
Mobile Devices	076042	\$120,206	\$0	\$91,883	\$92,389	\$92,911	\$93,448	\$370,631
Permit & Enforcement Tracking System	076015	\$691,258	\$324,300	\$295,890	\$310,685	\$325,669	\$328,852	\$1,585,396
Public Defender Technology	076051	\$135,028	\$125,500	\$102,500	\$102,500	\$102,500	\$102,500	\$535,500
Public Safety Complex Technology	076069	\$0	\$450,000	\$600,000	\$600,000	\$600,000	\$600,000	\$2,850,000
Records Management	076061	\$205,000	\$160,000	\$187,550	\$191,677	\$195,927	\$200,304	\$935,458
Remote Server Center (RSC) Improvements	076067	\$165,750	\$0	\$0	\$0	\$0	\$0	\$0
State Attorney Technology	076047	\$154,638	\$166,200	\$168,795	\$171,468	\$174,221	\$177,056	\$857,740
Supervisor of Elections Technology	076005	\$58,168	\$50,000	\$50,000	\$50,000	\$50,000	\$50,000	\$250,000
Technology in Chambers	076022	\$122,400	\$50,000	\$50,000	\$50,000	\$50,000	\$50,000	\$250,000
User Computer Upgrades	076024	\$291,432	\$350,000	\$450,000	\$450,000	\$450,000	\$450,000	\$2,150,000
1 10	MIS Subtotal	\$5,031,032	\$4,338,481	\$5,240,892	\$5,293,277	\$5,280,502	\$4,823,668	\$24,976,820
	Aiscellaneous Subtotal	\$37,500	\$0	\$48,000	\$48,000	\$105,000	\$38,000	\$239,000
PARKS & RECREATION Apalachee Regional Park	045001	\$715,481	\$0	\$0	\$500,000	\$500,000	\$500,000	\$1,500,000
Dog Parks - Unincorporated Area	046013	\$/15,461 \$0	\$0 \$0	\$75,000	\$300,000 \$0	\$300,000 \$0	\$300,000	\$1,300,000
Fred George Park	043007	\$858,171	\$0 \$0	\$73,000 \$0	\$0 \$0	\$0 \$0	\$0 \$0	\$73,000
ĕ		\$731,732	\$0 \$0					\$1,840,000
Greenways Capital Maintenance L.I.F.E. Boat Landing Enhancements & Upgrades	046009	\$306,781		\$600,000 \$185,000	\$340,000 \$185,000	\$450,000	\$450,000	\$1,840,000
L.I.F.E. Boat Landing Ennancements & Opgrades L.I.F.E. Recreational Amenities	091007 091010	\$89,680	\$185,000 \$341,750	\$342,985	\$185,000	\$185,000 \$415,530	\$185,000 \$346,840	\$1,791,350
Parks Capital Maintenance	046001	\$1,969,557	\$341,730 \$0	\$1,085,000	\$980,000	\$850,000	\$850,000	\$3,765,000
Playground Equipment Replacement	046001	\$783,631	\$0 \$0	\$1,065,000 \$0	\$980,000	\$630,000 \$0	\$050,000 \$0	\$3,763,000 \$0
St. Marks Headwaters Greenway	047001	\$5,101,115	\$0 \$0	\$0 \$0	\$0 \$0	\$0 \$0	\$0 \$0	\$0 \$0
	& Recreation Subtotal	\$10,556,148	\$526,750	\$2,287,985	\$2,349,245	\$2,400,530	\$2,331,840	\$9,896,350
OPERATIONS								
Arterial & Collector Roads Pavement Markings	026015	\$179,538	\$135,200	\$135,200	\$135,200	\$135,200	\$135,200	\$676,000
Open Graded Hot Mix Maintenance and Resurfacing	026006	\$271,961	\$159,968	\$215,605	\$215,605	\$215,605	\$215,605	\$1,022,388
Stormwater Pond Repairs	066026	\$643,735	\$100,000	\$400,000	\$100,000	\$100,000	\$100,000	\$800,000
·	Operations Subtotal	\$1,095,234	\$395,168	\$750,805	\$450,805	\$450,805	\$450,805	\$2,498,388
SOLID WASTE								
Household Hazardous Waste Improvements	036019	\$68,266	\$0	\$0	\$150,000	\$80,000	\$0	\$230,000
Landfill Closure	036043	\$7,879,726	\$0	\$0	\$0	\$0	\$0	\$0
Transfer Station Improvements	036023	\$643,769	\$550,000	\$50,000	\$50,000	\$50,000	\$50,000	\$750,000
	Solid Waste Subtotal	\$8,591,761	\$550,000	\$50,000	\$200,000	\$130,000	\$50,000	\$980,000
Total Capital Improvement Progra	am	\$136,519,452	\$24,617,489	\$40,445,326	\$39,541,415	\$40,358,501	\$39,022,365	\$183,985,096

^{*}Funding for projects not completed in FY 2023 will be included in the FY 2023 to FY 2024 carry forwards to provide continued project funding.

Fiscal Year 2024 Summary

City of Tallahassee and Leon County Basin Management Action Plan Projects

The City of Tallahassee (City) and Leon County (County) are stakeholders in the Upper Wakulla River and Wakulla Spring Basin Management Action Plan (BMAP) where the reduction of Nitrogen to groundwater is necessary to achieve the total maximum daily load (TMDL). The City and County maintain a list of projects attributable to nitrogen reduction to groundwater that are consistent with BMAP goals and objectives. On an annual basis, the City and County provide an updated list of such projects to the Florida Department of Environmental Protection (Department), which are subsequently reviewed, approved and published by the Department within the Statewide Annual Report (STAR) as required by 403.0675, F.S. BMAP projects listed within the STAR, where the lead entity is either the City or County, are hereby incorporated by reference with the intent to satisfy requirements of Section 163.3177(3)(a)4.b, F.S.

Blueprint Intergovernmental Agency FY 2024-2028 Capital Improvements Program

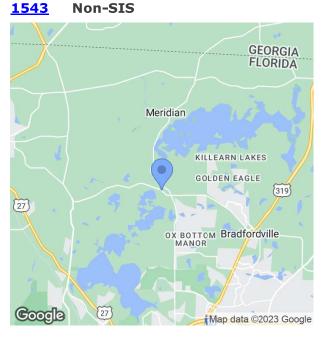
	Proposed FY 2023 Blueprir Capital Improvemen					FY2024	FY2025	FY2026	FY2027	FY2028	Total - FY2024-2028
1 Sources of Funds 2 Estimated Net Sales Tay Revenues						26,436,916	Blue; 18,338,758	orint 2020 Program Fundi 17,540,823	ng 13,668,118	14,862,661	90,847,276
 Estimated Net Sales Tax Revenues City, County, State, Federal, and Other Funding (1) 						26,436,916 12,230,755	10,338,758	17,540,823	13,008,118	14,862,661	90,847,276 12,230,755
4 Bond Proceeds						51,000,000	-	65,000,000	-		116,000,000
5 State Infrastructure Bank Loan						85,000,000	40 220 750		-	44.052.554	85,000,000
6 Total Sources of Funds for Capital Infrastructure Projects						174,667,671	18,338,758	82,540,823	13,668,118	14,862,661	304,078,031
7 Uses of Funds	А	В	С	D	A - B		Bluepr	int 2020 Program Funding	g (3)		
			Encumbered and	Duniant Dalance	Fatiment of Allegations						Takal Bustantad Takal
	Estimated Cost to	Amounts Allocated in	Expended as of	Project Balance as of	Estimated Allocations Required to Complete	FY2024 Projected	FY2025 Projected	FY2026 Projected	FY2027 Projected	FY2028 Projected	Total Projected Total FY2024-2028
8 Projects	Complete Project (2)	Prior Years	March 31, 2023	March 31, 2023	Project	Allocations	Allocations	Allocations	Allocations	Allocations	Allocations
9 Blueprint 2000 Program											
10 Water Quality Project: City11 Water Quality Project: County	25,000,000 25,000,000	25,000,000 25,000,000	25,000,000 24,151,310	- 848,690			-			-	-
12 Blueprint 2000 LIDAR	349,817	349,817	349,817	-			-				-
13 Northwest Florida Water Management District Partnership	697,420	697,420	697,420	-	-	-	-	-	-	-	-
14 Blueprint 2000 Building Rennovations 15 Headwaters of the St. Marks	48,180 8,920,221	48,180 8,920,221	48,180 8,920,221		-	-	-	•	•		-
15 Headwaters of the St. Marks 16 Ford's Arm Watershed	272,429	272,429	272,429	-	-	-		-	-		-
17 Fred George Basin	2,770,000	2,770,000	2,770,000	-	-	-	-	-	-	-	-
18 Sensitive Lands Project Management	394,699	394,699	394,699	-	-	-	-	-	-	-	-
19 Lafayette Heritage Bridge	500,000	500,000	500,000	1 201 052	-	-	-	-	-	-	-
20 Lake Lafayette Floodplain 21 Blueprint 2000 Land Bank	2,800,000 1,320,263	2,800,000 1,320,263	1,498,948 1,320,263	1,301,052							-
22 Booth Property Purchase	584,754	584,754	584,754	-	-	-	-	-	-	-	-
23 Mahan Drive	4,825,731	4,825,731	4,825,731	-	-	-	-	-	-	-	-
24 Capital Circle Northwest (N-1) 25 Capital Circle Northwest (Southwest (N-2)	69,230,163	69,230,163	69,230,163	2.422	-	-	-	-	-	-	-
25 Capital Circle Northwest/Southwest (N-2) 26 Capital Circle East (E-1)	127,003,286 38,628,775	127,003,286 38,628,775	127,001,164 38,628,775	2,122	-	-	-	-	-	-	-
27 Capital Circle East (E-1) 27 Capital Circle Southeast and Subprojects (E-2)	37,040,455	37,040,455	37,040,455	-	-	-		-			-
28 Capital Circle Southeast Woodville/Crawfordville (E-3)	11,587,229	11,587,229	11,587,229	-	-	-	-	-	-	-	-
29 Capital Circle Southwest (W-1)	4,554,895	4,554,895	4,301,664	253,231	-	-	-	-	-	-	-
30 Capital Circle Southwest (W-1) ROW Acquisition 31 Capital Circle Southwest (W-1) Stormwater	589,892 2,800,000	8,539,400 2,800,000	162,234 2,043,962	427,658 756,038	-	-	-	-	-	-	-
32 Capital Cascades Trail Segment 1 (Franklin Boulevard)	19,035,973	19,035,973	19,035,973	730,038	-	-		-	-		-
33 Capital Cascades Trail Segment 2 (Cascades Park & Subprojects)	50,933,290	50,933,290	50,430,154	503,136	-	-	-	-	-	-	-
34 Capital Cascades Crossing (Connector Bridge & Subprojects)	8,506,584	8,506,584	8,506,584	-	-	-	-	-	-	-	-
35 Capital Cascades Trail Segment 3 (FAMU Way & Subprojects)	68,011,617	68,011,617	66,001,070	2,010,548	9,756,279	- 9,756,279	-	-	-		- 9,756,279
36 Capital Cascades Trail Segment 4 37 LPA Group Engineering Services	20,000,000 8,527,288	10,243,721 8,527,288	995,729 8,527,288	9,247,992	9,730,279	9,750,279	-	-			9,756,279
38 Magnolia Drive Trail and Subprojects	23,556,734	23,556,734	7,102,068	16,454,666		-	-	-			-
39 Advance Funding for Blueprint 2020 Projects											
40 Advance: Airport Gateway	5,531,253	5,531,253	4,626,989	904,264	-	-	-	-	-	-	-
41 Advance: Orange Avenue Corridor Study 42 Advance: Orange Avenue/Meridian Placemaking	350,000 1,000,000	350,000 1,000,000	350,000 469,130	530,870	-	-	-	-	-	-	-
43 Advance: Market District Placemaking	1,000,000	1,000,000	999,896	104	-	-	-	-	-	-	-
44 Advance: Northeast Gateway: Welaunee Boulevard	5,182,242	5,182,242	5,182,242	-	-	-	-	-	-	-	-
45 Advance: Northeast Corridor Connector: Bannerman Road	807,573	807,573	807,573	-	-	-	-	-	-	-	-
46 Advance: Comprehensive Wastewater Treatment Plan 47 Advance: 2020 Sales Tax Extension: Bike Route and Greenways	500,000 900,000	500,000 900,000	900,000	500,000	-	-	-	-	-	-	_
48 Blueprint 2020 Program	300,000	300,000	300,000								
49 Annual Allocations											
50 Blueprint: Greenways Master Plan	15,800,000	3,322,481	769,023	2,553,458	12,477,519	790,000	790,000	790,000	790,000	790,000	3,950,000
51 Blueprint: Bike Route System 52 City of Tallahassee: StarMetro Enhancements	15,000,000 12,250,000	2,812,500 2,296,875	537,666 1,684,375	2,274,834 612,500	12,187,500 9,953,125	750,000 612,500	750,000 612,500	750,000 612,500	750,000 612,500	750,000 612,500	3,750,000 3,062,500
53 City of Tallahassee: Water Quality and Stormwater Improvements	42,500,000	7,968,750	5,843,750	2,125,000	34,531,250	2,125,000	2,125,000	2,125,000	2,125,000	2,125,000	10,625,000
54 City of Tallahassee: Sidewalks Improvements	25,000,000	4,687,500	3,437,500	1,250,000	20,312,500	1,250,000	1,250,000	1,250,000	1,250,000	1,250,000	6,250,000
55 City of Tallahassee: Operating Costs of Blueprint Funded Parks	10,000,000	1,875,000	1,375,000	500,000	8,125,000	500,000	500,000	500,000	500,000	500,000	2,500,000
56 Leon County: Water Quality and Stormwater Improvements 57 Leon County: Sidewalks Improvements	42,500,000 25,000,000	7,968,750 4,687,500	5,843,750 3,437,500	2,125,000 1,250,000	34,531,250 20,312,500	2,125,000 1,250,000	2,125,000 1,250,000	2,125,000 1,250,000	2,125,000 1,250,000	2,125,000 1,250,000	10,625,000 6,250,000
58 Leon County: Operating Costs of Blueprint Funded Parks	10,000,000	1,875,000	1,375,000	500,000	8,125,000	500,000	500,000	500,000	500,000	500,000	2,500,000
59 Regional Mobility and Gateway Projects											
60 Southside Gateway: Woodville Highway	39,188,521	-	-	-	39,188,521	-	-	-	-	-	-
61 Capital Circle Southwest Orange to Crawfordville 62 Orange Avenue: Adams to Springhill	500,000 43,674,749	-	-	-	500,000 43,674,749	500,000	-	-	-	-	500,000
63 Westside Student Gateway: Pensacola Street	39,500,972				39,500,972						-
64 Airport Gateway	76,468,747	24,435,484	-	24,435,484	50,706,376	17,329,328	3,538,357	29,838,691	-	-	50,706,376
Northwest Connector: Tharpe Street	49,500,000	1,500,000	877	1,499,123	48,000,000	2,000,000	-	7,000,000	-	1,000,000	10,000,000
66 Northeast Corridor Connector: Bannerman Road 67 Northeast Gateway: Welaunee Boulevard	98,092,427 129,008,938	33,900,564 55,008,938	8,795,265 17,802,215	25,105,299 37,206,723	64,191,863 66,050,492	64,191,863 66,050,492	-	-	-	-	64,191,863 66,050,492
68 North Monroe Gateway	4,450,000	250,000	17,802,215	250,000	4,200,000		-	4,200,000	-		4,200,000
69 CCQ Projects					.,,			,,3			,===,===
70 Orange Avenue/Meridian Placemaking	7,709,611	7,709,611	999,635	6,709,976	-	-	-	-	-	-	-
71 Market District Placemaking 72 Lake Lafayette and St. Marks Regional Park	15,758,547 15,800,000	8,566,112 3,400,000	674,122	7,891,990 3,400,000	3,792,435 15,800,000	3,792,435	-	-	·		3,792,435
72 Lake Larayette and St. Marks Regional Park 73 Monroe-Adams Corridor Placemaking	8,532,961	6,571,652	411,940	6,159,712	1,961,309	-	1,961,309	-	-	-	1,961,309
74 Midtown Placemaking	29,028,534	5,000,000	33,043	4,966,957	24,028,534	-	2,000,000	-	-	-	2,000,000
75 Fairgrounds Beautification and Improvement	30,000,000	2,300,000	302,177	1,997,823	27,700,000	700,000	-	27,000,000	-	-	27,700,000
76 Northeast Park 77 College Avenue Placemaking	12,000,000	10,000,000	1,066,576	8,933,424	0 226 254	-	-	-	-	-	-
77 College Avenue Placemaking Reformed A&M Entry Points	9,236,351 1,979,218	-			9,236,351 1,979,218		-	-		-	-
79 Alternative Sewer Solutions	2,534,801	-	-	-	2,534,801	-	500,000	-	-	-	500,000
80 Tallahassee-Leon County Animal Service Center	3,800,000	3,800,000	271,372	3,528,628	-	-	-	-	-	-	-
81 DeSoto Winter Encampment 82 Total Uses of Funds, Capital Infrastructure Projects	500,000	500,000	500,000	470.046.303	C12.257.511	474.222.007	17,000,400	77.044.404	0.002.500	- 40.000.500	200.074.274
OV TURAL USES OF EUROS. CADITAL INTRASTRUCTURE PROJECTS	1,394,075,140	777,390,709	590,424,899	179,016,302	613,357,544	174,222,897	17,902,166	77,941,191	9,902,500	10,902,500	290,871,254
	2 000 000	1 600 000	_	1 600 000	400 000	444 774	436 592	4 599 632	3 765 618	3 960 161	13.206.777
83 Reserve Fund, Blueprint Infrastructure 84 Total Uses of Funds, Capital Projects and Addition to Reserve Fund	2,000,000 1,396,075,140	1,600,000 778,990,709	590,424,899	1,600,000 180,616,302	400,000 613,757,544	444,774 174,667,671	436,592 18,338,758	4,599,632 82,540,823	3,765,618 13,668,118	3,960,161 14,862,661	13,206,777 304,078,031

CRTPA 5-year Transportation Improvement Program, Major Capacity

SECTION D - MAJOR CAPACITY (STATE/FEDERALLY FUNDED)

Page 90 of 346

ORCHARD POND TOLL FACILITY INSURANCE



Prior Year Cost: 12,085 Future Year Cost: 0

Total Project Cost: 22,085

LRTP: 2045 RMP Page 5-8 - Table 5-4

Project Description: TOLL PLAZA

Lead Agency: MANAGED BY FDOT From:
County: LEON To:

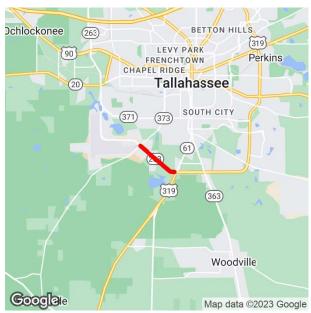
Length: 0

Phase Group: OPERATIONS

Phase	Fund Code	2024	2025	2026	2027	2028	Total
OPS	D	2,000	2,000	2,000	2,000	2,000	10,000
		2,000	2,000	2,000	2,000	2,000	10,000

Page 91 of 346 D-2

CAPITAL CIRCLE SW (SR 263/US 319) FROM CRAWFORDVILLE RD (SR 61) TO SPRINGHILL RD (CR 2203) 2197492 Non-SIS



Project Description: ADD LANES & RECONSTRUCT

Lead Agency: MANAGED BY FDOTFrom: CRAWFORDVILLE RD (SR 61)County: LEONTo: SPRINGHILL RD (CR 2203)

Length: 2.341

Phase Group: PRELIMINARY ENGINEERING, RIGHT OF WAY, RAILROAD & UTILITIES

Phase	Fund Code	2024	2025	2026	2027	2028	Total
ROW	DDR	1,249,418	2,674,611	0	0	0	3,924,029
ROW	DIH	100,000	100,000	0	0	0	200,000
ROW	SU	1,900,000	0	0	0	0	1,900,000
		3,249,418	2,774,611				6,024,029

CRTPA ROADWAYS/CAPACITY PROJECT PRIORITY LIST (ADOPTED MAY 17, 2022)

ROADWAY PRIOITY NO. 4

Prior Year Cost: 27,138,140

Future Year Cost: 0

Total Project Cost: 33,162,169

LRTP: 2045 RMP Cost Feasible Table - Page 5-4

Page 92 of 346 D-3

SR 263 CAPITAL CIRCLE FROM CR 2203 SPRINGHILL RD TO SR 371 ORANGE AVE 4157829 SIS



Project Description: ADD LANES & RECONSTRUCT

Lead Agency: MANAGED BY FDOT **From:** CR 2203 SPRINGHILL RD

County: LEON To: SR 371 ORANGE AVE

Length: 4.47

Phase Group: PRELIMINARY ENGINEERING, RAILROAD & UTILITIES, CONSTRUCTION,

ENVIRONMENTAL

Phase	Fund Code	2024	2025	2026	2027	2028	Total
CST	LF	5,193,456	0	0	0	0	5,193,456
		5,193,456					5,193,456

CRTPA ROADWAYS/CAPACITY PROJECT PRIORITY LIST (ADOPTED JUNE 19 2017

ROADWAY PRIOITY NO. 2

Prior Year Cost: 81,034,894

Future Year Cost: 0

Total Project Cost: 86,228,350

LRTP: 2045 RMP Cost Feasible Roadway Plan Table - Page 5-4

Page 93 of 346

NORTHEAST GATEWAY - WELAUNEE BLVD PH I 4449991 Non-SIS



Prior Year Cost: 6,000,000

Future Year Cost: 0

Total Project Cost: 55,500,000

LRTP: 2045 RMP Cost Feasible Roadway

Plan - Page 5-4

Project Description: NEW ROAD CONSTRUCTION

Lead Agency: MANAGED BY BLUEPRINT 2000 From: INTERGOVERNMENTAL AGENCY To:

County: LEON Length: 5

Phase Group: PRELIMINARY ENGINEERING, CONSTRUCTION, LOCAL ADVANCE REIMBURSE

Phase	Fund Code	2024	2025	2026	2027	2028	Total
CST	LF	0	47,000,000	0	0	0	47,000,000
CST	TRIP	0	1,260,290	0	0	0	1,260,290
CST	TRWR	0	1,239,710	0	0	0	1,239,710
			49,500,000				49,500,000

CRTPA ROADWAYS/CAPACITY PROJECT PRIORITY LIST (ADOPTED MAY 17, 2022)

ROADWAY PRIOITY NO. 14

Page 94 of 346 D-5

SR 61 & 369 (US 319) FROM WAKULLA ARRAN ROAD TO EAST IVAN ROAD 4508962 Non-SIS



Prior Year Cost: 0 Future Year Cost: 0

Total Project Cost: 1,430,000

LRTP: 2045 RMP Cost Feasible Roadway

Plan - Page 5-4

Project Description: ADD LANES & RECONSTRUCT

Lead Agency: MANAGED BY FDOT From: WAKULLA ARRAN ROAD

County: WAKULLA To: EAST IVAN ROAD

Length: 1.889

Phase Group: PRELIMINARY ENGINEERING

Phase	Fund Code	2024	2025	2026	2027	2028	Total
PE	DIH	130,000	0	0	0	0	130,000
PE	SU	1,300,000	0	0	0	0	1,300,000
		1,430,000					1,430,000

CRTPA ROADWAYS/CAPACITY PROJECT PRIORITY LIST (ADOPTED MAY 17, 2022)

ROADWAY PRIOITY NO. 3

Page 95 of 346

CRTPA Regional Mobility Plan (RMP) Priority Project List

Fiscal Year 2025 - Fiscal Year 2029 Roadway and Capacity

PRIORITY NO.	PROJECT	1	PHASE &	FUNDING	PROGR	AMMED		LENGTH	IMPROV.	NEXT PHASE	COST ESTIMATE	FUTURE PHASE	COST ESTIMATE
		PHASE	FY 24	FY 25	FY 26	FY 27	FY 28						
1	Woodville Highway (SR 363)								Add 2				
	Capital Circle SE to Gaile Ave	-	-	-	-	-	-	1.49	lanes/multi-	ROW	\$5.99 M	CST/CEI	\$31.01 M
	Gaile Ave to Paul Russell Rd	-	-	-	-	-	-	1.48	modal	ROW	\$6.48 M	CST/CEI	\$15.36 M
	FPN: 424009-4,-5		-	o date \$2.29	M expend	led on ROW				Cos	t to complete the p	roject - \$58,75	0,000
2	Capital Circle SW (SR 263)								Add 4				
	Crawfordville Rd to Springhill Rd	ROW	\$3.25 M	\$2.77 M	-	-	-	2.34	lanes/multi- modal	ROW	\$8.63 M	CST/CEI	\$57.2 M
	FPN: 219722-5	To date \$20.73 M expended or programmend on ROW.							modai	C	Cost to complete the	project - \$65.8	8 M
3	Crawfordville Road (US 319)							Add 2					
	Wakulla Arran Rd to East Ivan Rd						2.2	lanes/multi- modal	ROW	\$38.23 M	CST/CEI	\$40.08 M	
	FPN: 450896-2	To date \$2.29 M expended on ROW.						C	Cost to complete the	project - \$78.3	3 M		
4	Orange Avenue (SR 371)								Add 2				
	Cypress Lake St to Monroe St	-	-	-	-	-	-	1.7	lanes/multi-	ROW	\$34.93 M	CST/CEI	\$53.78 M
	S Lake Bradford Rd to Cypress Lake	-	-	-	-	-	-	1.2	modal	ROW	\$16.6 M	CST/CEI	\$20.9 M
	CCSW to S Lake Bradford Rd	-	-	-	-	-	-	1.6	Multi-modal	ROW	\$12.97 M	CST/CEI	\$21.7 M
	FPN: 437902-4, -3				•			•		Co	ost to complete the	project - \$160.	8 M
5	Crawfordville Road (US 319)								Add 2				
	LL Wallace Rd to S of SR61 Int.	-	-	-	-	-	-	1.61	lanes/multi-	ROW	\$1.61 M	CST/CEI	\$22.41 M
	Wakulla Co Line to LL Wallace Rd	-	-	-	-	-	-	1.69	modal	ROW	\$5 M	CST/CEI	\$40.01 M
	FPN: 219881-4, -1		1	o date \$4.4 i	M expende	d on design		•			Cost to complete th	ne project - \$69	M
6	Mahan Drive/Capital Circle NE Intersection	li li							Intersection				
		-	-	-	-	-	-	0.2	rebuild	PD&E	\$1.8 M	PE	-
		512							Project cost es	stimates developed	once PD&E at	60% completion.	
	¹ Phases:		Feasibility S	Study (FS)		Project De	evelopme	ent & Environ	mental (PD&E)	ral (PD&E) Right-of-Way Acquisition (ROW)			
		Design (PE)			Construct	ion (CST)			Construction	Engineering & In:	spection (CEI)		

Fiscal Year 2025 - Fiscal Year 2029 Roadway and Capacity

PRIORITY NO.	PROJECT	1	PHASE &	FUNDING	PROGR	AMMED		LENGTH	IMPROV.	NEXT PHASE	COST ESTIMATE	FUTURE PHASE	COST ESTIMATE
		PHASE	ASE FY 24 FY 25 FY 26 FY 27 FY 28										
7	Pensacola St (SR 366)								Add 2				
	Capital Circle SW to Appleyard Dr	-	0.97				lanes/multi- modal	PE	-	-	-		
	FPN: 219820-2		То	date \$1.6 M	expended	on the PD&	E.			Project cost es	timates developed	once PD&E at	60% completion.
8	Lake Bradford Road/Springhill Road ^{BPIA}		ROW	ROW		CST	-		Corridor				
	Capital Circle SW to Orange Ave		\$17.3 M	\$2.7 M	-	\$23.2 M	-	1.7	Improvement	-	-	-	-
	Orange Ave to Gaines St						PE	\$4.75 M	CST	\$25 M			
9	Crawfordville Road (US 319)	ordville Road (US 319)					Add 2						
	Lost Creek Bridge to Wakulla Arran Road 2.4					2.4	lanes/multi-	PE	\$2.2 M	ROW/CST	\$85.5 M		
	FPN: 451896-1						modal	(Cost to complete th	e project - \$87.	7M		
10	Crawfordville Road (US 319)								Add 2				
	N of Alaska Way to Lost Creek Bridge	-	-	-	-	-	-	3.4	lanes/multi- modal	PE	\$2.2 M	ROW/CST	\$101 M
										Cost to complete the project - \$103.2 M			
11	Tharpe Street ^{BPIA}		PD&E	-	PE	ROW	-		Multi-modal				
	Capital Circle SW to Ocala Rd		\$2 M	-	\$ 7M	\$ 1M	-	2.7	. Watti illoudi	CST	\$22 M	-	-
12	Thomasville Road								Safety/multi-				
	Betton Rd to Seventh Ave	-	-	-	-	-	-	0.8	modal	PE		CST	
13	Bannerman Road ^{BPIA}								Add 2				
	Preservation Rd to Quail Commons Dr	CST	\$64.2 M	-	-	-	-	3.4	lanes/multi-				
		CST antici	pated to begin	n Q3 2024 (p	er BPIA - N	1ay 2023)			modal				
14	Northeast Gateway/Welaunee Blvd Ext. BPIA								New				
	Fleischmann Rd to Roberts Rd							2.7	road/multi-				
		CST anticipated to begin Summer 2023 (per BPIA - May 2023)							modal				
15	I-10 Interchange								New				
	at Welaunee Boulevard 0.5							0.5	Interchange	IJR			
	¹ Phases:	Design (F			Construc	tion (CST)		ronmental (P	PD&E)		Acquisition (ROV Engineering & Ins	•	
	BPIABlueprint Intergovernmental Agency funded project												

Fiscal Year 2025 - Fiscal Year 2029 Bicycle and Pedestrian

PRIORITY NO.	PROJECT NAME AND LIMITS	¹ PHASE & FUNDING PROGRAMMED						LENGTH IN MILES	COUNTY	NEXT PROJECT PHASE	COST ESTIMATE OF PHASE	NOTES/IMPROVEMENT
		PHASE FY 24 FY 25 FY 26 FY 27 FY										
1	Thomasville Rd Multi-Use Path	-	-	-	-	-	-	2.4	Leon	CST	\$9.5 M	Feasibility Study approved January 31, 2022.
	Betton Rd to Metropolitan	Blvd						[Design is at	60% complet	ion by the Flo	rida Department of Transportation.
2	² CRA Downtown Sidewalk Improvements	-	-	-	-	-	1	0.2	Leon	CST	\$4.6 M	Work to include landscaping, drainage, ² ADA, signage & pedestrian improvements.
	Jefferson St to Call St		•	•	•				Design	is underway	by the City of	Tallahassee Underground Utilities Department.
	Old St. Augustine Rd Sidewalk	-	-	-	-	-	-	1.4	Leon	CST	1 56/1 /00	Sidewalk to connect to existing pedestrian facilities on Lafyette Street.
	Lafayette St to Paul Russel	l Rd			•					Desi	gn is underwo	ay by the Leon County Engineering Department.
	Oak Ridge Rd Multi-Use Path	-	-	-	-	-	-	5.2	Leon	FS	I S	Multi-use path to connect to two major arterial roads.
	Crawfordville Rd to Woodv	ille Hwy									•	
5	Goose Pond Trail	-	-	-	-	-	-	1.2	Leon	FS	1 5	Connect existing Goose Pond Trail on Mahan Dr to Weems Rd multimodal path.
	Mahan Dr to Weems Rd											
	¹ PROJECT PHASES (FS) Feasibility Study (ROW) Right-of-Way ADA -Americans with Disabilities Act (PD&E) Project Development & Environmental (CST) Construction CRA - Community Redevelopment Agency (PE) Design (CEI) Construction Engineering and Inspection											
Previous Pri	ority No. 2 - N Monroe St Sid	ewalk on th	e west sic	le of the S	treet.	ROW Acq	uisition @	\$325,100 is	funded in F	FY 2024 & CST	⁻ @ \$4,570,27	'0 is funded in FY 25.

Fiscal Year 2025 - Fiscal Year 2029 ²RMP Regional Trails

PRIORITY NO.	PROJECT NAME AND LIMITS		¹ PHASE	& FUNDIN	G PROGRA	MMED		LENGTH IN MILES	COUNTY	NEXT PROJECT PHASE	COST ESTIMATE OF PHASE	
		PHASE	FY 24	FY 25	FY 26	FY 27	FY 28					
1	US 90 Multiuse Trail	PD&E	\$1.52 M	-	-	-	-					The <u>US 90 Multi-Use Trail FS was</u> approved May 17, 2022. Design cost
	Pedrick Road to Leon County	Line at Lake	Miccosukee	•	² W	'PN 451044-	2	9.7	Leon	PE	\$	estimates developed once PD&E is at
	Leon County Line at Lake Mic	cosukee to t	he Monticel	lo Trail	(U	NFUNDED)		10.5	Jefferson	PD&E		60%.
2	Bloxham Cutoff Road (SR 267) Multiuse Trail	PE	\$630,000	-	-	-	-	4.78	Wakulla	CST	\$	SR 267 Multi-Use Trail FS to be finalized in Fall 2022. Construction
	Wakulla Springs State Park to	the St Mar	ks Trail		WP	N 410172-2						cost estimates at 60% design.
3	Tallahassee to Havana Trail	-	-	-	-	-	-	6.5	Leon & Gadsden	PE	\$	The <u>Tallahassee to Havana Trail FS</u>
	Orchard Pond Rd to Havana	Main St (US2	7)									was approved November 21, 2022.
4	Welaunee Greenway	CST	\$2 M	-	-	-	-	-	Leon			Per ² BPIA the <u>project</u> tentatively
	Miccosukee Greenway to Cer	nterville Roa	d									funded in FY 2024 for construction.
	Bannerman Rd Multi-use Trail	CST	\$2.9 M	-	-	-	-	-	Leon			Per ² BPIA the <u>project</u> tentatively
	Quail Commons Drive to Mer	idian Rd										funded in FY 2024 for construction.
	Orchard Pond Multi-use Trail	CST	\$1.85 M	-	-	-	-	1.5	Leon			Per ² BPIA the <u>project</u> tentatively
	Meridian to Phipps Toll Road	Trailhead										funded in FY 2024 for construction.
5	Apalachee Pkwy (US 27) Connector Trail	-	-	-	-	-	-	0.6	Leon	PE	\$	
	Sutor Road to Conner Blvd											
CAPITAL REGION	(FS) (PD&E) (PE)	Feasibility Project De Design		CT PHASES & Environn	nental	(ROW) (CST) (CEI)	Construc	t-of-Way struction struction Engineering and Inspection FDOT - Florida Department of Tran FGTS - Florida Greenways and Tra BPIA - Blueprint Intergovernemnt WPN - FDOT Work Program Numb			² ACRONYM Iorida Department of Transportation Iorida Greenways and Trails System Iueprint Intergovernemntal Agency DOT Work Program Number RTPA's 2045 Regional Mobility Plan	

Fiscal Year 2025 - Fiscal Year 2029 ²RMP Regional Trail

PRIORITY NO.	PROJECT NAME AND LIMITS		PHASE & FUNDING PROGRAMMED					LENGTH IN MILES	COUNTY		COST ESTIMATE OF PHASE	NOTES
		PHASE	FY 24	FY 25	FY 26	FY 27	FY 28					
	Monticello Trail Extension FL GA Parkway (US 19)	-	-	-	-	-	-	2.7	Jefferson	PE	1.37 M	
	David Rd (CR 57A) to Martin	Rd										
	Forest Trail North Springhill Rd	-	-	-	1	1	-	5.2	Leon	FS	\$	
	Trout Pond to Lake Henrietto	7										
	Nature Coast Multiuse Trail			-	-	-	-	14	Wakulla Jefferson	PD&E	\$	
	Lighthouse Rd to Taylor Co L	ine										

¹ PROJECT PHASES

(FS) Feasibility Study

(PD&E) Project Development & Environmental

(PE) Design

(ROW) Right-of-Way

(CST) Construction

(CEI) Construction Engineering and Inspection

ACRONYM

²FDOT - Florida Department of Transportation

FGTS - Florida Greenways and Trails System

BPIA -Intergovernmental Agency

WPN - FDOT Work Program Number

RMP - CRTPA's 2045 Regional Mobility Plan



Fiscal Year 2025 - Fiscal Year 2029 Transportation Systems Management and Safety

PRIORITY NO.	PROJECT NAME AND LIMITS	¹ F	¹ PHASE & FUNDING PROGRAMMED				LENGTH IN MILES	COUNTY	NEXT PROJECT ¹ PHASE	COST ESTIMATE OF PHASE	NOTES	
		PHASE	FY 24	FY 25	FY 26	FY 27	FY 28					
	Lake Bradford Dr and Stadium Dr Intersection	-	-	1	1	1	1	0.4	Leon	PE	\$	<u>CRTPA Presentation</u> November 15, 2022.
	Lake Bradford Rd/Stadium	Dr/Gaines St/	Varsity Dr									
2	Thomasville Rd	-	-	-	-	-	-	0.2	Leon	PE	I S	Corridor improvements to enhance traffic circulation for vehicular & multimodal users.
	Signalization/Realignment	of Ox Bottom	Rd and Ve	lda Dairy	Rd at Tho	masville R	d.					
	Orange Ave and Springhill Rd Intersection	-	-	-	-	-	-	0.1	Leon	Study	\ \ \	Study to examine intersection to include recommended improvements.
	Operational and safety imp	rovements.										
4	Thomasville Road	-	-	-	-	-	-	0.8	Leon	PE	S S	Midtown Area Plan was approved Oct. 19, 2020
	7th Avenue to Betton Road	7th Avenue to Betton Road										

¹ PROJECT PHASES

(FS) Feasibility Study (ROW) Right-of-Way (PD&E) Project Development & Environmental (CST) Construction

(PE) Design (CEI) Construction Engineering and Inspection

CRTERA CAPITAL REGION

Previous Priority No. 1 - SR 363/ Orange Avenue (Nims Middle School (MS) and Liberty Park Neighborhood) Pedestrian activated crossings installed at Nims MS by FDOT District Three.

Previous Priority No. 5 - Pensacola St (Progress Dr to Appleyard Dr) Safety improvements will be included in the resurfacing project by FDOT District Three.

Fiscal Year 2025 - Fiscal Year 2029 Intelligent Transportation System

PRIORITY NO.	² WPN	PROJECT NAME & ROADWAY		¹ PHAS	SE & FUNDIN	IG PROGRAI	MMED		NEXT PROJECT PHASE	COST ESTIMATE TO FUND THE PHASE	NOTES
			PHASE	FY 24	FY 25	FY 26	FY 27	FY 28			
1	219785-2	Annual Funding	OPS	\$ 500,000	\$ 500,000	\$ 500,000	\$ 500,000	-	OPS	1 500 000	Request for annual funding for the TMC in FY 28 & FY 29
		Various Locations					² WPN 219	785-2			
2		ATC Cabinet Upgrades							CAP	1 5151//	Request funding annually beginning in FY26 for 5 years. ITS Master Plan Project #5
		Various Locations									
3		Adaptive Traffic Signal Control (US90)	-		-	-	-	-	CAP	I \$1.43M	Request funding in FY24. ITS Master Plan Project #14
		Capital Circle NW to M	apital Circle NW to Monroe St								
4		Adaptive Traffic Signal Control (US 27)								I \$1.12M	Request Funding in FY25. ITS Master Plan Project #16
		Monroe St to Conner B	Blvd								



¹PROJECT PHASES
(OPS) Operations
(CAP) Capital

²ACRONYM

WPN - FL Department of Transportation Work Program Number

Fiscal Year 2025 - Fiscal Year 2029 Tallahassee International Airport (Aviation)

Project Priority List: CRTPA Meeting 6/19/23

		Fiscal Year 2025					
Priority Ranking	FDOT WP#	Description	Local	FDOT	BIL-AIG	FAA	Total
1	446641-1	Terminal Modernization - Elevator & Air Handler Improvements	\$ 500,000	\$ 900,000	\$ 1,400,000		\$ 2,800,0
2	446640-1	Terminal Modernization – Landside Restroom Renovations		\$ 750,000	\$ 1,250,000		\$ 2,000,0
						FY25 Total	\$ 4,800,0
		Fiscal Year 2026					
Priority Ranking	FDOT WP#	Description	Local	FDOT	BIL-AIG	FAA	Total
1	448565-1	Taxiway Charlie, Zulu and Helicopter Parking (Design)		\$ 175,000	\$ 575,000		\$ 750,00
2		Terminal Passenger Loading Bridge Replacement - A5/A6		\$ 1,300,000	\$ 2,400,000		\$ 3,700,0
						FY26 Total	\$ 4,450,0
		Fiscal Year 2027					
Priority Ranking	FDOT WP#	Description	Local	FDOT	BIL-AIG	FAA	Total
1	448565-1	Taxiway Charlie, Zulu and Helicopter Parking (Construction)	\$ 1,000,000			\$ 7,000,000	\$ 8,000,
2	450038-1	Air Carrier Apron Improvements	\$ 550,000	\$ 550,000		\$ 2,000,000	\$ 3,100,
						FY27 Total	\$ 11,100
		Fiscal Year 2028					
Priority Ranking	FDOT WP#	Description	Local	FDOT	BIL-AIG	FAA	Tota

¹ Abbreviations & Acronyms

\$ 2,500,000



Ranking 1

416010-7

BIL Bipartisan Infrastructure Law AIG Formula Infrastructure Allocations

Airport Access and Roadway Realignment Phase II

FAA Federal Aviation Authority

WP# Work Program Number
FDOT Florida Department of Transportation

\$4,500,000

\$ 4,500,000

FY28 Total

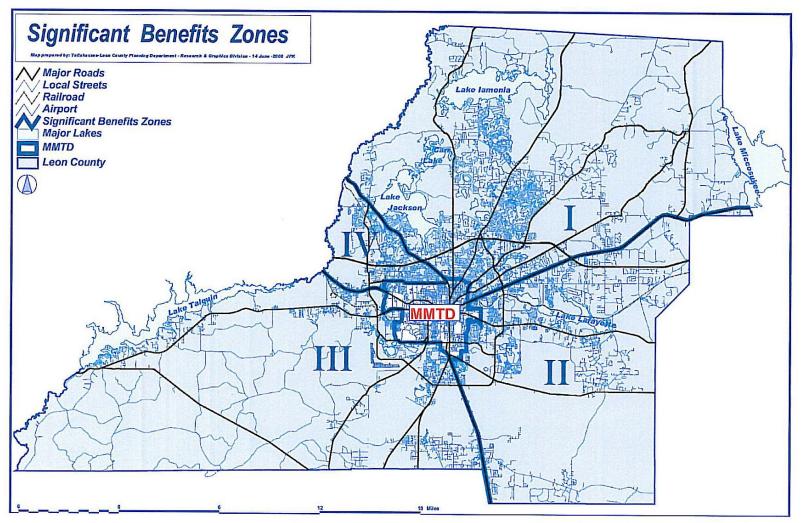
\$ 2,000,000

PRIORITY NO.	PROJECT NAME and DESCRIPTION	COST
Monitor an	d Audio Equipment at C.K. Steele Plaza	
1	C.K. Steele Plaza, located downtown and serving as StarMetro's main transit center with 24 bus bays, does not have digital signage or a digital information kiosk and has substandard speakers and audio equipment. This project will provide digital signage at C.K. Steele Plaza for real-time service schedules, emergency messages, and other information for customers. StarMetro will also update and upgrade the public announcement system simultaneously with digital sign installation and implementation and two digital information kiosks which have audio capabilities for ADA compliance.	\$500,000
Construction	on of multi-bay South Side Transit Center - (Meridian and Orange)	
2	This SuperStop will provide an off-street location and possibly on street bus bays for customers to transfer between multiple routes, serve as a layover point for operators, will assist to improve system performance, will have public restrooms, an information booth, supervisor offices, and meeting space. The building will be constructed with solar panels on the roof, overhead charging stations for transit buses and plug in chargers for staff vehicles. In addition, the SuperStop will allow StarMetro to develop neighborhood circulators on the Southside to efficiently provide transportation options for elderly, disabled and low-income individuals located in the area and improve service to the Veteran's Administration Clinic.	\$5 M
Charging In	frastructure to support an all-Electric Bus Fleet	
3	Install depot charging for 66 buses at StarMetro's bus barn including electrical, structural, and civil engineering, design, and remote monitoring,	\$500,000
Redevelopr	nent of C.K. Steele Plaza Planning Study	
4	Initiate an environmental assessment, feasibility study, and preliminary design of C.K. Steele Plaza to identify the needs, challenges, opportunities, and funding options to transform the Plaza from a single-use transit facility into a mixed-use, multistory intermodal facility with opportunities for housing StarMetro Administrative Staff; leasable space for office, restaurants, and retail activities; and connections to intercity transportation such as the Gadsden Express, Monticello Express, Greyhound, Megabus, Flixbus.	\$500,000

Fiscal Year 2025 - Fiscal Year 2029 Urban Area Allocations Projects

PRIORITY NO.	PROJECT NAME		¹ P	ROGRAN	IMED			COST ESTIMATE OF PHASE	PHASE AND FUNDING SOUGHT			
		PHASE	FY 24	FY 25	FY 26	FY 27	FY 28					
				:	SU FUNDI	ING						
1	CRTPA UPWP	Oper/Plan	\$1,574,250	-	-	-	-	\$ 2 M	FY 2025 Operational and Planning			
Urban Area SU Allocation												
2	CRTPA UPWP	Oper/Plan	\$ 2M	-	-	-	1	\$ 2 M	FY 2026 Operational and Planning			
	Urban Area SU Allocation											
3	CRTPA UPWP	Oper/Plan	\$ 2M	-	-	-	-	\$ 2 M	FY 2027 Operational and Planning			
	Urban Area SU Allocation											
4												
	Urban Area SU Allocation											
5	CRTPA UPWP	Oper/Plan	\$ 2M	-	-	-	ı	\$ 2 M	FY 2029 Operational and Planning			
	Urban Area SU Allocation											
			² BI	L CARBO	N REDUC	TION FUI	NDING					
1	Electrification ² COT Fleet	-	-	-	-	-	1	\$ 2M	COT Goal to achieve 100% net clean, renewable energy by 2050.			
	Urban Area Carbon Reduction Funding											
	¹ PROJECT PHASES (Oper) Operations (Plan) Planning COT - City of Tallahassee BIL - Infrastructure Investment and Jobs Act											

Significant Benefit Project Priority List



^{*} Note: The Multimodal Transportation District (MMTD) Boundaries, as represented by the center, fifth district, require a formal Comprehensive Plan amendment to be established, and any future changes to that boundary would also require a formal Comprehensive Plan amendment. The Comprehensive Plan amendment process will require formal approvals by the City, County, and FDOT. Therefore, as stated in 2(b) of this agreement, any changes to this boundary will not require amendment to this Memorandum of Agreement, and Attachment A will be automatically updated to reflect the most current, adopted MMTD boundaries. Until the adoption of the MMTD Comprehensive Plan Amendment, the boundaries shown above shall apply.

Attachment B

Significant Benefit Project Priority List								
DISTRICT 1								
Tier A	Tier B	Tier C						
Mahan Dr.	Bannerman (Phase 1)	Bannerman (Phase 2)						
Section: Dempsey Mayo to I-10	Section: Thomasville to Tekesta	Section: Tekesta to Preservation Point						
Jurisdiction: State	Jurisdiction: County	Jurisdiction: County						
Includes: construction & ROW	Includes: TBD	Includes: TBD						
Estimated Cost: \$40 million	Estimated Cost: TBD	Estimated Cost: TBD						
Justification: #1 CRTPA Project	Justification: Alternate route to relieve	Justification: Alternate route to relieve						
Priority; SIS Connector	Thomasville, an SIS Collector	Thomasville, an SIS Collector						
*20% of funds will support	*20% of funds will support	*20% of funds will support transit/bike/pedestrian						
transit/bike/pedestrian facilities	transit/bike/pedestrian facilities	facilities						
	DISTRICT 2							
Tier A	Tier B	Tier C						
Mahan Dr.	Woodville Highway	Weems Road						
Section: Dempsey Mayo to I-10	Section: Gaile Avenue to 1000 feet north	Section: Mahan to Capital Circle NE						
Jurisdiction: State	of Capital Circle SE	Jurisdiction: City						
Includes: construction & ROW	Jurisdiction: State	Includes: PD&E, construction & ROW						
Estimated Cost: \$40 million	Includes: PD&E, Design, ROW &	Estimated Cost: \$17.5 million						
Justification: #1 CRTPA Project	Construction	Justification: Alternate route to relieve						
Priority; SIS Connector *20% of funds will support	Estimated Cost: \$53 million	Mahan/CCNE intersection on SIS Collector						
transit/bike/pedestrian facilities	Justification: #5 CRTPA Project Priority *20% of funds will support	*20% of funds will support transit/bike/pedestrian facilities						
transit/bike/pedestrian racinties	transit/bike/pedestrian facilities	lacinues						
	DISTRICT 3							
Tier A		Tier B						
North South Connector								
Section: Orange to Jackson Bluff	Pensacola Street							
Jurisdiction: (City)	Section: Capital Cir SW to Appleyard Jurisdiction: (State) Includes: PD&E, construction & ROW							
Includes: PD&E, construction &								
ROW	Estimated Cost: \$40 million							
Estimated Cost: \$15 million	Justification: #12 CRTPA Project Priority; Parallel Route to Tennessee							
Justification: Relieve CCSW; In City	*20% of funds will support transit/bike/pedestrian facilities							
5-year CIP								
*20% of funds will support								
transit/bike/pedestrian facilities								
	DISTRICT 4							
Tier A		Tier B						
Tharpe Street (Phase 1)	Tharpe Street (Phase 2)							
Section: Blountstown Street to	Section: Blountstown Street to Capital Circle							
Ocala	Jurisdiction: (County)							
Jurisdiction: (County)	Includes: PD&E, construction & ROW							
Includes: PD&E, construction &	Estimated Cost: \$16 million							
ROW	Justification: In LRTP; Parallel 1-10 & Tenn							
Estimated Cost: \$33 million	*20% of funds will support transit/bike/pedestrian facilities							
Justification: In LRTP; Parallel 1-10 & Tennessee								
*20% of funds will support								
transit/bike/pedestrian facilities								
	DISTRICT 5 (Multimodal Dist	rict\						
DISTRICT 5 (Multimodal District)								
Tior A	Tier B 100% Dietrict Biko/Pod/Transit Facilities							
Tier A		Her B						
Tier A 80% - District Bike/Ped/Transit Facilities	100% - District Bike/Ped/Transit Facilities	Her B						

Leon County Schools District Facilities Work Program

LEON COUNTY SCHOOL DISTRICT

Board Date: February 27, 2023

Item No.: 19.08

2023 - 2024 Work Plan

INTRODUCTION

The 5-Year District Facilities Work Program is a very important document. The Department of Education, Legislature, Governor's Office, Division of Community Planning (growth management), local governments, and others use the work program information for various needs including funding, planning, and as the authoritative source for school facilities related information.

The district's facilities work program must be a complete, balanced capital outlay plan that is financially feasible. The first year of the work program is the districts capital outlay budget. To determine if the work program is balanced and financially feasible, the "Net Available Revenue" minus the "Funded Projects Costs" should sum to zero for "Remaining Funds".

If the "Remaining Funds" balance is zero, then the plan is both balanced and financially feasible.

If the "Remaining Funds" balance is negative, then the plan is neither balanced nor feasible.

If the "Remaining Funds" balance is greater than zero, the plan may be feasible, but it is not balanced.

Summary of revenue/expenditures available for new construction and remodeling projects only.

Five Year Total	2027 - 2028	2026 - 2027	2025 - 2026	2024 - 2025	2023 - 2024	
\$229,098,508	\$49,691,316	\$47,939,154	\$42,643,124	\$43,568,550	\$45,256,364	Total Revenues
\$229,098,508	\$49,691,316	\$47,939,154	\$42,643,124	\$43,568,550	\$45,256,364	Total Project Costs
\$0	\$0	\$0	\$0	\$0	\$0	Difference (Remaining Funds)

District

LEON COUNTY SCHOOL DISTRICT

Fiscal Year Range

CERTIFICATION

By submitting this electronic document, we certify that all information provided in this 5-year district facilities work program is accurate, all capital outlay resources are fully reported, and the expenditures planned represent a complete and balanced capital outlay plan for the district. The district Superintendent of Schools, Chief Financial Officer, and the School Board have approved the information contained in this 5-year district facilities work program; they certify to the Department of Education, Office of Educational Facilities, that the information contained herein is correct and accurate; they also certify that the plan has been developed in coordination with the general purpose local governments as required by §1013.35(2) F.S. We understand that any information contained in this 5-year district facilities work program is subject to audit by the Auditor General of the State of Florida.

Date of School Board Adoption

Work Plan Submittal Date

DISTRICT SUPERINTENDENT

CHIEF FINANCIAL OFFICER

DISTRICT POINT-OF-CONTACT PERSON

Danny Allbritton

JOB TITLE Director of Facilities and Construction

PHONE NUMBER

850-617-5907

E-MAIL ADDRESS

allbrittond@leonschools.net

Expenditures

Expenditure for Maintenance, Repair and Renovation from 1.50-Mills and PECO

Annually, prior to the adoption of the district school budget, each school board must prepare a tentative district facilities work program that includes a schedule of major repair and renovation projects necessary to maintain the educational and ancillary facilities of the district.

	Item	2023 - 2024 Actual Budget	2024 - 2025 Projected	2025 - 2026 Projected	2026 - 2027 Projected	2027 - 2028 Projected	Total
HVAC		\$0	\$0	\$0	\$0	\$0	\$0
Locations:	No Locations for this expenditure.						
Flooring		\$0	\$0	\$0	\$0	\$0	\$0
Locations:	No Locations for this expenditure.						
Roofing		\$0	\$0	\$0	\$0	\$0	\$0
Locations:	No Locations for this expenditure.					-	
Safety to Life		\$0	\$0	\$0	\$0	\$0	\$0
Locations:	No Locations for this expenditure.		·				
Fencing		\$0	\$0	\$0	\$0	\$0	\$0
Locations:	No Locations for this expenditure.						
Parking		\$0	\$0	\$0	\$0	\$0	\$0
Locations:	No Locations for this expenditure.					***	
Electrical		\$0	\$0	\$0	\$0	\$0	\$0
Locations:	No Locations for this expenditure.						
Fire Alarm		\$0	\$0	\$0	\$0	\$0	\$0
Locations:	No Locations for this expenditure.						
Telephone/Interco	om System	\$0	\$0	\$0	\$0	\$0	\$0
Locations:	No Locations for this expenditure.					-	
Closed Circuit Te	levision	\$0	\$0	\$0	\$0	\$0	\$0
Locations:	No Locations for this expenditure.					,	
Paint		\$0	\$0	\$0	\$0	\$0	\$0
Locations:	No Locations for this expenditure.						
Maintenance/Rep	pair	\$0	\$0	\$0	\$0	\$0	\$0
Locations:	No Locations for this expenditure.						
	Sub Total:	\$0	\$0	\$0	\$0	\$0	\$0
L.			-			-	
PECO Maintenan	ce Expenditures	\$0	\$0	\$0	\$0	\$0	\$0
	1.50 Mill Sub Total:	\$13,430,000	\$13,353,993	\$13,353,993	\$13,353,993	\$13,353,993	\$66,845,972

	Other Items	2023 - 2024 Actual Budget	2024 - 2025 Projected	2025 - 2026 Projected	2026 - 2027 Projected	2027 - 2028 Projected	Total
Handicapped access	s: Facilities / DW	\$0	\$300,000	\$300,000	\$300,000	\$300,000	\$1,200,000
	AMOS P GODBY SENIOR HIGH MIDDLE, BLOXHAM BUILDING, ELEMENTARY, CHAIRES ELEM MIDDLE, DESOTO TRAIL ELEM SERVICES FACILITY, FORT BR ELEMENTARY, GRETCHEN EV HOWELL CENTER, JAMES RIC LAKES ELEMENTARY, LAWTOI SENIOR HIGH, LEWIS M LIVELTECHNICAL COLLEGE EAST C. MICHAEL J CONLEY ELEMENT ELEMENTARY, PROPERTY MA ELEMENTARY, SABAL PALM EILEMENTARY, SPRINGWOOD MOORE JR ELEMENTARY, WIL	BOND ELEMENT IENTARY, PRE-KII ENTARY, DEVUR 'ADEN SCHOOL (ERHART TRAINA KARDS SENIOR I N M CHILES SENI Y TECHNICAL CE AMPUS, MAIN TR ARY SCHOOL AT NAGEMENT WAF LEMENTARY, S ELEMENTARY, S	ARY SCHOOL, INDERGARTEN, IN GLENN SERVINEW), FRANK HEBLE MENTALLY HIGH, JOHN C FOR HIGH, LCSENTER, LILLIAN ANSPORTATION SOUTHWOOD, REHOUSE, R.N. IL (OLD), SCHOWIFT CREEK M	BUCK LAKE ELE CONNOR BOUL //ICE CENTER, E #ARTSFIELD ELE / HANDICAP CEI RILEY ELEMENT. B FACILITIES, M/ RUEDIGER ELE N FACILITY, ME OAK RIDGE EL GOODEN/NANC OL FOR ARTS A IDDLE, TECHNO	EMENTARY, CANGEVARD TRANSPILIZABETH COBBEMENTARY, FRANT, GRIFFIN MIDITARY, KATE SULLAINTENANCE & COMENTARY, LINCOMENTARY, LINCOMENTARY, PAY RUSSELL CEN ND INNOVATIVE DLOGY AND INFO	DPY OAKS ELEME ORTATION FACILI* MIDDLE, FAIRVIE* NK R NIMS MIDDLI DLE, HAWKS RISE IVAN ELEMENTAR CONSTRUCTION CO DLN SENIOR HIGH ' GHAZVINI LEARN C E CENTER (old), TER AT WESSON, LEARNING-SAIL (N	NTARY, CHAIRES IY, DEERLAKE W MIDDLE, FOOD E, GILCHRIST ELEMENTARY, Y, KILLEARN OMPOUND, LEON , LIVELY IING CENTER, PINEVIEW ROBERTS NEW), SEALEY
Site acquisition: Fac	ilities / DW	\$0	\$250,000	\$250,000	\$250,000	\$250,000	\$1,000,000
	AMOS P GODBY SENIOR HIGH MIDDLE, BLOXHAM BUILDING, ELEMENTARY, CHAIRES ELEM MIDDLE, DESOTO TRAIL ELEM MIDDLE, DESOTO TRAIL ELEM SERVICES FACILITY, FORT BR ELEMENTARY, GRETCHEN EV HOWELL CENTER, JAMES RIC LAKES ELEMENTARY, LAWTOI SENIOR HIGH, LEWIS M LIVEL' TECHNICAL COLLEGE EAST C. MICHAEL J CONLEY ELEMENT ELEMENTARY, PROPERTY MA ELEMENTARY, SABAL PALM ELEMENTARY, SPRINGWOOD MOORE JR ELEMENTARY, WIL	BOND ELEMENT IENTARY PRE-KII ENTARY, DEVUR ADEN SCHOOL (ERHART TRAINA KARDS SENIOR I N M CHILES SENI Y TECHNICAL CE AMPUS, MAIN TR ARY SCHOOL AT NAGEMENT WAF LEMENTARY, SA ELEMENTARY, SA	ARY SCHOOL, INDERGARTEN, IN GLENN SERN NEW), FRANK HEBLE MENTALLY HIGH, JOHN CROR HIGH, LCSE NTER, LILLIAN ANSPORTATION SOUTHWOOD, REHOUSE, R.N. LL (OLD), SCHON WIFT CREEK M	BUCK LAKE ELE CONNOR BOUL //ICE CENTER, E #ARTSFIELD ELE / HANDICAP CEI RILEY ELEMENT, B FACILITIES, MA RUEDIGER ELE N FACILITY, ME OAK RIDGE ELI GOODEN/NANC OL FOR ARTS A IDDLE, TECHNO	EMENTARY, CANGEVARD TRANSPILIZABETH COBBEMENTARY, FRANT, GRIFFIN MIDIONER, KATE SULLAINTENANCE & COMENTARY, LINCOMENTARY, LINCOMENTARY, PAY RUSSELL CENND INNOVATIVE DLOGY AND INFO	DPY OAKS ELEME ORTATION FACILIT MIDDLE, FAIRVIET MINK R NIMS MIDDLI DLE, HAWKS RISE IVAN ELEMENTAR CONSTRUCTION CO DLN SENIOR HIGH C G CENTER (old), TER AT WESSON, LEARNING-SAIL (N	NTARY, CHAIRES IY, DEERLAKE W MIDDLE, FOOD E, GILCHRIST ELEMENTARY, Y, KILLEARN OMPOUND, LEON , LIVELY IING CENTER, PINEVIEW ROBERTS IEW), SEALEY
Security Camera Re	placements - Security Dept.	\$0	\$75,000	\$75,000	\$75,000	\$75,000	\$300,000
	AMOS P GODBY SENIOR HIGH MIDDLE, BLOXHAM BUILDING, ELEMENTARY, CHAIRES ELEM MIDDLE, DESOTO TRAIL ELEM SERVICES FACILITY, FORT BR ELEMENTARY, GRETCHEN EV HOWELL CENTER, JAMES RICL LAKES ELEMENTARY, LAWTOI SENIOR HIGH, LEWIS M LIVELY TECHNICAL COLLEGE EAST C. MICHAEL J CONLEY ELEMENT ELEMENTARY, PROPERTY MA ELEMENTARY, SABAL PALM E ELEMENTARY, SPRINGWOOD MOORE JR ELEMENTARY, WIL	BOND ELEMENT IENTARY, PRE-KII ENTARY, DEVUR ADEN SCHOOL (ERHART TRAINA KARDS SENIOR I N M CHILES SENI Y TECHNICAL CE AMPUS, MAIN TR ARY SCHOOL AT NAGEMENT WAF LEMENTARY, SAI ELEMENTARY, SAI	ARY SCHOOL, INDERGARTEN, IN GLENN SERVENEW, FRANK FELL FRANK FELL FRANK FELL FELL FELL FELL FELL FELL FELL FEL	BUCK LAKE ELE CONNOR BOUL //ICE CENTER, E IARTSFIELD ELE I HANDICAP CEI ILEY ELEMENT I FACILITIES, MA RUEDIGER ELE OAK RIDGE ELI GOODEN/NANC OL FOR ARTS A IDDLE, TECHNO	MENTARY, CANGEVARD TRANSPELIZABETH COBBEMENTARY, FRAINT, GRIFFIN MIDIONERY, KATE SULLIAINTENANCE & CMENTARY, LINCOHRDAD 'PEPPEREMENTARY, PASEMENTARY, PASEMENTARY	DPY OAKS ELEMEND ORTATION FACILITY MIDDLE, FAIRVIED DLE, HAWKS RISEN ON STRUCTION COLON SENIOR HIGH, CE CENTER (old), TER AT WESSON, LEARNING-SAIL (NEARNING-SAIL (NEARING-SAIL (NEARING	NTARY, CHAIRES TY, DEERLAKE M MIDDLE, FOOD E, GILCHRIST ELEMENTARY, Y, KILLEARN OMPOUND, LEON LIVELY IING CENTER, PINEVIEW ROBERTS IEW), SEALEY

Page 3 of 34 2/20/2024 2:52:57 PM

Emergency maintena	ance: Maintenance / DW	\$350,000	\$350,000	\$350,000	\$350,000	\$350,000	\$1,750,000
	AMOS P GODBY SENIOR HIGH MIDDLE, BLOXHAM BUILDING, ELEMENTARY, CHAIRES ELEN MIDDLE, DESOTO TRAIL ELEM SERVICES FACILITY, FORT BR ELEMENTARY, GRETCHEN EV HOWELL CENTER, JAMES RIC LAKES ELEMENTARY, LAWTO! SENIOR HIGH, LEWIS M LIVEL' TECHNICAL COLLEGE EAST C MICHAEL J CONLEY ELEMENT ELEMENTARY, PROPERTY M ELEMENTARY, SABAL PALM E ELEMENTARY, SPRINGWOOD MOORE JR ELEMENTARY, WIL	BOND ELEMENT MENTARY PRE-KIP MENTARY, DEVUR MERHART TRAINA KARDS SENIOR P MENTARY SENIOR P MENTARY SCHOOL AT MAY SCHOOL AT MAGEMENT WAR LEMENTARY, SA ELEMENTARY, S	ARY SCHOOL, ENDERGARTEN, IN GLENN SERV. SERV. FRANK HEBLE MENTALLY HIGH, JOHN CROR HIGH, LCSENTER, LILLIAN I LANSPORTATIO SOUTHWOOD, REHOUSE, R.N. IL (OLD), SCHOOL WIFT CREEK M	BUCK LAKE ELE CONNOR BOUL (ICE CENTER, E IARTSFIELD ELE HANDICAP CEI ILEY ELEMENT, FACILITIES, M/ RUEDIGER ELE OAK RIDGE EL GOODEN/NANC DL FOR ARTS A IDDLE, TECHNO	EMENTARY, CANCEVARD TRANSPO ELIZABETH COBB EMENTARY, FRAINT, GRIFFIN MIDD ARY, KATE SULLI AINTENANCE & C MENTARY, LINCO HRDAD 'PEPPER EMENTARY, PA Y RUSSELL CEN' ND INNOVATIVE DLOGY AND INFO	DPY OAKS ELEMEN DRTATION FACILIT MIDDLE, FAIRVIEV MIK R NIMS MIDDLE DLE, HAWKS RISE I VAN ELEMENTARY ONSTRUCTION CO DLN SENIOR HIGH, GHAZVINI LEARN CE CENTER (OID), TER AT WESSON, LEARNING-SAIL (N	ITARY, CHAIRES Y, DEERLAKE Y, DEERLAKE , MIDDLE, FOOD , GILCHRIST ELEMENTARY, ', KILLEARN MPOUND, LEON LIVELY NG CENTER, PINEVIEW ROBERTS EW), SEALEY
Plumbing: Maintenan		\$0				\$25,000	\$100,000
	AMOS P GODBY SENIOR HIGH MIDDLE, BLOXHAM BUILDING, ELEMENTARY, CHAIRES ELEM MIDDLE, DESOTO TRAIL ELEM SERVICES FACILITY, FORT BE LEMENTARY, GRETCHEN EV HOWELL CENTER, JAMES RIC LAKES ELEMENTARY, LAWTO SENIOR HIGH, LEWIS M LIVEL TECHNICAL COLLEGE EAST C MICHAEL J CONLEY ELEMENT ELEMENTARY, PROPERTY MAELEMENTARY, SABAL PALM ELEMENTARY, SPRINGWOOD MOORE JR ELEMENTARY, WIL	, BOND ELEMENT MENTARY PRE-KII MENTARY, DEVUR RADEN SCHOOL (I ERHART TRAINA KARDS SENIOR I N M CHILES SENI Y TECHNICAL CE RAMPUS, MAIN TR FARY SCHOOL AT INAGEMENT WAR ELEMENTARY, SA ELEMENTARY, S	ARY SCHOOL, INDERGARTEN, IN GLENN SERV. IN GLENN SERV. IN GENN SERV. IN	BUCK LAKE ELE CONNOR BOUL //ICE CENTER, E IARTSFIELD ELI THANDICAP CEI ILLEY ELEMENT. FACILITIES, M/ RUEDIGER ELE N FACILITY, ME OAK RIDGE EL GOODEN/NANC OL FOR ARTS A IDDLE, TECHNO	EMENTARY, CANGEVARD TRANSPICILIZABETH COBBEMENTARY, FRAINT, GRIFFIN MIDIO ARY, KATE SULLIAINTENANCE & CMENTARY, LINCOHRDAD 'PEPPEREMENTARY, PAEY RUSSELL CEN. DI INNOVATIVE DLOGY AND INFO	DPY OAKS ELEMEN DRTATION FACILIT MIDDLE, FAIRVIEV MINS MIDDLE DLE, HAWKS RISE IVAN ELEMENTARY CONSTRUCTION CO DLN SENIOR HIGH, ' GHAZVINI LEARN TER AT WESSON, LEARNING-SAIL (N	ITARY, CHAIRES Y, DEERLAKE V MIDDLE, FOOD , GILCHRIST ELEMENTARY, /, KILLEARN DMPOUND, LEON LIVELY ING CENTER, PINEVIEW ROBERTS EW), SEALEY
Electrical - Facilities	MOORE OR ELEMENTATION	\$0				\$25,000	\$100,000
	AMOS P GODBY SENIOR HIGH MIDDLE, BLOXHAM BUILDING, ELEMENTARY, CHAIRES ELEM MIDDLE, DESOTO TRAIL ELEM SERVICES FACILITY, FORT BE ELEMENTARY, GRETCHEN EVHOWELL CENTER, JAMES RICLAKES ELEMENTARY, LAWTO SENIOR HIGH, LEWIS M LIVEL TECHNICAL COLLEGE EAST CMICHAEL J CONLEY ELEMENT ELEMENTARY, PROPERTY MAELEMENTARY, SABAL PALM E ELEMENTARY, SPRINGWOOD MOORE JR ELEMENTARY, WIL	, BOND ELEMENT MENTARY PRE-KII MENTARY, DEVUR SADEN SCHOOL (MERHART TRAINA KARDS SENIOR I N M CHILES SENI Y TECHNICAL CE MEMPUS, MAIN TR MEMPUS, MAIN TR MEMPUS CHOOL AT MAGEMENT WAF LEMENTARY, SA ELEMENTARY, S	ARY SCHOOL, INDERGARTEN, IN GLENN SERVINEW), FRANK HEBLE MENTALLY HIGH, JOHN CRIOR HIGH, LCSENTER, LILLIAN IN SOUTHWOOD, SOUTHWOOD, REHOUSE, R.N. IL (OLD), SCHOOWIFT CREEK M	BUCK LAKE ELE CONNOR BOUL //ICE CENTER, E IARTSFIELD ELI / HANDICAP CEI ILEY ELEMENT. B FACILITIES, M/ RUEDIGER ELE N FACILITY, ME OAK RIDGE EL GOODEN/NANC OL FOR ARTS A IDDLE, TECHNO CHOOL, WOOD	MENTARY, CANC EVARD TRANSPIC ELIZABETH COBB EMENTARY, FRAI NT, GRIFFIN MIDD ARY, KATE SULLI AINTENANCE & C MENTARY, LINCO HRDAD 'PEPER EMENTARY, PA EY RUSSELL CEN ND INNOVATIVE DLOGY AND INFO VILLE SCHOOL	DPY OAKS ELEMEN ORTATION FACILIT MIDDLE, FAIRVIEV MIR RIMS MIDDLE DLE, HAWKS RISE IVAN ELEMENTARY CONSTRUCTION CO DLN SENIOR HIGH, ' GHAZVINI LEARN C E CENTER (old), TER AT WESSON, LEARNING-SAIL (N RMATION SERVICI	ITARY, CHAIRES Y, DEERLAKE V, MIDDLE, FOOD V, GILCHRIST ELEMENTARY, V, KILLEARN DMPOUND, LEON LIVELY ING CENTER, PINEVIEW ROBERTS EW), SEALEY
D/W HVAC - Facilitie		\$0				\$25,000	\$100,000
	AMOS P GODBY SENIOR HIGH MIDDLE, BLOXHAM BUILDING, ELEMENTARY, CHAIRES ELEM MIDDLE, DESOTO TRAIL ELEM SERVICES FACILITY, FORT BE ELEMENTARY, GRETCHEN EV HOWELL CENTER, JAMES RIC LAKES ELEMENTARY, LAWTO SENIOR HIGH, LEWIS M LIVEL TECHNICAL COLLEGE EAST C MICHAEL J CONLEY ELEMENT ELEMENTARY, PROPERTY MA ELEMENTARY, SABAL PALM E	, BOND ELEMENT MENTARY PRE-KII MENTARY, DEVUR SADEN SCHOOL (I MERHART TRAINA KARDS SENIOR I N M CHILES SENI Y TECHNICAL CE MEMPUS, MAIN TR MAY SCHOOL AT LINAGEMENT WAF LEMENTARY, SAI	ARY SCHOOL, INDERGARTEN, IN GLENN SERV NEW), FRANK HEBLE MENTALLY HIGH, JOHN CRIOR HIGH, LCSE NTER, LILLIAN INTER, LILLIAN INTER, LILLIAN INTER, EILLIAN INTERNATION INTERNATION INTERHOUSE, R.N. IL (OLD), SCHOOL	BUCK LAKE ELE CONNOR BOUL //ICE CENTER, E IARTSFIELD ELI HANDICAP CEI ILEY ELEMENT, FACILITIES, M/ RUEDIGER ELE N FACILITY, ME OAK RIDGE EL GOODEN/NANC DL FOR ARTS A	EMENTARY, CANC EVARD TRANSPE ELIZABETH COBB EMENTARY, FRAI NT, GRIFFIN MIDD ARY, KATE SULLI AINTENANCE & C MENTARY, LINCO HRDAD 'PEPPER EMENTARY, PA Y RUSSELL CEN ND INNOVATIVE	DPY OAKS ELEMEN DRTATION FACILIT MIDDLE, FAIRVIEV MIK R NIMS MIDDLE DLE, HAWKS RISE I VAN ELEMENTARY ONSTRUCTION CO DLN SENIOR HIGH, I' GHAZVINI LEARN TER AT WESSON, LEARNING-SAIL (N LEARNING-SAIL (N	ITARY, CHAIRES Y, DEERLAKE Y, DEERLAKE , MIDDLE, FOOD , GILCHRIST ELEMENTARY, ', KILLEARN MPOUND, LEON LIVELY NG CENTER, PINEVIEW ROBERTS EW), SEALEY
	ELEMENTARY, SPRINGWOOD MOORE JR ELEMENTARY, WIL	LIAM J MONTFO	RD III MIDDLE S	CHOOL, WOOD	VILLE SCHOOL	AMPATION OLIVIO	O, WALTER I

Locations	AMOS P GODBY SENIOR HIGH MIDDLE, BLOXHAM BUILDING, ELEMENTARY, CHAIRES ELEM MIDDLE, DESOTO TRAIL ELEM SERVICES FACILITY, FORT BR ELEMENTARY, GRETCHEN EV HOWELL CENTER, JAMES RIC LAKES ELEMENTARY, LAWTO SENIOR HIGH, LEWIS M LIVEL' TECHNICAL COLLEGE EAST C MICHAEL J CONLEY ELEMENT ARY, PROPERTY MAELEMENTARY, SABAL PALM E ELEMENTARY, SPRINGWOOD MOORE JR ELEMENTARY, WIL	BOND ELEMENTA MENTARY PRE-KIN MENTARY, DEVURI RADEN SCHOOL (N MERHART TRAINAE KARDS SENIOR H N M CHILES SENIO Y TECHNICAL CEN MANUS, MAIN TRA MAY SCHOOL AT INAGEMENT WAR LEMENTARY, SAIL ELEMENTARY, SAIL ELEMENTARY, SV	ARY SCHOOL, B IDERGARTEN, (N GLENN SERV. NEW), FRANK H. BLE MENTALLY IIGH, JOHN C RI OR HIGH, LCSB NTER, LILLIAN F ANSPORTATION SOUTHWOOD, EHOUSE, R.N. (L (OLD), SCHOOL WIFT CREEK MI	UCK LAKE ELE CONNOR BOULI CE CENTER, E ARTSFIELD ELE HANDICAP CEN LEY ELEMENTA FACILITIES, MA RUEDIGER ELE N FACILITY, MEI OAK RIDGE ELE GOODEN/NANC DL FOR ARTS AL DDLE, TECHNO	MENTARY, CANO EVARD TRANSPO LIZABETH COBB I EMENTARY, FRAN IT, GRIFFIN MIDD ARY, KATE SULLIV INTENANCE & CO MENTARY, LINCOI HRDAD 'PEPPER' EMENTARY, P A CO Y RUSSELL CENT ND INNOVATIVE L LOGY AND INFOF	PY OAKS ELEMEN INTATION FACILITY MIDDLE, FAIRVIEW IK R NIMS MIDDLE, LE, HAWKS RISE E /AN ELEMENTARY DNSTRUCTION CO LN SENIOR HIGH, GHAZVINI LEARNI E CENTER (old), F IER AT WESSON, F LEARNING-SAIL (NI	TARY, CHAIRES Y, DEERLAKE MIDDLE, FOOD, GILCHRIST ELEMENTARY, KILLEARN MPOUND, LEON LIVELY NG CENTER, PINEVIEW ROBERTS EW), SEALEY
Access Control - Se	curity Dept	\$180,000	\$75,000	\$75,000	\$75,000	\$75,000	\$480,000
Locations	AMOS P GODBY SENIOR HIGH MIDDLE, BLOXHAM BUILDING, ELEMENTARY, CHAIRES ELEM MIDDLE, DESOTO TRAIL ELEM SERVICES FACILITY, FORT BE LEMENTARY, GRETCHEN EV HOWELL CENTER, JAMES RIC LAKES ELEMENTARY, LAWTO SENIOR HIGH, LEWIS M LIVEL TECHNICAL COLLEGE EAST C MICHAEL J CONLEY ELEMENT ELEMENTARY, PROPERTY ME ELEMENTARY, SABAL PALM E ELEMENTARY, SPRINGWOOD MOORE JR ELEMENTARY, WIL	BOND ELEMENTA MENTARY PRE-KIN MENTARY, DEVURI RADEN SCHOOL (N MERHART TRAINAE KARDS SENIOR H N M CHILES SENIO Y TECHNICAL CEN MAMPUS, MAIN TRA MAY SCHOOL AT MAGEMENT WAR LEMENTARY, SAI ELEMENTARY, SV	ARY SCHOOL, B IDERGARTEN, (N GLENN SERV. N GLENN SERV. BLE MENTALLY IIGH, JOHN C RI OR HIGH, LCSB NTER, LILLIAN F ANSPORTATION SOUTHWOOD, EHOUSE, R.N. (L (OLD), SCHOO WIFT CREEK MI	UCK LAKE ELE CONNOR BOULI CE CENTER, E ARTSFIELD ELE HANDICAP CEN LEY ELEMENTA FACILITIES, MA RUEDIGER ELE N FACILITY, MEI OAK RIDGE ELE GOODEN/NANC DL FOR ARTS AL DDLE, TECHNO	MENTARY, CANO EVARD TRANSPO LIZABETH COBB I EMENTARY, FRAN IT, GRIFFIN MIDD ARY, KATE SULLIV INTENANCE & CO MENTARY, LINCOI HRDAD 'PEPPER' EMENTARY, P A CO IV RUSSELL CENT ND INNOVATIVE L LOGY AND INFOF	PY OAKS ELEMEN IRTATION FACILITY MIDDLE, FAIRVIEW IK R NIMS MIDDLE, LE, HAWKS RISE E /AN ELEMENTARY DNSTRUCTION CO LN SENIOR HIGH, GHAZVINI LEARNII E CENTER (old), F ER AT WESSON, F EARNING-SAIL (NE	TARY, CHAIRES Y, DEERLAKE MIDDLE, FOOD GILCHRIST ELEMENTARY, KILLEARN MPOUND, LEON LIVELY NG CENTER, PINEVIEW ROBERTS EW, SEALEY
Relocatables: Maint		\$25,000	\$25,000	\$25,000	\$25,000	\$25,000	\$125,000
Locations	AMOS P GODBY SENIOR HIGH MIDDLE, BLOXHAM BUILDING, ELEMENTARY, CHAIRES ELEM MIDDLE, DESOTO TRAIL ELEM SERVICES FACILITY, FORT BE ELEMENTARY, GRETCHEN EV HOWELL CENTER, JAMES RIC LAKES ELEMENTARY, LAWTO: SENIOR HIGH, LEWIS M LIVEL' TECHNICAL COLLEGE EAST CMICHAEL J CONLEY ELEMENT MELEMENTARY, PROPERTY MAELEMENTARY, SABAL PALM E ELEMENTARY, SPRINGWOOD MOORE JR ELEMENTARY, WIL	BOND ELEMENTA MENTARY PRE-KIN MENTARY, DEVURI RADEN SCHOOL (N MERTART TRAINAE KARDS SENIOR H N M CHILES SENIO Y TECHNICAL CEN MANDUS, MAIN TRA MAY SCHOOL AT INAGEMENT WARI LEMENTARY, SAIL ELEMENTARY, SV	ARY SCHOOL, B JDERGARTEN, (N GLENN SERVIN N GLENN SERVIN JOHN C RI JOHN C RI JOHN C RI JOHN C SON JOHN C	UCK LAKE ELE CONNOR BOULI CE CENTER, EL ARTSFIELD ELE HANDICAP CEN LEY ELEMENTA FACILITIES, MAR RUEDIGER ELE N FACILITY, MEI OAK RIDGE ELE GOODEN/NANC NL FOR ARTS AL DDLE, TECHNO	MENTARY, CANO EVARD TRANSPO LIZABETH COBB N EMENTARY, FRAN IT, GRIFFIN MIDD ARY, KATE SULLIV INTENANCE & CO MENTARY, LINCOI HRDAD 'PEPPER' EMENTARY, P A CO IV RUSSELL CENT IND INNOVATIVE L LOGY AND INFOR	PY OAKS ELEMEN RTATION FACILITY MIDDLE, FAIRVIEW K R NIMS MIDDLE, LE, HAWKS RISE E /AN ELEMENTARY DNSTRUCTION CO LN SENIOR HIGH, GHAZVINI LEARNII E CENTER (OID), F ER AT WESSON, F EARNING-SAIL (NE	TARY, CHAIRES Y, DEERLAKE MIDDLE, FOOD GILCHRIST ELEMENTARY, KILLEARN MPOUND, LEON LIVELY NG CENTER, PINEVIEW ROBERTS EW), SEALEY
Floor covering: Mair		\$200,000	\$1,000,000	\$1,000,000	\$1,000,000	\$1,000,000	\$4,200,000
Locations	AMOS P GODBY SENIOR HIGH MIDDLE, BLOXHAM BUILDING, ELEMENTARY, CHAIRES ELEM MIDDLE, DESOTO TRAIL ELEM SERVICES FACILITY, FORT BR ELEMENTARY, GRETCHEN EV HOWELL CENTER, JAMES RIC LAKES ELEMENTARY, LAWTOI SENIOR HIGH, LEWIS M LIVEL'	BOND ELEMENTA MENTARY PRE-KIN MENTARY, DEVURI MADEN SCHOOL (N MERHART TRAINAE KARDS SENIOR H N M CHILES SENIO Y TECHNICAL CEN	ARY SCHOOL, B IDERGARTEN, (N GLENN SERV NEW), FRANK H BIE MENTALLY IIGH, JOHN C RI OR HIGH, LCSB VTER, LILLIAN F	UCK LAKE ELE CONNOR BOULI CE CENTER, EI ARTSFIELD ELE HANDICAP CEN LEY ELEMENTA FACILITIES, MA RUEDIGER ELEN	MENTARY, CANO EVARD TRANSPO LIZABETH COBB N MENTARY, FRAN IT, GRIFFIN MIDDI ARY, KATE SULLIN INTENANCE & CO MENTARY, LINCOI	PY OAKS ELEMEN RTATION FACILITY MIDDLE, FAIRVIEW K R NIMS MIDDLE, LE, HAWKS RISE E /AN ELEMENTARY DNSTRUCTION CO LN SENIOR HIGH, I	TARY, CHAIRES

TECHNICAL COLLEGE EAST CAMPUS, MAIN TRANSPORTATION FACILITY, MEHRDAD 'PEPPER' GHAZVINI LEARNING CENTER, MICHAEL J CONLEY ELEMENTARY SCHOOL AT SOUTHWOOD, OAK RIDGE ELEMENTARY, PA C E CENTER (old), PINEVIEW ELEMENTARY, PROPERTY MANAGEMENT WAREHOUSE, R.N. GOODEN/NANCY RUSSELL CENTER AT WESSON, ROBERTS ELEMENTARY, SABAL PALM ELEMENTARY, SAIL (OLD), SCHOOL FOR ARTS AND INNOVATIVE LEARNING-SAIL (NEW), SEALEY ELEMENTARY, SPRINGWOOD ELEMENTARY, SWIFT CREEK MIDDLE, TECHNOLOGY AND INFORMATION SERVICES, WALTER T MOORE JR ELEMENTARY, WILLIAM J MONTFORD III MIDDLE SCHOOL, WOODVILLE SCHOOL \$35,000 \$35,000 \$35,000 \$35,000 \$35,000 \$175,000 Sitework: Maintenence / DW

Locations AMOS P GODBY SENIOR HIGH, APALACHEE ELEMENTARY, ASTORIA PARK ELEMENTARY, AUGUSTA RAA MIDDLE, BELLE VUE MIDDLE, BLOXHAM BUILDING, BOND ELEMENTARY SCHOOL, BUCK LAKE ELEMENTARY, CANOPY OAKS ELEMENTARY, CHAIRES ELEMENTARY, CHAIRES ELEMENTARY PRE-KINDERGARTEN, CONNOR BOULEVARD TRANSPORTATION FACILITY, DEERLAKE MIDDLE, DESOTO TRAIL ELEMENTARY, DEVURN GLENN SERVICE CENTER, ELIZABETH COBB MIDDLE, FAIRVIEW MIDDLE, FOOD SERVICES FACILITY, FORT BRADEN SCHOOL (NEW), FRANK HARTSFIELD ELEMENTARY, FRANK R NIMS MIDDLE, GILCHRIST ELEMENTARY, GRETCHEN EVERHART TRAINABLE MENTALLY HANDICAP CENT, GRIFFIN MIDDLE, HAWKS RISE ELEMENTARY, HOWELL CENTER, JAMES RICKARDS SENIOR HIGH, JOHN C RILEY ELEMENTARY, KATE SULLIVAN ELEMENTARY, KILLEARN LAKES ELEMENTARY, LAWTON M CHILES SENIOR HIGH, LCSB FACILITIES, MAINTENANCE & CONSTRUCTION COMPOUND, LEON SENIOR HIGH, LEWIS M LIVELY TECHNICAL CENTER, LILLIAN RUEDIGER ELEMENTARY, LINCOLN SENIOR HIGH, LIVELY TECHNICAL COLLEGE EAST CAMPUS, MAIN TRANSPORTATION FACILITY, MEHRDAD 'PEPPER' GHAZVINI LEARNING CENTER, MICHAEL J CONLEY ELEMENTARY SCHOOL AT SOUTHWOOD, OAK RIDGE ELEMENTARY, P A C E CENTER (old), PINEVIEW ELEMENTARY, PROPERTY MANAGEMENT WAREHOUSE, R.N. GOODEN/NANCY RUSSELL CENTER AT WESSON, ROBERTS ELEMENTARY, SABAL PALM ELEMENTARY, SAIL (OLD), SCHOOL FOR ARTS AND INNOVATIVE LEARNING-SAIL (NEW), SEALEY ELEMENTARY, SPRINGWOOD ELEMENTARY, SWIFT CREEK MIDDLE, TECHNOLOGY AND INFORMATION SERVICES, WALTER T MOORE JR ELEMENTARY, WILLIAM J MONTFORD III MIDDLE SCHOOL, WOODVILLE SCHOOL

\$35,000 \$35,000 \$35,000 \$35,000 \$35,000 \$175,000 Intercoms & clocks: Maintenance / DW

Locations AMOS P GODBY SENIOR HIGH, APALACHEE ELEMENTARY, ASTORIA PARK ELEMENTARY, AUGUSTA RAA MIDDLE, BELLE VUE MIDDLE, BLOXHAM BUILDING, BOND ELEMENTARY SCHOOL, BUCK LAKE ELEMENTARY, CANOPY OAKS ELEMENTARY, CHAIRES ELEMENTARY, CHAIRES ELEMENTARY PRE-KINDERGARTEN, CONNOR BOULEVARD TRANSPORTATION FACILITY, DEERLAKE MIDDLE, DESOTO TRAIL ELEMENTARY, DEVURN GLENN SERVICE CENTER, ELIZABETH COBB MIDDLE, FAIRVIEW MIDDLE, FOOD SERVICES FACILITY, FORT BRADEN SCHOOL (NEW), FRANK HARTSFIELD ELEMENTARY, FRANK R NIMS MIDDLE, GILCHRIST ELEMENTARY, GRETCHEN EVERHART TRAINABLE MENTALLY HANDICAP CENT, GRIFFIN MIDDLE, HAWKS RISE ELEMENTARY, HOWELL CENTER, JAMES RICKARDS SENIOR HIGH, JOHN C RILEY ELEMENTARY, KATE SULLIVAN ELEMENTARY, KILLEARN LAKES ELEMENTARY, LAWTON M CHILES SENIOR HIGH, LCSB FACILITIES, MAINTENANCE & CONSTRUCTION COMPOUND, LEON SENIOR HIGH, LEWIS M LIVELY TECHNICAL CENTER, LILLIAN RUEDIGER ELEMENTARY, LINCOLN SENIOR HIGH, LIVELY TECHNICAL COLLEGE EAST CAMPUS, MAIN TRANSPORTATION FACILITY, MEHRDAD 'PEPPER' GHAZVINI LEARNING CENTER, MICHAEL J CONLEY ELEMENTARY SCHOOL AT SOUTHWOOD, OAK RIDGE ELEMENTARY, P A C E CENTER (old), PINEVIEW ELEMENTARY, PROPERTY MANAGEMENT WAREHOUSE, R.N. GOODEN/NANCY RUSSELL CENTER AT WESSON, ROBERTS ELEMENTARY, SABAL PALM ELEMENTARY, SAIL (OLD), SCHOOL FOR ARTS AND INNOVATIVE LEARNING-SAIL (NEW), SEALEY ELEMENTARY, SPRINGWOOD ELEMENTARY, SWIFT CREEK MIDDLE, TECHNOLOGY AND INFORMATION SERVICES, WALTER T MOORE JR ELEMENTARY, WILLIAM J MONTFORD III MIDDLE SCHOOL, WOODVILLE SCHOOL

\$100,000 Carpet/Flooring D/W - Facilities \$25,000 \$25,000 \$25,000 \$25,000

Locations

AMOS P GODBY SENIOR HIGH, APALACHEE ELEMENTARY, ASTORIA PARK ELEMENTARY, AUGUSTA RAA MIDDLE, BELLE VUE MIDDLE, BLOXHAM BUILDING, BOND ELEMENTARY SCHOOL, BUCK LAKE ELEMENTARY, CANOPY OAKS ELEMENTARY, CHAIRES ELEMENTARY, CHAIRES ELEMENTARY PRE-KINDERGARTEN, CONNOR BOULEVARD TRANSPORTATION FACILITY, DEERLAKE MIDDLE, DESOTO TRAIL ELEMENTARY, DEVURN GLENN SERVICE CENTER, ELIZABETH COBB MIDDLE, FAIRVIEW MIDDLE, FOOD SERVICES FACILITY, FORT BRADEN SCHOOL (NEW), FRANK HARTSFIELD ELEMENTARY, FRANK R NIMS MIDDLE, GILCHRIST ELEMENTARY, GRETCHEN EVERHART TRAINABLE MENTALLY HANDICAP CENT, GRIFFIN MIDDLE, HAWKS RISE ELEMENTARY, HOWELL CENTER, JAMES RICKARDS SENIOR HIGH, JOHN C RILEY ELEMENTARY, KATE SULLIVAN ELEMENTARY, KILLEARN LAKES ELEMENTARY, LAWTON M CHILES SENIOR HIGH, LCSB FACILITIES, MAINTENANCE & CONSTRUCTION COMPOUND, LEON SENIOR HIGH, LEWIS M LIVELY TECHNICAL CENTER, LILLIAN RUEDIGER ELEMENTARY, LINCOLN SENIOR HIGH, LIVELY TECHNICAL COLLEGE EAST CAMPUS, MAIN TRANSPORTATION FACILITY, MEHRDAD 'PEPPER' GHAZVINI LEARNING CENTER, MICHAEL J CONLEY ELEMENTARY SCHOOL AT SOUTHWOOD, OAK RIDGE ELEMENTARY, P A C E CENTER (old), PINEVIEW ELEMENTARY, PROPERTY MANAGEMENT WAREHOUSE, R.N. GOODEN/NANCY RUSSELL CENTER AT WESSON. ROBERTS ELEMENTARY, SABAL PALM ELEMENTARY, SAIL (OLD), SCHOOL FOR ARTS AND INNOVATIVE LEARNING-SAIL (NEW), SEALEY ELEMENTARY, SPRINGWOOD ELEMENTARY, SWIFT CREEK MIDDLE, TECHNOLOGY AND INFORMATION SERVICES, WALTER T MOORE JR ELEMENTARY, WILLIAM J MONTFORD III MIDDLE SCHOOL, WOODVILLE SCHOOL

Roof PM program: Maintenance / DW \$400,000 \$400,000 \$400,000 \$400,000 \$400,000 \$2,000,000

Locations

AMOS P GODBY SENIOR HIGH, APALACHEE ELEMENTARY, ASTORIA PARK ELEMENTARY, AUGUSTA RAA MIDDLE, BELLE VUE MIDDLE, BLOXHAM BUILDING, BOND ELEMENTARY SCHOOL, BUCK LAKE ELEMENTARY, CANOPY OAKS ELEMENTARY, CHAIRES ELEMENTARY, CHAIRES ELEMENTARY PRE-KINDERGARTEN, CONNOR BOULEVARD TRANSPORTATION FACILITY, DEERLAKE MIDDLE, DESOTO TRAIL ELEMENTARY, DEVURN GLENN SERVICE CENTER, ELIZABETH COBB MIDDLE, FAIRVIEW MIDDLE. FOOD SERVICES FACILITY, FORT BRADEN SCHOOL (NEW), FRANK HARTSFIELD ELEMENTARY, FRANK R NIMS MIDDLE, GILCHRIST ELEMENTARY, GRETCHEN EVERHART TRAINABLE MENTALLY HANDICAP CENT, GRIFFIN MIDDLE, HAWKS RISE ELEMENTARY, HOWELL CENTER, JAMES RICKARDS SENIOR HIGH, JOHN C RILEY ELEMENTARY, KATE SULLIVAN ELEMENTARY, KILLEARN LAKES ELEMENTARY, LAWTON M CHILES SENIOR HIGH, LCSB FACILITIES, MAINTENANCE & CONSTRUCTION COMPOUND, LEON SENIOR HIGH, LEWIS M LIVELY TECHNICAL CENTER, LILLIAN RUEDIGER ELEMENTARY, LINCOLN SENIOR HIGH, LIVELY TECHNICAL COLLEGE EAST CAMPUS, MAIN TRANSPORTATION FACILITY, MEHRDAD 'PEPPER' GHAZVINI LEARNING CENTER, MICHAEL J CONLEY ELEMENTARY SCHOOL AT SOUTHWOOD, OAK RIDGE ELEMENTARY, P A C E CENTER (old), PINEVIEW ELEMENTARY, PROPERTY MANAGEMENT WAREHOUSE, R.N. GOODEN/NANCY RUSSELL CENTER AT WESSON, ROBERTS ELEMENTARY, SABAL PALM ELEMENTARY, SAIL (OLD), SCHOOL FOR ARTS AND INNOVATIVE LEARNING-SAIL (NEW), SEALEY ELEMENTARY, SPRINGWOOD ELEMENTARY, SWIFT CREEK MIDDLE, TECHNOLOGY AND INFORMATION SERVICES, WALTER T MOORE JR ELEMENTARY, WILLIAM J MONTFORD III MIDDLE SCHOOL, WOODVILLE SCHOOL

\$0 \$75,000 \$75,000 \$75,000 \$75,000 \$300,000 Structural: Facilities / DW

Sitework: Facilities / DW

Locations	AMOS P GODBY SENIOR HIGH MIDDLE, BLOXHAM BUILDING, ELEMENTARY, CHAIRES ELEM MIDDLE, DESOTO TRAIL ELEM SERVICES FACILITY, FORT BE LEMENTARY, GRETCHEN EV HOWELL CENTER, JAMES RIC LAKES ELEMENTARY, LAWTOI SENIOR HIGH, LEWIS M LIVEL' TECHNICAL COLLEGE EAST C MICHAEL J CONLEY ELEMENT ELEMENTARY, PROPERTY MELEMENTARY, SABAL PALM E ELEMENTARY, SPRINGWOOD MOORE JR ELEMENTARY, WIL	BOND ELEMENT MENTARY PRE-KI MENTARY PRE-KI MENTARY SCHOOL ("ERHART TRAINA KARDS SENIOR I N M CHILES SENI Y TECHNICAL CE MAPUS, MAIN TE TARY SCHOOL AT INAGEMENT WAF LEMENTARY, S ELEMENTARY, S ELEMENTARY, S	ARY SCHOOL, INDERGARTEN, RINGLENN SERVINEW), FRANK HENTALLY HIGH, JOHN CRIOR HIGH, LCSEINTER, LILLIAN INANSPORTATION SOUTHWOOD, REHOUSE, R.N. ILL (OLD), SCHOOLSWIFT CREEK MENDERSTEN LEEK METER ALTER	BUCK LAKE ELE CONNOR BOUL //ICE CENTER, E IARTSFIELD EL I HANDICAP CE !!LEY ELEMENT B FACILITIES, M. RUEDIGER ELE N FACILITY, ME OAK RIDGE EL GOODEN/NANC DL FOR ARTS A IDDLE, TECHNO	EMENTARY, CANGLEVARD TRANSPELIZABETH COBBEMENTARY, FRANT, GRIFFIN MIDITARY, KATE SULL AINTENANCE & COMENTARY, LINCOMENTARY, LINCOMENTARY, PASY RUSSELL CENUND INFORMAND INFO	OPY OAKS ELEMEN ORTATION FACILIT MIDDLE, FAIRVIEV NK R NIMS MIDDLE DLE, HAWKS RISE I IVAN ELEMENTARY CONSTRUCTION CO DLN SENIOR HIGH, I' GHAZVINI LEARNI TER AT WESSON, I LEARNING-SAIL (N LEARNING-SAIL (N	ITARY, CHAIRES Y, DEERLAKE V MIDDLE, FOOD E, GILCHRIST ELEMENTARY, /, KILLEARN DMPOUND, LEON LIVELY ING CENTER, PINEVIEW ROBERTS EW), SEALEY
Fire alarm: Facilities		\$0		\$50,000		\$50,000	\$200,000
Locations	AMOS P GODBY SENIOR HIGH MIDDLE, BLOXHAM BUILDING, ELEMENTARY, CHAIRES ELEM MIDDLE, DESOTO TRAIL ELEM SERVICES FACILITY, FORT BR ELEMENTARY, GRETCHEN EV HOWELL CENTER, JAMES RIC LAKES ELEMENTARY, LAWTOL SENIOR HIGH, LEWIS M LIVEL TECHNICAL COLLEGE EAST C MICHAEL J CONLEY ELEMENT ELEMENTARY, SABAL PALM ELEMENTARY, SABAL PALM E	BOND ELEMENT MENTARY PRE-KI MENTARY, DEVUF KADEN SCHOOL (MERHART TRAINA KARDS SENIOR I N M CHILES SENI Y TECHNICAL CE MAMPUS, MAIN TE TARY SCHOOL AT LINAGEMENT WAR LEMENTARY, SA	CARY SCHOOL, INDERGARTEN, RINGLENN SERVINEW), FRANK HABLE MENTALLY HIGH, JOHN CRIOR HIGH, LCSEINTER, LILLIAN RANSPORTATION SOUTHWOOD, REHOUSE, R.N.	BUCK LAKE ELE CONNOR BOUL /ICE CENTER, E IARTSFIELD EL HANDICAP CE ELEY ELEMENT FACILITIES, M. RUEDIGER ELE N FACILITY, ME OAK RIDGE EL GOODEN/NANC OL FOR ARTS A	EMENTARY, CANGLEVARD TRANSPELIZABETH COBBEMENTARY, FRANT, GRIFFIN MIDIOARY, KATE SULL AINTENANCE & CMENTARY, LINCOCHENDAD 'PEPPER EMENTARY, PACY RUSSELL CEN.	OPY OAKS ELEMEN ORTATION FACILIT MIDDLE, FAIRVIEV NK R NIMS MIDDLE DLE, HAWKS RISE I IVAN ELEMENTARY CONSTRUCTION CO DLN SENIOR HIGH, I' GHAZVINI LEARNI TER AT WESSON, LEARNING-SAIL (N	ITARY, CHAIRES Y, DEERLAKE V MIDDLE, FOOD E, GILCHRIST ELEMENTARY, /, KILLEARN DMPOUND, LEON LIVELY ING CENTER, PINEVIEW ROBERTS EW), SEALEY
	ELEMENTARY, SPRINGWOOD	ELEMENTARY, S	WIFT CREEK M	IDDLE, TECHNO	DLOGY AND INFO	RMATION SERVICE	ES, WALTER I
Security Systems - I	MOORE JR ELEMENTARY, WIL	LIAM J MONTFOI	RD III MIDDLE \$	IDDLE, TECHNO CHOOL, WOOD \$25,000	VILLE SCHOOL	\$25,000	\$100,000
	MOORE JR ELEMENTARY, WIL	LIAM J MONTFOI \$0 H, APALACHEE EL BOND ELEMENT MENTARY, DEVUR RADEN SCHOOL (RERHART TRAINA KARDS SENIOR I N M CHILES SENI Y TECHNICAL CE RAMPUS, MAIN TE CARY SCHOOL AT INAGEMENT WAF LEMENTARY, SA ELEMENTARY, SA	RD III MIDDLE S \$25,000 EMENTARY, AS ARY SCHOOL, I NDERGARTEN, RN GLENN SERV NEW), FRANK H BLE MENTALLY HIGH, JOHN C R IOR HIGH, LCSE INTER, LILLIAN I RANSPORTATIO SOUTHWOOD, REHOUSE, R.N. IL (OLD), SCHOOL WIFT CREEK M	CHOOL, WOOD \$25,000 STORIA PARK E BUCK LAKE ELE CONNOR BOUL VICE CENTER, E HANDICAP CE LILEY ELEMENT FACILITIES, M. RUEDIGER ELE N FACILITY, ME OAK RIDGE EL GOODEN/NANC DL FOR ARTS A IDDLE, TECHNO	VILLE SCHOOL \$25,000 LEMENTARY, AU EMENTARY, CAN EVARD TRANSP ELIZABETH COBB EMENTARY, FRA NT, GRIFFIN MIDI ARY, KATE SULL AINTENANCE & C MENTARY, LINCO CHRDAD 'PEPPER EMENTARY, P A EY RUSSELL CEN IND INNOVATIVE DLOGY AND INFO	\$25,000 GUSTA RAA MIDDL DPY OAKS ELEMEN ORTATION FACILIT MIDDLE, FAIRVIEV NK R NIMS MIDDLE DLE, HAWKS RISE I IVAN ELEMENTARY CONSTRUCTION CO DLN SENIOR HIGH, '' GHAZVINI LEARNI TER AT WESSON, I LEARNING-SAIL (N	\$100,000 E, BELLE VUE ITARY, CHAIRES Y, DEERLAKE Y MIDDLE, FOOD ;, GILCHRIST ELEMENTARY, /, KILLEARN DMPOUND, LEON LIVELY ING CENTER, PINEVIEW ROBERTS EW), SEALEY
Locations	MOORE JR ELEMENTARY, WILFacilities AMOS P GODBY SENIOR HIGH MIDDLE, BLOXHAM BUILDING, ELEMENTARY, CHAIRES ELEM MIDDLE, DESOTO TRAIL ELEM MIDDLE, DESOTO TRAIL ELEM ELEMENTARY, GRETCHEN EV HOWELL CENTER, JAMES RIC LAKES ELEMENTARY, LAWTO SENIOR HIGH, LEWIS M LIVEL' TECHNICAL COLLEGE EAST C MICHAEL J CONLEY ELEMENT LEMENTARY, PROPERTY MAELEMENTARY, SABAL PALM E ELEMENTARY, SPRINGWOOD	LIAM J MONTFOI \$0 H, APALACHEE EL BOND ELEMENT MENTARY, DEVUR RADEN SCHOOL (RERHART TRAINA KARDS SENIOR I N M CHILES SENI Y TECHNICAL CE RAMPUS, MAIN TE CARY SCHOOL AT INAGEMENT WAF LEMENTARY, SA ELEMENTARY, SA	RD III MIDDLE S \$25,000 EMENTARY, AS ARY SCHOOL, I NDERGARTEN, RN GLENN SERV NEW), FRANK H BLE MENTALLY HIGH, JOHN C R IOR HIGH, LCSE INTER, LILLIAN I RANSPORTATIO SOUTHWOOD, REHOUSE, R.N. IL (OLD), SCHOO WIFT CREEK M RD III MIDDLE S	CHOOL, WOOD \$25,000 STORIA PARK E BUCK LAKE ELE CONNOR BOUL VICE CENTER, E HANDICAP CE LILEY ELEMENT FACILITIES, M. RUEDIGER ELE N FACILITY, ME OAK RIDGE EL GOODEN/NANC DL FOR ARTS A IDDLE, TECHNO	VILLE SCHOOL \$25,000 LEMENTARY, AU- EMENTARY, CANGEVARD TRANSPIBLIZABETH COBB EMENTARY, FRANT, GRIFFIN MIDIARY, KATE SULL AINTENANCE & CMENTARY, LINCOMENTARY, LINCOMENTARY, PARISHED LOOK AND INFOMILLE SCHOOL	\$25,000 GUSTA RAA MIDDL DPY OAKS ELEMEN ORTATION FACILIT MIDDLE, FAIRVIEV NK R NIMS MIDDLE DLE, HAWKS RISE I IVAN ELEMENTARY CONSTRUCTION CO DLN SENIOR HIGH, '' GHAZVINI LEARNI TER AT WESSON, I LEARNING-SAIL (N	\$100,000 E, BELLE VUE ITARY, CHAIRES Y, DEERLAKE Y MIDDLE, FOOD ;, GILCHRIST ELEMENTARY, /, KILLEARN DMPOUND, LEON LIVELY ING CENTER, PINEVIEW ROBERTS EW), SEALEY

\$100,000

\$100,000

\$100,000

\$100,000

\$400,000

\$0

AMOS P GODBY SENIOR HIGH, APALACHEE ELEMENTARY, ASTORIA PARK ELEMENTARY, AUGUSTA RAA MIDDLE, BELLE VUE MIDDLE, BLOXHAM BUILDING, BOND ELEMENTARY SCHOOL, BUCK LAKE ELEMENTARY, CANOPY OAKS ELEMENTARY, CHAIRES ELEMENTARY, CHAIRES ELEMENTARY PRE-KINDERGARTEN, CONNOR BOULEVARD TRANSPORTATION FACILITY, DEERLAKE MIDDLE, DESOTO TRAIL ELEMENTARY, DEVURN GLENN SERVICE CENTER, ELIZABETH COBB MIDDLE, FAIRVIEW MIDDLE, FOOD SERVICES FACILITY, FORT BRADEN SCHOOL (NEW), FRANK HARTSFIELD ELEMENTARY, FRANK R NIMS MIDDLE, GILCHRIST ELEMENTARY, GRETCHEN EVERHART TRAINABLE MENTALLY HANDICAP CENT, GRIFFIN MIDDLE, HAWKS RISE ÉLEMENTARY, HOWELL CENTER, JAMES RICKARDS SENIOR HIGH, JOHN C RILEY ELEMENTARY, KATE SULLIVAN ELEMENTARY, KILLEARN LAKES ELEMENTARY, LAWTON M CHILES SENIOR HIGH, LCSB FACILITIES, MAINTENANCE & CONSTRUCTION COMPOUND, LEON SENIOR HIGH, LEWIS M LIVELY TECHNICAL CENTER, LILLIAN RUEDIGER ELEMENTARY, LINCOLN SENIOR HIGH, LIVELY TECHNICAL COLLEGE EAST CAMPUS, MAIN TRANSPORTATION FACILITY, MEHRDAD 'PEPPER' GHAZVINI LEARNING CENTER, MICHAEL J CONLEY ELEMENTARY SCHOOL AT SOUTHWOOD, OAK RIDGE ELEMENTARY, P A C E CENTER (old), PINEVIEW ELEMENTARY, PROPERTY MANAGEMENT WAREHOUSE, R.N. GOODEN/NANCY RUSSELL CENTER AT WESSON, ROBERTS ELEMENTARY, SABAL PALM ELEMENTARY, SAIL (OLD), SCHOOL FOR ARTS AND INNOVATIVE LEARNING-SAIL (NEW), SEALEY ELEMENTARY, SPRINGWOOD ELEMENTARY, SWIFT CREEK MIDDLE, TECHNOLOGY AND INFORMATION SERVICES, WALTER T MOORE JR ELEMENTARY, WILLIAM J MONTFORD III MIDDLE SCHOOL, WOODVILLE SCHOOL

Asphalt/Drainage: Maintenance / DW

\$35,000

\$35,000

\$35,000

\$35,000

\$35,000

\$175,000

Locations AMOS P GODBY SENIOR HIGH, APALACHEE ELEMENTARY, ASTORIA PARK ELEMENTARY, AUGUSTA RAA MIDDLE, BELLE VUE MIDDLE, BLOXHAM BUILDING, BOND ELEMENTARY SCHOOL, BUCK LAKE ELEMENTARY, CANOPY OAKS ELEMENTARY, CHAIRES ELEMENTARY, CHAIRES ELEMENTARY PRE-KINDERGARTEN, CONNOR BOULEVARD TRANSPORTATION FACILITY, DEERLAKE MIDDLE, DESOTO TRAIL ELEMENTARY, DEVURN GLENN SERVICE CENTER, ELIZABETH COBB MIDDLE, FAIRVIEW MIDDLE, FOOD SERVICES FACILITY, FORT BRADEN SCHOOL (NEW), FRANK HARTSFIELD ELEMENTARY, FRANK R NIMS MIDDLE, GILCHRIST ELEMENTARY, GRETCHEN EVERHART TRAINABLE MENTALLY HANDICAP CENT, GRIFFIN MIDDLE, HAWKS RISE ELEMENTARY, HOWELL CENTER, JAMES RICKARDS SENIOR HIGH, JOHN C RILEY ELEMENTARY, KATE SULLIVAN ELEMENTARY, KILLEARN LAKES ELEMENTARY, LAWTON M CHILES SENIOR HIGH, LCSB FACILITIES, MAINTENANCE & CONSTRUCTION COMPOUND, LEON SENIOR HIGH, LEWIS M LIVELY TECHNICAL CENTER, LILLIAN RUEDIGER ELEMENTARY, LINCOLN SENIOR HIGH, LIVELY TECHNICAL COLLEGE EAST CAMPUS, MAIN TRANSPORTATION FACILITY, MEHRDAD 'PEPPER' GHAZVINI LEARNING CENTER, MICHAEL J CONLEY ELEMENTARY SCHOOL AT SOUTHWOOD, OAK RIDGE ELEMENTARY, P.A.C. E. CENTER (old.), PINEVIEW ELEMENTARY, PROPERTY MANAGEMENT WAREHOUSE, R.N. GOODEN/NANCY RUSSELL CENTER AT WESSON, ROBERTS ELEMENTARY, SABAL PALM ELEMENTARY, SAIL (OLD), SCHOOL FOR ARTS AND INNOVATIVE LEARNING-SAIL (NEW), SEALEY ELEMENTARY, SPRINGWOOD ELEMENTARY, SWIFT CREEK MIDDLE, TECHNOLOGY AND INFORMATION SERVICES, WALTER T MOORE JR ELEMENTARY, WILLIAM J MONTFORD III MIDDLE SCHOOL, WOODVILLE SCHOOL

Controls: Facilities / DW

\$25,000

\$25,000

\$25,000

\$25,000

\$100,000

Locations

AMOS P GODBY SENIOR HIGH, APALACHEE ELEMENTARY, ASTORIA PARK ELEMENTARY, AUGUSTA RAA MIDDLE, BELLE VUE MIDDLE, BLOXHAM BUILDING, BOND ELEMENTARY SCHOOL, BUCK LAKE ELEMENTARY, CANOPY OAKS ELEMENTARY, CHAIRES ELEMENTARY, CHAIRES ELEMENTARY PRE-KINDERGARTEN, CONNOR BOULEVARD TRANSPORTATION FACILITY, DEERLAKE MIDDLE, DESOTO TRAIL ELEMENTARY, DEVURN GLENN SERVICE CENTER, ELIZABETH COBB MIDDLE, FAIRVIEW MIDDLE, FOOD SERVICES FACILITY, FORT BRADEN SCHOOL (NEW), FRANK HARTSFIELD ELEMENTARY, FRANK R NIMS MIDDLE, GILCHRIST ELEMENTARY, GRETCHEN EVERHART TRAINABLE MENTALLY HANDICAP CENT, GRIFFIN MIDDLE, HAWKS RISE ELEMENTARY, HOWELL CENTER, JAMES RICKARDS SENIOR HIGH, JOHN C RILEY ELEMENTARY, KATE SULLIVAN ELEMENTARY, KILLEARN LAKES ELEMENTARY, LAWTON M CHILES SENIOR HIGH, LCSB FACILITIES, MAINTENANCE & CONSTRUCTION COMPOUND, LEON SENIOR HIGH, LEWIS M LIVELY TECHNICAL CENTER, LILLIAN RUEDIGER ELEMENTARY, LINCOLN SENIOR HIGH, LIVELY TECHNICAL COLLEGE EAST CAMPUS, MAIN TRANSPORTATION FACILITY, MEHRDAD 'PEPPER' GHAZVINI LEARNING CENTER, MICHAEL J CONLEY ELEMENTARY SCHOOL AT SOUTHWOOD, OAK RIDGE ELEMENTARY, P A C E CENTER (old), PINEVIEW ELEMENTARY, PROPERTY MANAGEMENT WAREHOUSE, R.N. GOODEN/NANCY RUSSELL CENTER AT WESSON, ROBERTS ELEMENTARY, SABAL PALM ELEMENTARY, SAIL (OLD), SCHOOL FOR ARTS AND INNOVATIVE LEARNING-SAIL (NEW), SEALEY ELEMENTARY, SPRINGWOOD ELEMENTARY, SWIFT CREEK MIDDLE, TECHNOLOGY AND INFORMATION SERVICES, WALTER T MOORE JR ELEMENTARY, WILLIAM J MONTFORD III MIDDLE SCHOOL, WOODVILLE SCHOOL

Security systems/Sonitrol: Maintenance / DW

\$45,000

\$45,000

\$45,000

\$45,000

\$45,000

\$225,000

Locations

AMOS P GODBY SENIOR HIGH, APALACHEE ELEMENTARY, ASTORIA PARK ELEMENTARY, AUGUSTA RAA MIDDLE, BELLE VUE MIDDLE, BLOXHAM BUILDING, BOND ELEMENTARY SCHOOL, BUCK LAKE ELEMENTARY, CANOPY OAKS ELEMENTARY, CHAIRES ELEMENTARY, CHAIRES ELEMENTARY PRE-KINDERGARTEN, CONNOR BOULEVARD TRANSPORTATION FACILITY, DEERLAKE MIDDLE, DESOTO TRAIL ELEMENTARY, DEVURN GLENN SERVICE CENTER, ELIZABETH COBB MIDDLE, FAIRVIEW MIDDLE, FOOD SERVICES FACILITY, FORT BRADEN SCHOOL (NEW), FRANK HARTSFIELD ELEMENTARY, FRANK R NIMS MIDDLE, GILCHRIST ELEMENTARY, GRETCHEN EVERHART TRAINABLE MENTALLY HANDICAP CENT, GRIFFIN MIDDLE, HAWKS RISE ELEMENTARY. HOWELL CENTER, JAMES RICKARDS SENIOR HIGH, JOHN C RILEY ELEMENTARY, KATE SULLIVAN ELEMENTARY, KILLEARN LAKES ELEMENTARY, LAWTON M CHILES SENIOR HIGH, LCSB FACILITIES, MAINTENANCE & CONSTRUCTION COMPOUND, LEON SENIOR HIGH, LEWIS M LIVELY TECHNICAL CENTER, LILLIAN RUEDIGER ELEMENTARY, LINCOLN SENIOR HIGH, LIVELY TECHNICAL COLLEGE EAST CAMPUS, MAIN TRANSPORTATION FACILITY, MEHRDAD 'PEPPER' GHAZVINI LEARNING CENTER, MICHAEL J CONLEY ELEMENTARY SCHOOL AT SOUTHWOOD, OAK RIDGE ELEMENTARY, PACECENTER (old), PINEVIEW ELEMENTARY, PROPERTY MANAGEMENT WAREHOUSE, R.N. GOODEN/NANCY RUSSELL CENTER AT WESSON, ROBERTS ELEMENTARY, SABAL PALM ELEMENTARY, SAIL (OLD), SCHOOL FOR ARTS AND INNOVATIVE LEARNING-SAIL (NEW), SEALEY ELEMENTARY, SPRINGWOOD ELEMENTARY, SWIFT CREEK MIDDLE, TECHNOLOGY AND INFORMATION SERVICES, WALTER T MOORE JR ELEMENTARY, WILLIAM J MONTFORD III MIDDLE SCHOOL, WOODVILLE SCHOOL

Structural: Maintenance / DW

\$40,000

\$40,000

\$40,000

\$40,000

\$40,000

\$200,000

Maintenance Salaries

Locations	AMOS P GODBY SENIOR HIGH MIDDLE, BLOXHAM BUILDING, ELEMENTARY, CHAIRES ELEM MIDDLE, DESOTO TRAIL ELEM SERVICES FACILITY, FORT BE ELEMENTARY, GRETCHEN EV HOWELL CENTER, JAMES RIC LAKES ELEMENTARY, LAWTOI SENIOR HIGH, LEWIS M LIVEL' TECHNICAL COLLEGE EAST C MICHAEL J CONLEY ELEMENT ELEMENTARY, PROPERTY MELEMENTARY, SABAL PALM E ELEMENTARY, SPRINGWOOD MOORE JR ELEMENTARY, WIL	BOND ELEMENTA MENTARY PRE-KIN MENTARY, DEVURI MADEN SCHOOL (N MERHART TRAINAE KARDS SENIOR H N M CHILES SENIOR Y TECHNICAL CEI AMPUS, MAIN TRA MAGEMENT WAR INAGEMENTARY, SAI ELEMENTARY, SI	ARY SCHOOL, E IDERGARTEN, IN GLENN SERV NEW), FRANK H BLE MENTALLY IIGH, JOHN C R OR HIGH, LCSB NTER, LILLIAN F ANSPORTATION SOUTHWOOD, EHOUSE, R.N. (L (OLD), SCHOOL WIFT CREEK MI	BUCK LAKE ELE CONNOR BOUL (ICE CENTER, E IARTSFIELD ELI HANDICAP CEI ILEY ELEMENT. FACILITIES, M RUEDIGER ELE N FACILITY, ME OAK RIDGE EL GOODEN/NANC DL FOR ARTS A IDDLE, TECHNO	MENTARY, CANC EVARD TRANSPO LIZABETH COBB EMENTARY, FRAI NT, GRIFFIN MIDD ARY, KATE SULLI AINTENANCE & C MENTARY, LINCO HRDAD 'PEPPER' EMENTARY, P A O Y RUSSELL CEN' ND INNOVATIVE DLOGY AND INFO	DPY OAKS ELEMENDRIATION FACILITY MIDDLE, FAIRVIEV, NK R NIMS MIDDLE DLE, HAWKS RISE VAN ELEMENTAR ONSTRUCTION CO DLN SENIOR HIGH, I GHAZVINI LEARN TER AT WESSON, LEARNING-SAIL (N	NTARY, CHAIRES Y, DEERLAKE Y, DEERLAKE Y, MIDDLE, FOOD E, GILCHRIST ELEMENTARY, Y, KILLEARN DMPOUND, LEON LIVELY ING CENTER, PINEVIEW ROBERTS IEW), SEALEY
Painting: Maintenan		\$300,000	\$300,000	\$300,000	\$300,000	\$300,000	\$1,500,000
Locations	AMOS P GODBY SENIOR HIGH MIDDLE, BLOXHAM BUILDING, ELEMENTARY, CHAIRES ELEM MIDDLE, DESOTO TRAIL ELEM SERVICES FACILITY, FORT BE ELEMENTARY, GRETCHEN EV HOWELL CENTER, JAMES RIC LAKES ELEMENTARY, LAWTO: SENIOR HIGH, LEWIS M LIVEL' TECHNICAL COLLEGE EAST C MICHAEL J CONLEY ELEMENT ELEMENTARY, PROPERTY M ELEMENTARY, SABAL PALM E ELEMENTARY, SPRINGWOOD MOORE JR ELEMENTARY, WIL	BOND ELEMENTA HENTARY PRE-KIN IENTARY, DEVURI ADEN SCHOOL (N. ARDEN SENIOR HONDOLD AND MARIE AND SCHOOL AND SCHOOL AT LEMENTARY, SAILEMENTARY, SI	ARY SCHOOL, E IDERGARTEN, N GLENN SERV NEW), FRANK H BLE MENTALLY IIGH, JOHN C R OR HIGH, LCSB NTER, LILLIAN I ANSPORTATIO SOUTHWOOD, EHOUSE, R.N. I L (OLD), SCHOO WIFT CREEK MI	BUCK LAKE ELE CONNOR BOUL (ICE CENTER, E IARTSFIELD ELI HANDICAP CEI ILEY ELEMENT. FACILITIES, M RUEDIGER ELE N FACILITY, ME OAK RIDGE EL GOODEN/NANC DL FOR ARTS A IDDLE, TECHNO	MENTARY, CANC EVARD TRANSPO LIZABETH COBB EMENTARY, FRAINT, GRIFFIN MIDD ARY, KATE SULLI AINTENANCE & C MENTARY, LINCO HRDAD 'PEPPER EMENTARY, PAO Y RUSSELL CEN' ND INNOVATIVE DLOGY AND INFO	DPY OAKS ELEMEIDRTATION FACILITY MIDDLE, FAIRVIELY DIE, HAWKS RISE VAN ELEMENTARY ONSTRUCTION CO DLN SENIOR HIGH, OGHAZVINI LEARN TER AT WESSON, LEARNING-SAIL (N	NTARY, CHAIRES Y, DEERLAKE Y DEERLAKE Y MIDDLE, FOOD E, GILCHRIST ELEMENTARY, Y, KILLEARN DMPOUND, LEON LIVELY ING CENTER, PINEVIEW ROBERTS IEW), SEALEY
Vehicles: Maintenar		\$0	\$200,000	\$200,000		\$200,000	\$800,000
Locations	AMOS P GODBY SENIOR HIGH MIDDLE, BLOXHAM BUILDING, ELEMENTARY, CHAIRES ELEM MIDDLE, DESOTO TRAIL ELEM SERVICES FACILITY, FORT BR ELEMENTARY, GRETCHEN EV HOWELL CENTER, JAMES RIC LAKES ELEMENTARY, LAWTO: SENIOR HIGH, LEWIS M LIVEL' TECHNICAL COLLEGE EAST CMICHAEL J CONLEY ELEMENT ELEMENTARY, PROPERTY MAELEMENTARY, SABAL PALM E ELEMENTARY, SPRINGWOOD MOORE JR ELEMENTARY, WILL	BOND ELEMENTA MENTARY PRE-KIN MENTARY, DEVURI MADEN SCHOOL (N MERHART TRAINAE KARDS SENIOR H N M CHILES SENIO Y TECHNICAL CEI MAPUS, MAIN TRA MAGEMENT WAR LEMENTARY, SAI ELEMENTARY, SAI ELEMENTARY, SI	ARY SCHOOL, E IDERGARTEN, N GLENN SERV NEW), FRANK H BLE MENTALLY IIGH, JOHN C R OR HIGH, LCSB NTER, LILLIAN I ANSPORTATIO SOUTHWOOD, EHOUSE, R.N. (L (OLD), SCHO(WIFT CREEK M	BUCK LAKE ELE CONNOR BOUL ICE CENTER, E IARTSFIELD ELI HANDICAP CEI ILEY ELEMENT. FACILITIES, M RUEDIGER ELE N FACILITY, ME OAK RIDGE EL GOODEN/NANC DL FOR ARTS A IDDLE, TECHNO	MENTARY, CANC EVARD TRANSPO LIZABETH COBB EMENTARY, FRAIN NT, GRIFFIN MIDE ARY, KATE SULLI AINTENANCE & C MENTARY, LINCO HRDAD 'PEPPER' EMENTARY, PAO' Y RUSSELL CEN' ND INNOVATIVE DIOGY AND INFO	DPY OAKS ELEMEIDRTATION FACILITY MIDDLE, FAIRVIEY MIDDLE, HAWKS RISE DLE, HAWKS RISE VAN ELEMENTARY ONSTRUCTION CO DLN SENIOR HIGH, GHAZVINI LEARN TER AT WESSON, LEARNING-SAIL (N	NTARY, CHAIRES Y, DEERLAKE Y, MIDDLE, FOOD E, GILCHRIST ELEMENTARY, Y, KILLEARN DMPOUND, LEON LIVELY ING CENTER, PINEVIEW ROBERTS IEW), SEALEY
Drainage/Asphalt: F		\$0	\$100,000	\$100,000	\$100,000	\$100,000	\$400,000
Locations	AMOS P GODBY SENIOR HIGH				ENTERITABLE ALLE	CLICTA DAA MIDDI	

Page 9 of 34 2/20/2024 2:52:57 PM

\$3,000,000

\$3,000,000

\$3,000,000

\$3,000,000

\$3,000,000

\$15,000,000

Locations AMOS P GODBY SENIOR HIGH, APALACHEE ELEMENTARY, ASTORIA PARK ELEMENTARY, AUGUSTA RAA MIDDLE, BELLE VUE MIDDLE, BLOXHAM BUILDING, BOND ELEMENTARY SCHOOL, BUCK LAKE ELEMENTARY, CANOPY OAKS ELEMENTARY, CHAIRES ELEMENTARY, CHAIRES ELEMENTARY PRE-KINDERGARTEN, CONNOR BOULEVARD TRANSPORTATION FACILITY, DEERLAKE MIDDLE, DESOTO TRAIL ELEMENTARY, DEVURN GLENN SERVICE CENTER, ELIZABETH COBB MIDDLE, FAIRVIEW MIDDLE, FOOD SERVICES FACILITY, FORT BRADEN SCHOOL (NEW), FRANK HARTSFIELD ELEMENTARY, FRANK R NIMS MIDDLE, GILCHRIST ELEMENTARY, GRETCHEN EVERHART TRAINABLE MENTALLY HANDICAP CENT, GRIFFIN MIDDLE, HAWKS RISE ELEMENTARY, HOWELL CENTER, JAMES RICKARDS SENIOR HIGH, JOHN C RILEY ELEMENTARY, KATE SULLIVAN ELEMENTARY, KILLEARN LAKES ELEMENTARY, LAWTON M CHILES SENIOR HIGH, LCSB FACILITIES, MAINTENANCE & CONSTRUCTION COMPOUND, LEON SENIOR HIGH, LEWIS M LIVELY TECHNICAL CENTER, LILLIAN RUEDIGER ELEMENTARY, LINCOLN SENIOR HIGH, LIVELY TECHNICAL COLLEGE EAST CAMPUS, MAIN TRANSPORTATION FACILITY, MEHRDAD 'PEPPER' GHAZVINI LEARNING CENTER, MICHAEL J CONLEY ELEMENTARY SCHOOL AT SOUTHWOOD, OAK RIDGE ELEMENTARY, P A C E CENTER (old), PINEVIEW ELEMENTARY, PROPERTY MANAGEMENT WAREHOUSE, R.N. GOODEN/NANCY RUSSELL CENTER AT WESSON, ROBERTS ELEMENTARY, SABAL PALM ELEMENTARY, SAIL (OLD), SCHOOL FOR ARTS AND INNOVATIVE LEARNING-SAIL (NEW), SEALEY ELEMENTARY, SPRINGWOOD ELEMENTARY, SWIFT CREEK MIDDLE, TECHNOLOGY AND INFORMATION SERVICES, WALTER T MOORE JR ELEMENTARY, WILLIAM J MONTFORD III MIDDLE SCHOOL, WOODVILLE SCHOOL

\$5,500,000 DW Fac Renovations \$1,500,000 \$1,000,000 \$1,000,000 \$1,000,000 \$1,000,000

Locations AMOS P GODBY SENIOR HIGH, APALACHEE ELEMENTARY, ASTORIA PARK ELEMENTARY, AUGUSTA RAA MIDDLE, BELLE VUE MIDDLE, BLOXHAM BUILDING, BOND ELEMENTARY SCHOOL, BUCK LAKE ELEMENTARY, CANOPY OAKS ELEMENTARY, CHAIRES ELEMENTARY, CHAIRES ELEMENTARY PRE-KINDERGARTEN, CONNOR BOULEVARD TRANSPORTATION FACILITY, DEERLAKE MIDDLE, DESÓTO TRAIL ELEMENTARY, DEVURN GLENN SERVICE CENTER, ELIZABETH COBB MIDDLE, FAIRVIEW MIDDLE, FOOD SERVICES FACILITY, FORT BRADEN SCHOOL (NEW), FRANK HARTSFIELD ELEMENTARY, FRANK R NIMS MIDDLE, GILCHRIST ELEMENTARY, GRETCHEN EVERHART TRAINABLE MENTALLY HANDICAP CENT, GRIFFIN MIDDLE, HAWKS RISE ELEMENTARY, HOWELL CENTER, JAMES RICKARDS SENIOR HIGH, JOHN C RILEY ELEMENTARY, KATE SULLIVAN ELEMENTARY, KILLEARN LAKES ELEMENTARY, LAWTON M CHILES SENIOR HIGH, LCSB FACILITIES, MAINTENANCE & CONSTRUCTION COMPOUND, LEON SENIOR HIGH, LEWIS M LIVELY TECHNICAL CENTER, LILLIAN RUEDIGER ELEMENTARY, LINCOLN SENIOR HIGH, LIVELY TECHNICAL COLLEGE EAST CAMPUS, MAIN TRANSPORTATION FACILITY, MEHRDAD 'PEPPER' GHAZVINI LEARNING CENTER, MICHAEL J CONLEY ELEMENTARY SCHOOL AT SOUTHWOOD, OAK RIDGE ELEMENTARY, P A C E CENTER (old), PINEVIEW ELEMENTARY, PROPERTY MANAGEMENT WAREHOUSE, R.N. GOODEN/NANCY RUSSELL CENTER AT WESSON, ROBERTS ELEMENTARY, SABAL PALM ELEMENTARY, SAIL (OLD), SCHOOL FOR ARTS AND INNOVATIVE LEARNING-SAIL (NEW), SEALEY ELEMENTARY, SPRINGWOOD ELEMENTARY, SWIFT CREEK MIDDLE, TECHNOLOGY AND INFORMATION SERVICES, WALTER T MOORE JR ELEMENTARY, WILLIAM J MONTFORD III MIDDLE SCHOOL, WOODVILLE SCHOOL

\$1,500,000 \$1,000,000 \$1,000,000 \$1,000,000 \$1,000,000 \$5,500,000 DW Fac Remodeling

AMOS P GODBY SENIOR HIGH, APALACHEE ELEMENTARY, ASTORIA PARK ELEMENTARY, AUGUSTA RAA MIDDLE, BELLE VUE MIDDLE, BLOXHAM BUILDING, BOND ELEMENTARY SCHOOL, BUCK LAKE ELEMENTARY, CANOPY OAKS ELEMENTARY, CHAIRES ELEMENTARY, CHAIRES ELEMENTARY PRE-KINDERGARTEN, CONNOR BOULEVARD TRANSPORTATION FACILITY, DEERLAKE MIDDLE, DESOTO TRAIL ELEMENTARY, DEVURN GLENN SERVICE CENTER, ELIZABETH COBB MIDDLE, FAIRVIEW MIDDLE, FOOD SERVICES FACILITY, FORT BRADEN SCHOOL (NEW), FRANK HARTSFIELD ELEMENTARY, FRANK R NIMS MIDDLE, GILCHRIST ELEMENTARY, GRETCHEN EVERHART TRAINABLE MENTALLY HANDICAP CENT, GRIFFIN MIDDLE, HAWKS RISE ELEMENTARY, HOWELL CENTER, JAMES RICKARDS SENIOR HIGH, JOHN C RILEY ELEMENTARY, KATE SULLIVAN ELEMENTARY, KILLEARN LAKES ELEMENTARY, LAWTON M CHILES SENIOR HIGH, LCSB FACILITIES, MAINTENANCE & CONSTRUCTION COMPOUND, LEON SENIOR HIGH, LEWIS M LIVELY TECHNICAL CENTER, LILLIAN RUEDIGER ELEMENTARY, LINCOLN SENIOR HIGH, LIVELY TECHNICAL COLLEGE EAST CAMPUS, MAIN TRANSPORTATION FACILITY, MEHRDAD 'PEPPER' GHAZVINI LEARNING CENTER, MICHAEL J CONLEY ELEMENTARY SCHOOL AT SOUTHWOOD, OAK RIDGE ELEMENTARY, P A C E CENTER (old), PINEVIEW ELEMENTARY, PROPERTY MANAGEMENT WAREHOUSE, R.N. GOODEN/NANCY RUSSELL CENTER AT WESSON, ROBERTS ELEMENTARY, SABAL PALM ELEMENTARY, SAIL (OLD), SCHOOL FOR ARTS AND INNOVATIVE LEARNING-SAIL (NEW), SEALEY ELEMENTARY, SPRINGWOOD ELEMENTARY, SWIFT CREEK MIDDLE, TECHNOLOGY AND INFORMATION SERVICES, WALTER T MOORE JR ELEMENTARY, WILLIAM J MONTFORD III MIDDLE SCHOOL, WOODVILLE SCHOOL

\$75,000 \$75,000 \$375,000 \$75,000 \$75,000 \$75,000 Telephone: Maintenance / DW

Locations AMOS P GODBY SENIOR HIGH, APALACHEE ELEMENTARY, ASTORIA PARK ELEMENTARY, AUGUSTA RAA MIDDLE, BELLE VUE MIDDLE, BLOXHAM BUILDING, BOND ELEMENTARY SCHOOL, BUCK LAKE ELEMENTARY, CANOPY OAKS ELEMENTARY, CHAIRES FLEMENTARY, CHAIRES ELEMENTARY PRE-KINDERGARTEN, CONNOR BOULEVARD TRANSPORTATION FACILITY, DEERLAKE MIDDLE, DESOTO TRAIL ELEMENTARY, DEVURN GLENN SERVICE CENTER, ELIZABETH COBB MIDDLE, FAIRVIEW MIDDLE, FOOD SERVICES FACILITY, FORT BRADEN SCHOOL (NEW), FRANK HARTSFIELD ELEMENTARY, FRANK R NIMS MIDDLE, GILCHRIST ELEMENTARY, GRETCHEN EVERHART TRAINABLE MENTALLY HANDICAP CENT, GRIFFIN MIDDLE, HAWKS RISE ELEMENTARY, HOWELL CENTER, JAMES RICKARDS SENIOR HIGH, JOHN C RILEY ELEMENTARY, KATE SULLIVAN ELEMENTARY, KILLEARN LAKES ELEMENTARY, LAWTON M CHILES SENIOR HIGH, LCSB FACILITIES, MAINTENANCE & CONSTRUCTION COMPOUND, LEON SENIOR HIGH, LEWIS M LIVELY TECHNICAL CENTER, LILLIAN RUEDIGER ELEMENTARY, LINCOLN SENIOR HIGH, LIVELY TECHNICAL COLLEGE EAST CAMPUS, MAIN TRANSPORTATION FACILITY, MEHRDAD 'PEPPER' GHAZVINI LEARNING CENTER, MICHAEL J CONLEY ELEMENTARY SCHOOL AT SOUTHWOOD, OAK RIDGE ELEMENTARY, P A C E CENTER (old), PINEVIEW ELEMENTARY, PROPERTY MANAGEMENT WAREHOUSE, R.N. GOODEN/NANCY RUSSELL CENTER AT WESSON, ROBERTS ELEMENTARY, SABAL PALM ELEMENTARY, SAIL (OLD), SCHOOL FOR ARTS AND INNOVATIVE LEARNING-SAIL (NEW), SEALEY ELEMENTARY, SPRINGWOOD ELEMENTARY, SWIFT CREEK MIDDLE, TECHNOLOGY AND INFORMATION SERVICES, WALTER T MOORE JR ELEMENTARY, WILLIAM J MONTFORD III MIDDLE SCHOOL, WOODVILLE SCHOOL

\$325,000 \$65,000 \$65,000 \$65,000 \$65,000 \$65,000 ADA - Maintenance

Locations	AMOS P GODBY SENIOR HIGH MIDDLE, BLOXHAM BUILDING, ELEMENTARY, CHAIRES ELEM MIDDLE, DESOTO TRAIL ELEM SERVICES FACILITY, FORT BR ELEMENTARY, GRETCHEN EV HOWELL CENTER, JAMES RIC LAKES ELEMENTARY, LAWTOI SENIOR HIGH, LEWIS M LIVEL' TECHNICAL COLLEGE EAST C MICHAEL J CONLEY ELEMENT ELEMENTARY, PROPERTY M E ELEMENTARY, SABAL PALM E ELEMENTARY, SPRINGWOOD MOORE JR ELEMENTARY, WIL	BOND ELEMENT MENTARY PRE-KI MENTARY, DEVUP MADEN SCHOOL ("ERHART TRAINA" KARDS SENIOR N M CHILES SEN Y TECHNICAL CE MAPUS, MAIN TE TARY SCHOOL AT INAGEMENT WAI LEMENTARY, SA ELEMENTARY, S ELEMENTARY, S	TARY SCHOOL, NDERGARTEN, RN GLENN SERV, NEW), FRANK HABLE MENTALLY HIGH, JOHN C FIOR HIGH, LCSENTER, LILLIAN RANSPORTATIOF SOUTHWOOD ROUD), SCHOOW WIFT CREEK M	BUCK LAKE ELE CONNOR BOUL //CE CENTER, E ARTSFIELD ELI / HANDICAP CE RILEY ELEMENT B FACILITIES, M. RUEDIGER ELE IN FACILITY, ME I, OAK RIDGE EL GOODEN/NANC OL FOR ARTS A IIDDLE, TECHNO	EMENTARY, CAN LEVARD TRANSP ELIZABETH COBE EMENTARY, FRA NT, GRIFFIN MID ARY, KATE SULL AINTENANCE & (MENTARY, LINC HRDAD 'PEPPEF EMENTARY, P A CY RUSSELL CEN LIND INNOVATIVE DLOGY AND INFO	OPY OAKS ELEME OPY OAKS ELEME OPTATION FACILI IN MIDDLE, FAIRVIE INK R NIMS MIDDLE, HAWKS RISE IVAN ELEMENTAF CONSTRUCTION COLN SENIOR HIGH R' GHAZVINI LEARI ITER AT WESSON LEARNING-SAIL (EARNING-SAIL (EOR)	ENTARY, CHAIRES TY, DEERLAKE W MIDDLE, FOOD E, GILCHRIST ELEMENTARY, RY, KILLEARN OMPOUND, LEON I, LIVELY NING CENTER, I, PINEVIEW I, ROBERTS NEW), SEALEY
	dates: Maintenance / DW	\$100,000			· · ·		
Locations	AMOS P GODBY SENIOR HIGH MIDDLE, BLOXHAM BUILDING, ELEMENTARY, CHAIRES ELEM MIDDLE, DESOTO TRAIL ELEM SERVICES FACILITY, FORT BR ELEMENTARY, GRETCHEN EV HOWELL CENTER, JAMES RIC LAKES ELEMENTARY, LAWTOI SENIOR HIGH, LEWIS M LIVELY TECHNICAL COLLEGE EAST C MICHAEL J CONLEY ELEMENT ELEMENTARY, PROPERTY MA ELEMENTARY, SABAL PALM E ELEMENTARY, SPRINGWOOD MOORE JR ELEMENTARY, WIL	BOND ELEMENT MENTARY, PRE-KI MENTARY, DEVUF KADEN SCHOOL (FERHART TRAINA KARDS SENIOR N M CHILES SEN Y TECHNICAL CE MAPUS, MAIN TE FARY SCHOOL AT LANGEMENT WAI LEMENTARY, SA ELEMENTARY, SA	TARY SCHOOL, NDERGARTEN, RN GLENN SERV, FRANK HABLE MENTALLY HIGH, JOHN C FIOR HIGH, LCSENTER, LILLIAN RANSPORTATIC IT SOUTHWOOD REHOUSE, R.N. IIL (OLD), SCHOSWIFT CREEK M	BUCK LAKE ELE CONNOR BOUL /ICE CENTER, E / HANDICAP CE RILEY ELEMENT B FACILITIES, M. RUEDIGER ELE IN FACILITY, ME , OAK RIDGE EL GOODEN/NANC OL FOR ARTS A IIDDLE, TECHNO	EMENTARY, CAN LEVARD TRANSP ELIZABETH COBE EMENTARY, FRA NT, GRIFFIN MID ARY, KATE SULL AINTENANCE & (MENTARY, LINC CHRDAD 'PEPPEF EMENTARY, P A CY RUSSELL CEN IND INNOVATIVE DLOGY AND INFO	OPY OAKS ELEME OPY OAKS ELEME OPTATION FACILI IN MIDDLE, FAIRVIE LIVAN ELEMENTAF CONSTRUCTION COLN SENIOR HIGH C E CENTER (old) ITER AT WESSON LEARNING-SAIL (I	ENTARY, CHAIRES TY, DEERLAKE W MIDDLE, FOOD E, GILCHRIST ELEMENTARY, RY, KILLEARN COMPOUND, LEON I, LIVELY VING CENTER, I, PINEVIEW I, ROBERTS NEW), SEALEY
Athletic Tracks & Co	ourts D/W - Facilities	\$0	\$50,000	\$50,000	\$50,000	\$50,000	\$200,000
Locations	AMOS P GODBY SENIOR HIGH MIDDLE, BLOXHAM BUILDING, ELEMENTARY, CHAIRES ELEM MIDDLE, DESOTO TRAIL ELEM SERVICES FACILITY, FORT BR ELEMENTARY, GRETCHEN EV HOWELL CENTER, JAMES RIC LAKES ELEMENTARY, LAWTOI SENIOR HIGH, LEWIS M LIVEL' TECHNICAL COLLEGE EAST C MICHAEL J CONLEY ELEMENT ELEMENTARY, PROPERTY MA ELEMENTARY, SABAL PALM E ELEMENTARY, SPRINGWOOD MOORE JR ELEMENTARY, WIL	BOND ELEMENT MENTARY PRE-KI MENTARY, DEVUF RADEN SCHOOL ("ERHART TRAINA" KARDS SENIOR N M CHILES SEN Y TECHNICAL CE "AMPUS, MAIN TE "ARY SCHOOL AT INAGEMENT WAF LEMENTARY, S ELEMENTARY, S ELEMENTARY, S	TARY SCHOOL, NDERGARTEN, RN GLENN SERV, NEW), FRANK HABLLY HIGH, JOHN CFIOR HIGH, LCSENTER, LILLIAN RANSPORTATIOF SOUTHWOOD ROUD), SCHOOWIFT CREEK M	BUCK LAKE ELE CONNOR BOUL //CE CENTER, E ARTSFIELD EL / HANDICAP CE RILEY ELEMENT B FACILITIES, M. RUEDIGER ELE IN FACILITY, ME I, OAK RIDGE EL GOODEN/NANC OL FOR ARTS A IIDDLE, TECHNO	EMENTARY, CAN- EVARD TRANSP ELIZABETH COBE EMENTARY, FRA NT, GRIFFIN MID ARY, KATE SULL AINTENANCE & (MENTARY, LINCO HRDAD 'PEPPEF EMENTARY, P A CY RUSSELL CEN IND INNOVATIVE DLOGY AND INFO	OPY OAKS ELEME OPTATION FACILI IS MIDDLE, FAIRVIE INK R NIMS MIDDL DLE, HAWKS RISE IVAN ELEMENTAR CONSTRUCTION COLN SENIOR HIGH RIGH (old), ITER AT WESSON, LEARNING-SAIL (IEARNING-SAIL (IEARNING-SAIL)	ENTARY, CHAIRES TY, DEERLAKE W MIDDLE, FOOD E, GILCHRIST ELEMENTARY, EY, KILLEARN OMPOUND, LEON I, LIVELY WING CENTER, PINEVIEW ROBERTS NEW), SEALEY
Furniture Fixture &	Equipment: Maintenance / DW	\$120,000	\$120,000	\$120,000	\$120,000	\$120,000	\$600,000
Locations	AMOS P GODBY SENIOR HIGH MIDDLE, BLOXHAM BUILDING, ELEMENTARY, CHAIRES ELEM MIDDLE, DESOTO TRAIL ELEM SERVICES FACILITY, FORT BR ELEMENTARY, GRETCHEN EV HOWELL CENTER, JAMES RIC LAKES ELEMENTARY, LAWTOI SENIOR HIGH, LEWIS M LIVEL' TECHNICAL COLLEGE EAST C MICHAEL J CONLEY ELEMENT ELEMENTARY, PROPERTY MA ELEMENTARY, SABAL PALM E ELEMENTARY, SPRINGWOOD MOORE JR ELEMENTARY, WIL	BOND ELEMENT MENTARY, PRE-KI IENTARY, DEVUF ADEN SCHOOL (ERHART TRAINA KARDS SENIOR N M CHILES SEN Y TECHNICAL CE AMPUS, MAIN TE TARY SCHOOL AT INAGEMENT WAF LEMENTARY, S ELEMENTARY, S ELEMENTARY, S	TARY SCHOOL, NDERGARTEN, RN GLENN SERVEN, FRANK HABLE MENTALLY HIGH, JOHN CFIOR HIGH, LCSENTER, LILLIAN RANSPORTATION FROUSE, R.N. IL (OLD), SCHOOL WIFT CREEK M	BUCK LAKE ELE CONNOR BOUL /ICE CENTER, E / HANDICAP CE RILEY ELEMENT B FACILITIES, M. RUEDIGER ELE IN FACILITY, ME , OAK RIDGE EL GOODEN/NANC OL FOR ARTS A IIDDLE, TECHNO	EMENTARY, CAN- LEVARD TRANSPELIZABETH COBE EMENTARY, FRA NT, GRIFFIN MID ARY, KATE SULL AINTENANCE & C MENTARY, LINCO CHRDAD 'PEPPEF EMENTARY, P A CY RUSSELL CEN ND INNOVATIVE DLOGY AND INFO	OPY OAKS ELEME ORTATION FACILI IS MIDDLE, FAIRVIE INK R NIMS MIDDLE HAWKS RISE IVAN ELEMENTAR CONSTRUCTION COLN SENIOR HIGH RY GHAZVINI LEARNITER AT WESSON, LEARNING-SAIL (IEARNING-SAIL (IEARNING-SAIL)	INTARY, CHAIRES TY, DEERLAKE W MIDDLE, FOOD E, GILCHRIST ELEMENTARY, Y, KILLEARN OMPOUND, LEON , LIVELY VING CENTER, PINEVIEW ROBERTS NEW), SEALEY
Safety to Life - Fac	Site of Laboratory with	\$0	T	r	r	\$100,000	\$400,000

Page 11 of 34 2/20/2024 2:52:57 PM

Locations AMOS P GODBY SENIOR HIGH, APALACHEE ELEMENTARY, ASTORIA PARK ELEMENTARY, AUGUSTA RAA MIDDLE, BELLE VUE MIDDLE, BLOXHAM BUILDING, BOND ELEMENTARY SCHOOL, BUCK LAKE ELEMENTARY, CANOPY OAKS ELEMENTARY, CHAIRES ELEMENTARY, CHAIRES ELEMENTARY PRE-KINDERGARTEN, CONNOR BOULEVARD TRANSPORTATION FACILITY, DEERLAKE MIDDLE, DESOTO TRAIL ELEMENTARY, DEVURN GLENN SERVICE CENTER, ELIZABETH COBB MIDDLE, FAIRVIEW MIDDLE, FOOD SERVICES FACILITY, FORT BRADEN SCHOOL (NEW), FRANK HARTSFIELD ELEMENTARY, FRANK R NIMS MIDDLE, GILCHRIST ELEMENTARY, GRETCHEN EVERHART TRAINABLE MENTALLY HANDICAP CENT, GRIFFIN MIDDLE, HAWKS RISE ELEMENTARY, HOWELL CENTER, JAMES RICKARDS SENIOR HIGH, JOHN C RILEY ELEMENTARY, KATE SULLIVAN ELEMENTARY, KILLEARN LAKES ELEMENTARY, LAWTON M CHILES SENIOR HIGH, LCSB FACILITIES, MAINTENANCE & CONSTRUCTION COMPOUND, LEON SENIOR HIGH, LEWIS M LIVELY TECHNICAL CENTER, LILLIAN RUEDIGER ELEMENTARY, LINCOLN SENIOR HIGH, LIVELY TECHNICAL COLLEGE EAST CAMPUS, MAIN TRANSPORTATION FACILITY, MEHRDAD 'PEPPER' GHAZVINI LEARNING CENTER, MICHAEL J CONLEY ELEMENTARY SCHOOL AT SOUTHWOOD, OAK RIDGE ELEMENTARY, P A C E CENTER (old), PINEVIEW ELEMENTARY, PROPERTY MANAGEMENT WAREHOUSE, R.N. GOODEN/NANCY RUSSELL CENTER AT WESSON, ROBERTS ELEMENTARY, SABAL PALM ELEMENTARY, SAIL (OLD), SCHOOL FOR ARTS AND INNOVATIVE LEARNING-SAIL (NEW), SEALEY ELEMENTARY, SPRINGWOOD ELEMENTARY, SWIFT CREEK MIDDLE, TECHNOLOGY AND INFORMATION SERVICES, WALTER T MOORE JR ELEMENTARY, WILLIAM J MONTFORD III MIDDLE SCHOOL, WOODVILLE SCHOOL

D/W Locks - Maintenance \$35,000 \$35,000 \$35,000 \$35,000 \$35,000 \$175,000

Locations AMOS P GODBY SENIOR HIGH, APALACHEE ELEMENTARY, ASTORIA PARK ELEMENTARY, AUGUSTA RAA MIDDLE, BELLE VUE MIDDLE, BLOXHAM BUILDING, BOND ELEMENTARY SCHOOL, BUCK LAKE ELEMENTARY, CANOPY OAKS ELEMENTARY, CHAIRES ELEMENTARY, CHAIRES ELEMENTARY PRE-KINDERGARTEN, CONNOR BOULEVARD TRANSPORTATION FACILITY, DEERLAKE MIDDLE, DESOTO TRAIL ELEMENTARY, DEVURN GLENN SERVICE CENTER, ELIZABETH COBB MIDDLE, FAIRVIEW MIDDLE, FOOD SERVICES FACILITY, FORT BRADEN SCHOOL (NEW), FRANK HARTSFIELD ELEMENTARY, FRANK R NIMS MIDDLE, GILCHRIST ELEMENTARY, GRETCHEN EVERHART TRAINABLE MENTALLY HANDICAP CENT, GRIFFIN MIDDLE, HAWKS RISE ELEMENTARY, HOWELL CENTER, JAMES RICKARDS SENIOR HIGH, JOHN C RILEY ELEMENTARY, KATE SULLIVAN ELEMENTARY, KILLEARN LAKES ELEMENTARY, LAWTON M CHILES SENIOR HIGH, LCSB FACILITIES, MAINTENANCE & CONSTRUCTION COMPOUND, LEON SENIOR HIGH, LEWIS M LIVELY TECHNICAL CENTER, LILLIAN RUEDIGER ELEMENTARY, LINCOLN SENIOR HIGH, LIVELY TECHNICAL COLLEGE EAST CAMPUS, MAIN TRANSPORTATION FACILITY, MEHRDAD 'PEPPER' GHAZVINI LEARNING CENTER, MICHAEL J CONLEY ELEMENTARY SCHOOL AT SOUTHWOOD, OAK RIDGE ELEMENTARY, P A C E CENTER (old), PINEVIEW ELEMENTARY, PROPERTY MANAGEMENT WAREHOUSE, R.N. GOODEN/NANCY RUSSELL CENTER AT WESSON, ROBERTS ELEMENTARY, SABAL PALM ELEMENTARY, SAIL (OLD), SCHOOL FOR ARTS AND INNOVATIVE LEARNING-SAIL (NEW), SEALEY ELEMENTARY, SPRINGWOOD ELEMENTARY, SWIFT CREEK MIDDLE, TECHNOLOGY AND INFORMATION SERVICES, WALTER T MOORE JR ELEMENTARY, WILLIAM J MONTFORD III MIDDLE SCHOOL, WOODVILLE SCHOOL

\$125,000 \$125,000 \$125,000 \$125,000 \$500,000 Roofs: Facilities / DW

Locations AMOS P GODBY SENIOR HIGH, APALACHEE ELEMENTARY, ASTORIA PARK ELEMENTARY, AUGUSTA RAA MIDDLE, BELLE VUE MIDDLE, BLOXHAM BUILDING, BOND ELEMENTARY SCHOOL, BUCK LAKE ELEMENTARY, CANOPY OAKS ELEMENTARY, CHAIRES ELEMENTARY, CHAIRES ELEMENTARY PRE-KINDERGARTEN, CONNOR BOULEVARD TRANSPORTATION FACILITY, DEERLAKE MIDDLE, DESOTO TRAIL ELEMENTARY, DEVURN GLENN SERVICE CENTER, ELIZABETH COBB MIDDLE, FAIRVIEW MIDDLE, FOOD SERVICES FACILITY, FORT BRADEN SCHOOL (NEW), FRANK HARTSFIELD ELEMENTARY, FRANK R NIMS MIDDLE, GILCHRIST ELEMENTARY, GRETCHEN EVERHART TRAINABLE MENTALLY HANDICAP CENT, GRIFFIN MIDDLE, HAWKS RISE ELEMENTARY, HOWELL CENTER, JAMES RICKARDS SENIOR HIGH, JOHN C RILEY ELEMENTARY, KATE SULLIVAN ELEMENTARY, KILLEARN LAKES ELEMENTARY, LAWTON M CHILES SENIOR HIGH, LCSB FACILITIES, MAINTENANCE & CONSTRUCTION COMPOUND, LEON SENIOR HIGH, LEWIS M LIVELY TECHNICAL CENTER, LILLIAN RUEDIGER ELEMENTARY, LINCOLN SENIOR HIGH, LIVELY TECHNICAL COLLEGE EAST CAMPUS, MAIN TRANSPORTATION FACILITY, MEHRDAD 'PEPPER' GHAZVINI LEARNING CENTER, MICHAEL J CONLEY ELEMENTARY SCHOOL AT SOUTHWOOD, OAK RIDGE ELEMENTARY, PACE CENTER (old), PINEVIEW ELEMENTARY, PROPERTY MANAGEMENT WAREHOUSE, R.N. GOODEN/NANCY RUSSELL CENTER AT WESSON, ROBERTS ELEMENTARY, SABAL PALM ELEMENTARY, SAIL (OLD), SCHOOL FOR ARTS AND INNOVATIVE LEARNING-SAIL (NEW), SEALEY ELEMENTARY, SPRINGWOOD ELEMENTARY, SWIFT CREEK MIDDLE, TECHNOLOGY AND INFORMATION SERVICES, WALTER T MOORE JR ELEMENTARY, WILLIAM J MONTFORD III MIDDLE SCHOOL, WOODVILLE SCHOOL

\$500,000 \$100,000 \$100,000 \$100,000 \$100,000 \$100,000 Electrical D/W - Maintenance

Locations AMOS P GODBY SENIOR HIGH, APALACHEE ELEMENTARY, ASTORIA PARK ELEMENTARY, AUGUSTA RAA MIDDLE, BELLE VUE MIDDLE, BLOXHAM BUILDING, BOND ELEMENTARY SCHOOL, BUCK LAKE ELEMENTARY, CANOPY OAKS ELEMENTARY, CHAIRES ELEMENTARY, CHAIRES ELEMENTARY PRE-KINDERGARTEN, CONNOR BOULEVARD TRANSPORTATION FACILITY, DEERLAKE MIDDLE, DESOTO TRAIL ELEMENTARY, DEVURN GLENN SERVICE CENTER, ELIZABETH COBB MIDDLE, FAIRVIEW MIDDLE, FOOD SERVICES FACILITY, FORT BRADEN SCHOOL (NEW), FRANK HARTSFIELD ELEMENTARY, FRANK R NIMS MIDDLE, GILCHRIST ELEMENTARY, GRETCHEN EVERHART TRAINABLE MENTALLY HANDICAP CENT, GRIFFIN MIDDLE, HAWKS RISE ELEMENTARY, HOWELL CENTER, JAMES RICKARDS SENIOR HIGH, JOHN C RILEY ELEMENTARY, KATE SULLIVAN ELEMENTARY, KILLEARN LAKES ELEMENTARY, LAWTON M CHILES SENIOR HIGH, LCSB FACILITIES, MAINTENANCE & CONSTRUCTION COMPOUND, LEON SENIOR HIGH, LEWIS M LIVELY TECHNICAL CENTER, LILLIAN RUEDIGER ELEMENTARY, LINCOLN SENIOR HIGH, LIVELY TECHNICAL COLLEGE EAST CAMPUS, MAIN TRANSPORTATION FACILITY, MEHRDAD 'PEPPER' GHAZVINI LEARNING CENTER, MICHAEL J CONLEY ELEMENTARY SCHOOL AT SOUTHWOOD, OAK RIDGE ELEMENTARY, P A C E CENTER (old), PINEVIEW ELEMENTARY, PROPERTY MANAGEMENT WAREHOUSE, R.N. GOODEN/NANCY RUSSELL CENTER AT WESSON, ROBERTS ELEMENTARY, SABAL PALM ELEMENTARY, SAIL (OLD), SCHOOL FOR ARTS AND INNOVATIVE LEARNING-SAIL (NEW), SEALEY ELEMENTARY, SPRINGWOOD ELEMENTARY, SWIFT CREEK MIDDLE, TECHNOLOGY AND INFORMATION SERVICES. WALTER T MOORE JR ELEMENTARY, WILLIAM J MONTFORD III MIDDLE SCHOOL, WOODVILLE SCHOOL

\$200,000 \$0 \$200,000 \$200,000 \$200,000 \$800,000 Relocatables: Facilities / DW

Locations	AMOS P GODBY SENIOR HIGH MIDDLE, BLOXHAM BUILDING, ELEMENTARY, CHAIRES ELEM MIDDLE, DESOTO TRAIL ELEM MIDDLE, DESOTO TRAIL ELEM MIDDLE, DESOTO TRAIL ELEMENTARY, GRETCHEN EV HOWELL CENTER, JAMES RIC LAKES ELEMENTARY, LAWTO SENIOR HIGH, LEWIS M LIVEL' TECHNICAL COLLEGE EAST C MICHAEL J CONLEY ELEMENT TELEMENTARY, PROPERTY MA ELEMENTARY, SABAL PALM E ELEMENTARY, SPRINGWOOD MOORE JR ELEMENTARY, WIL	BOND ELEMENT MENTARY, DEVUF RADEN SCHOOL (ERHART TRAINA KARDS SENIOR N M CHILES SEN Y TECHNICAL CE MAMPUS, MAIN TE FARY SCHOOL AT WAGEMENT WAF LEMENTARY, SA ELEMENTARY, SA	ARY SCHOOL, NDERGARTEN, RN GLENN SERVINEW), FRANK HABLE MENTALLY HIGH, JOHN C FOR HIGH, LCSENTER, LILLIAN RANSPORTATION T SOUTHWOOD, REHOUSE, R.N. JL (OLD), SCHOOW WIFT CREEK M	BUCK LAKE ELE CONNOR BOUL VICE CENTER, E HARTSFIELD EL HANDICAP CE RILEY ELEMENT B FACILITIES, M RUEDIGER ELE IN FACILITY, ME OAK RIDGE EL GOODEN/NANC OL FOR ARTS A HIDDLE, TECHNO	EMENTARY, CAN- LEVARD TRANSPELIZABETH COBE EMENTARY, FRA NT, GRIFFIN MID ARY, KATE SULL AINTENANCE & (MENTARY, LINCO CHRDAD 'PEPPEF EMENTARY, P A CY RUSSELL CEN ND INNOVATIVE DLOGY AND INFO	OPY OAKS ELEME ORTATION FACILI IS MIDDLE, FAIRVIE INK R NIMS MIDDLE HAWKS RISE IVAN ELEMENTAF CONSTRUCTION COLN SENIOR HIGH RY GHAZVINI LEARI ITER AT WESSON, LEARNING-SAIL (I	INTARY, CHAIRES TY, DEERLAKE W MIDDLE, FOOD E, GILCHRIST ELEMENTARY, Y, KILLEARN OMPOUND, LEON , LIVELY VING CENTER, PINEVIEW ROBERTS NEW), SEALEY
DW Fac Fire Alarm/	Safety to Life - Maint.	\$1,925,000	\$428,993	\$428,993	\$428,993	\$428,993	\$3,640,972
Locations	AMOS P GODBY SENIOR HIGH MIDDLE, BLOXHAM BUILDING, ELEMENTARY, CHAIRES ELEM MIDDLE, DESOTO TRAIL ELEM SERVICES FACILITY, FORT BR ELEMENTARY, GRETCHEN EV HOWELL CENTER, JAMES RIC LAKES ELEMENTARY, LAWTO SENIOR HIGH, LEWIS M LIVEL' TECHNICAL COLLEGE EAST C MICHAEL J CONLEY ELEMENT ARY, PROPERTY MA ELEMENTARY, SABAL PALM E ELEMENTARY, SPRINGWOOD MOORE JR ELEMENTARY, WIL	BOND ELEMENT MENTARY PRE-KI MENTARY, DEVUF RADEN SCHOOL ("ERHART TRAINA" KARDS SENIOR N M CHILES SEN Y TECHNICAL CE MAMPUS, MAIN TE TARY SCHOOL AT INAGEMENT WAF LEMENTARY, S ELEMENTARY, S ELEMENTARY, S	TARY SCHOOL, NDERGARTEN, RN GLENN SERVEN, FRANK HABLE MENTALLY HIGH, JOHN C FIOR HIGH, LCSENTER, LILLIAN RANSPORTATIOF SOUTHWOOD, REHOUSE, R.N. JL (OLD), SCHOOLSWIFT CREEK M	BUCK LAKE ELE CONNOR BOUL VICE CENTER, E ARTSFIELD EL 'HANDICAP CE RILEY ELEMENT B FACILITIES, M RUEDIGER ELE IN FACILITY, ME OAK RIDGE EL GOODEN/NANC OL FOR ARTS A HIDDLE, TECHNO	EMENTARY, CAN- LEVARD TRANSP ELIZABETH COBE EMENTARY, FRA NT, GRIFFIN MID ARY, KATE SULL AINTENANCE & (MENTARY, LINCO HRDAD 'PEPPEF EMENTARY, P A CY RUSSELL CEN ND INNOVATIVE DLOGY AND INFO	OPY OAKS ELEME ORTATION FACILI IS MIDDLE, FAIRVIE INK R NIMS MIDDL DLE, HAWKS RISE IVAN ELEMENTAF CONSTRUCTION COLN SENIOR HIGH R'GHAZVINI LEARI (OID) LEARNING-SAIL (LEARNING-SAIL (LEARNING-SAIL (LEARNING-SAIL (LEARNING-SAIL)	NTARY, CHAIRES TY, DEERLAKE W MIDDLE, FOOD E, GILCHRIST ELEMENTARY, Y, KILLEARN OMPOUND, LEON I, LIVELY NING CENTER, PINEVIEW ROBERTS NEW), SEALEY CES, WALTER T
Preventative Mainte	nance - Maint.	\$500,000	\$500,000	\$500,000	\$500,000	\$500,000	\$2,500,000
Locations	AMOS P GODBY SENIOR HIGH MIDDLE, BLOXHAM BUILDING, ELEMENTARY, CHAIRES ELEM MIDDLE, DESOTO TRAIL ELEM SERVICES FACILITY, FORT BELEMENTARY, GRETCHEN EV HOWELL CENTER, JAMES RIC LAKES ELEMENTARY, LAWTOI SENIOR HIGH, LEWIS M LIVEL' TECHNICAL COLLEGE EAST C MICHAEL J CONLEY ELEMENT TELEMENTARY, PROPERTY MA ELEMENTARY, SABAL PALM E ELEMENTARY, SPRINGWOOD MOORE JR ELEMENTARY, WIL	BOND ELEMENT MENTARY, PRE-KI MENTARY, DEVUF RADEN SCHOOL (ERHART TRAINA KARDS SENIOR N M CHILES SEN Y TECHNICAL CE MAMPUS, MAIN TE TARY SCHOOL AT MAGEMENT WAF LEMENTARY, SA ELEMENTARY, S LIAM J MONTFO	TARY SCHOOL, NDERGARTEN, RN GLENN SERVINEW), FRANK HAGH, JOHN C FIOR HIGH, LCSENTER, LILLIAN RANSPORTATION SOUTHWOOD, REHOUSE, R.N. IL (OLD), SCHOOWN IL MIDDLE S	BUCK LAKE ELE CONNOR BOUL /ICE CENTER, E / HANDICAP CE RILEY ELEMENT B FACILITIES, M RUEDIGER ELE IN FACILITY, ME , OAK RIDGE EL GOODEN/NANC OL FOR ARTS A IIDDLE, TECHNO CHOOL, WOOD	EMENTARY, CAN- LEVARD TRANSPELIZABETH COBE EMENTARY, FRA NT, GRIFFIN MID ARY, KATE SULL AINTENANCE & C MENTARY, LINCO HENDAD 'PEPPER EMENTARY, P A TY RUSSELL CEN ND INNOVATIVE DLOGY AND INFO VILLE SCHOOL	OPY OAKS ELEME ORTATION FACILI IS MIDDLE, FAIRVIE INK R NIMS MIDDL DLE, HAWKS RISE IVAN ELEMENTAR CONSTRUCTION COLN SENIOR HIGH C E CENTER (old), ITER AT WESSON, LEARNING-SAIL (IDRMATION SERVICE OR CONTACT ON SERVICE OR CONTACT ON THE CONTACT ON	NTARY, CHAIRES TY, DEERLAKE W MIDDLE, FOOD E, GILCHRIST ELEMENTARY, Y, KILLEARN OMPOUND, LEON , LIVELY WING CENTER, PINEVIEW ROBERTS NEW), SEALEY ES, WALTER T
Environmental Man	dates - Code Dept	\$250,000	\$100,000	\$100,000	\$100,000	\$100,000	\$650,000
Locations	AMOS P GODBY SENIOR HIGH MIDDLE, BLOXHAM BUILDING, ELEMENTARY, CHAIRES ELEM MIDDLE, DESOTO TRAIL ELEM SERVICES FACILITY, FORT BR ELEMENTARY, GRETCHEN EV HOWELL CENTER, JAMES RIC LAKES ELEMENTARY, LAWTO SENIOR HIGH, LEWIS M LIVEL' TECHNICAL COLLEGE EAST C MICHAEL J CONLEY ELEMENT ELEMENTARY, PROPERTY MA ELEMENTARY, SABAL PALM E ELEMENTARY, SPRINGWOOD MOORE JR ELEMENTARY, WIL	BOND ELEMENT MENTARY, PRE-KI IENTARY, DEVUF RADEN SCHOOL (ERHART TRAINA KARDS SENIOR I N M CHILES SEN Y TECHNICAL CE AMPUS, MAIN TF TARY SCHOOL AT INAGEMENT WAR LEMENTARY, SA ELEMENTARY, SA	TARY SCHOOL, INDERGARTEN, RN GLENN SERVEN, FRANK FALLEN, JOHN CFOR HIGH, LCSENTER, LILLIAN RANSPORTATION SOUTHWOOD, REHOUSE, R.N. IL (OLD), SCHOOLSWIFT CREEK MENDER REKOLD, SCHOOLSWIFT CREEK REKOLD, SCHOOLSWIFT CREEK REKOLD, SCHOOLSWIFT CREEK REKOLD, SCHOOLSWIFT C	BUCK LAKE ELE CONNOR BOUL /ICE CENTER, E / HANDICAP CE RILEY ELEMENT B FACILITIES, M. RUEDIGER ELE N FACILITY, ME , OAK RIDGE EL GOODEN/NANC OL FOR ARTS A IDDLE, TECHNO	EMENTARY, CANI LEVARD TRANSP ELIZABETH COBB EMENTARY, FRA NT, GRIFFIN MIDI ARY, KATE SULL AINTENANCE & C MENTARY, LINCO CHRDAD PEPPER EMENTARY, P A EMENTARY, P A EMENTARY P A USSELL CEN ND INNOVATIVE DLOGY AND INFO	OPY OAKS ELEME ORTATION FACILI' MIDDLE, FAIRVIE NK R NIMS MIDDL DLE, HAWKS RISE IVAN ELEMENTAR CONSTRUCTION C DLN SENIOR HIGH R' GHAZVINI LEARN C E CENTER (old), ITER AT WESSON, LEARNING-SAIL (f	NTARY, CHAIRES TY, DEERLAKE W MIDDLE, FOOD E, GILCHRIST ELEMENTARY, Y, KILLEARN OMPOUND, LEON , LIVELY SING CENTER, PINEVIEW ROBERTS NEW), SEALEY
Safety-To-Life Asbe	stos - Code Dept	\$0	\$100,000	\$100,000	\$100,000	\$100,000	\$400,000

Page 13 of 34 2/20/2024 2:52:57 PM

Lo	ca	tı	0	n	
LO	ca	LI	o	n	٩

S AMOS P GODBY SENIOR HIGH, APALACHEE ELEMENTARY, ASTORIA PARK ELEMENTARY, AUGUSTA RAA MIDDLE, BELLE VUE MIDDLE, BLOXHAM BUILDING, BOND ELEMENTARY SCHOOL, BUCK LAKE ELEMENTARY, CANOPY OAKS ELEMENTARY, CHAIRES ELEMENTARY, CHAIRES ELEMENTARY PRE-KINDERGARTEN, CONNOR BOULEVARD TRANSPORTATION FACILITY, DEERLAKE MIDDLE, DESOTO TRAIL ELEMENTARY, DEVURN GLENN SERVICE CENTER, ELIZABETH COBB MIDDLE, FAIRVIEW MIDDLE, FOOD SERVICES FACILITY, FORT BRADEN SCHOOL (NEW), FRANK HARTSFIELD ELEMENTARY, FRANK R NIMS MIDDLE, GILCHRIST ELEMENTARY, GRETCHEN EVERHART TRAINABLE MENTALLY HANDICAP CENT, GRIFFIN MIDDLE, HAWKS RISE ELEMENTARY, HOWELL CENTER, JAMES RICKARDS SENIOR HIGH, JOHN C RILEY ELEMENTARY, KATE SULLIVAN ELEMENTARY, KILLEARN LAKES ELEMENTARY, LAWTON M CHILES SENIOR HIGH, LCSB FACILITIES, MAINTENANCE & CONSTRUCTION COMPOUND, LEON SENIOR HIGH, LEWIS M LIVELY TECHNICAL CENTER, LILLIAN RUEDIGER ELEMENTARY, LINCOLN SENIOR HIGH, LIVELY TECHNICAL COLLEGE EAST CAMPUS, MAIN TRANSPORTATION FACILITY, MEHRDAD 'PEPPER' GHAZVINI LEARNING CENTER, MICHAEL J CONLEY ELEMENTARY SCHOOL AT SOUTHWOOD, OAK RIDGE ELEMENTARY, P A C E CENTER (old), PINEVIEW ELEMENTARY, PROPERTY MANAGEMENT WAREHOUSE, R.N. GOODEN/NANCY RUSSELL CENTER AT WESSON, ROBERTS ELEMENTARY, SABAL PALM ELEMENTARY, SAIL (OLD), SCHOOL FOR ARTS AND INNOVATIVE LEARNING-SAIL (NEW), SEALEY ELEMENTARY. SPRINGWOOD ELEMENTARY, SWIFT CREEK MIDDLE, TECHNOLOGY AND INFORMATION SERVICES, WALTER T MOORE JR ELEMENTARY, WILLIAM J MONTFORD III MIDDLE SCHOOL, WOODVILLE SCHOOL

Furniture Fixtures and Equipment District Wide \$1,000,000 \$1,000,000 \$1,000,000 \$1,000,000 \$1,000,000 \$5,000,000

Locations AMOS P GODBY SENIOR HIGH, APALACHEE ELEMENTARY, ASTORIA PARK ELEMENTARY, AUGUSTA RAA MIDDLE, BELLE VUE MIDDLE, BLOXHAM BUILDING, BOND ELEMENTARY SCHOOL, BUCK LAKE ELEMENTARY, CANOPY OAKS ELEMENTARY, CHAIRES ELEMENTARY, CHAIRES ELEMENTARY PRE-KINDERGARTEN, CONNOR BOULEVARD TRANSPORTATION FACILITY, DEERLAKE MIDDLE, DESOTO TRAIL ELEMENTARY, DEVURN GLENN SERVICE CENTER, ELIZABETH COBB MIDDLE, FAIRVIEW MIDDLE, FOOD SERVICES FACILITY, FORT BRADEN SCHOOL (NEW), FRANK HARTSFIELD ELEMENTARY, FRANK R NIMS MIDDLE, GILCHRIST ELEMENTARY, GRETCHEN EVERHART TRAINABLE MENTALLY HANDICAP CENT, GRIFFIN MIDDLE, HAWKS RISE ELEMENTARY, HOWELL CENTER, JAMES RICKARDS SENIOR HIGH, JOHN C RILEY ELEMENTARY, KATE SULLIVAN ELEMENTARY, KILLEARN LAKES ELEMENTARY, LAWTON M CHILES SENIOR HIGH, LCSB FACILITIES, MAINTENANCE & CONSTRUCTION COMPOUND, LEON SENIOR HIGH, LEWIS M LIVELY TECHNICAL CENTER, LILLIAN RUEDIGER ELEMENTARY, LINCOLN SENIOR HIGH, LIVELY TECHNICAL COLLEGE EAST CAMPUS, MAIN TRANSPORTATION FACILITY, MEHRDAD 'PEPPER' GHAZVINI LEARNING CENTER, MICHAEL J CONLEY ELEMENTARY SCHOOL AT SOUTHWOOD, OAK RIDGE ELEMENTARY, P A C E CENTER (old), PINEVIEW ELEMENTARY, PROPERTY MANAGEMENT WAREHOUSE, R.N. GOODEN/NANCY RUSSELL CENTER AT WESSON, ROBERTS ELEMENTARY, SABAL PALM ELEMENTARY, SAIL (OLD), SCHOOL FOR ARTS AND INNOVATIVE LEARNING-SAIL (NEW), SEALEY ELEMENTARY, SPRINGWOOD ELEMENTARY, SWIFT CREEK MIDDLE, TECHNOLOGY AND INFORMATION SERVICES, WALTER T MOORE JR ELEMENTARY, WILLIAM J MONTFORD III MIDDLE SCHOOL, WOODVILLE SCHOOL

\$1,000,000 \$1,000,000 \$1,000,000 \$1,000,000 \$1.000.000 \$5,000,000 Carpet/Floor Covering Replacement DW

AMOS P GODBY SENIOR HIGH, APALACHEE ELEMENTARY, ASTORIA PARK ELEMENTARY, AUGUSTA RAA MIDDLE, BELLE VUE MIDDLE, BLOXHAM BUILDING, BOND ELEMENTARY SCHOOL, BUCK LAKE ELEMENTARY, CANOPY OAKS ELEMENTARY, CHAIRES ELEMENTARY, CHAIRES ELEMENTARY PRE-KINDERGARTEN, CONNOR BOULEVARD TRANSPORTATION FACILITY, DEERLAKE MIDDLE, DESOTO TRAIL ELEMENTARY, DEVURN GLENN SERVICE CENTER, ELIZABETH COBB MIDDLE, FAIRVIEW MIDDLE, FOOD SERVICES FACILITY, FORT BRADEN SCHOOL (NEW), FRANK HARTSFIELD ELEMENTARY, FRANK R NIMS MIDDLE, GILCHRIST ELEMENTARY, GRETCHEN EVERHART TRAINABLE MENTALLY HANDICAP CENT, GRIFFIN MIDDLE, HAWKS RISE ELEMENTARY, HOWELL CENTER, JAMES RICKARDS SENIOR HIGH, JOHN C RILEY ELEMENTARY, KATE SULLIVAN ELEMENTARY, KILLEARN LAKES ELEMENTARY, LAWTON M CHILES SENIOR HIGH, LCSB FACILITIES, MAINTENANCE & CONSTRUCTION COMPOUND, LEON SENIOR HIGH, LEWIS M LIVELY TECHNICAL CENTER, LILLIAN RUEDIGER ELEMENTARY, LINCOLN SENIOR HIGH, LIVELY TECHNICAL COLLEGE EAST CAMPUS, MAIN TRANSPORTATION FACILITY, MEHRDAD 'PEPPER' GHAZVINI LEARNING CENTER, MICHAEL J CONLEY ELEMENTARY SCHOOL AT SOUTHWOOD, OAK RIDGE ELEMENTARY, P A C E CENTER (old), PINEVIEW ELEMENTARY, PROPERTY MANAGEMENT WAREHOUSE, R.N. GOODEN/NANCY RUSSELL CENTER AT WESSON, ROBERTS ELEMENTARY, SABAL PALM ELEMENTARY, SAIL (OLD), SCHOOL FOR ARTS AND INNOVATIVE LEARNING-SAIL (NEW), SEALEY ELEMENTARY, SPRINGWOOD ELEMENTARY, SWIFT CREEK MIDDLE, TECHNOLOGY AND INFORMATION SERVICES, WALTER T MOORE JR ELEMENTARY, WILLIAM J MONTFORD III MIDDLE SCHOOL, WOODVILLE SCHOOL

\$13,353,993

\$13,353,993

\$13,353,993

Local 1.50 Mill Expenditure For Maintenance, Repair and Renovation

Total:

Anticipated expenditures expected from local funding sources over the years covered by the current work plan.

\$13,430,000

item	2023 - 2024 Actual Budget	2024 - 2025 Projected	2025 - 2026 Projected	2026 - 2027 Projected	2027 - 2028 Projected	Total
Remaining Maint and Repair from 1.5 Mills	\$13,430,000	\$13,353,993	\$13,353,993	\$13,353,993	\$13,353,993	\$66,845,972
Maintenance/Repair Salaries	\$1,250,000	\$1,250,000	\$1,250,000	\$1,250,000	\$1,250,000	\$6,250,000
School Bus Purchases	\$1,500,000	\$1,500,000	\$1,500,000	\$1,500,000	\$1,500,000	\$7,500,000
Other Vehicle Purchases	\$0	\$0	\$0	\$0	\$0	\$0
Capital Outlay Equipment	\$0	\$0	\$0	\$0	\$0	\$0

\$66,845,972

\$13,353,993

Rent/Lease Payments	\$0	\$0	\$0	\$0	\$0	\$0
COP Debt Service	\$10,658,499	\$9,326,825	\$9,327,837	\$3,111,848	\$3,111,848	\$35,536,857
Rent/Lease Relocatables	\$0	\$0	\$0	\$0	\$0	\$0
Environmental Problems	\$0	\$0	\$0	\$0	\$0	\$0
s.1011.14 Debt Service	\$0	\$0	\$0	\$0	\$0	\$0
Special Facilities Construction Account	\$0	\$0	\$0	\$0	\$0	\$0
Premiums for Property Casualty Insurance - 1011.71 (4a,b)	\$2,500,000	\$2,500,000	\$2,500,000	\$2,500,000	\$2,500,000	\$12,500,000
Qualified School Construction Bonds (QSCB)	\$0	\$0	\$0	\$0	\$0	\$0
Qualified Zone Academy Bonds (QZAB)	\$0	\$0	\$0	\$0	\$0	\$0
Sales Tax Bond Payment	\$7,418,075	\$7,413,200	\$7,402,825	\$7,431,200	\$7,431,200	\$37,096,500
Charter Schools SB 376	\$1,394,326	\$1,394,326	\$1,394,326	\$1,394,326	\$1,394,326	\$6,971,630
Bus Lease Purchase 2014	\$991,397	\$0	\$0	\$0	\$0	\$991,397
Local Expenditure Totals:	\$39,142,297	\$36,738,344	\$36,728,981	\$30,541,367	\$30,541,367	\$173,692,356

Revenue

1.50 Mill Revenue Source

Schedule of Estimated Capital Outlay Revenue from each currently approved source which is estimated to be available for expenditures on the projects included in the tentative district facilities work program. All amounts are NET after considering carryover balances, interest earned, new COP's, 1011.14 and 1011.15 loans, etc. Districts cannot use 1.5-Mill funds for salaries except for those explicitly associated with maintenance/repair projects. (1011.71 (5), F.S.)

Item	Fund	2023 - 2024 Actual Value	2024 - 2025 Projected	2025 - 2026 Projected	2026 - 2027 Projected	2027 - 2028 Projected	Total
(1) Non-exempt property assessed valuation		\$24,929,924,768	\$25,428,523,263	\$25,937,093,728	\$26,455,835,603	\$26,984,952,315	\$129,736,329,677
(2) The Millage projected for discretionary capital outlay per s.1011.71		1.50	1.50	1.50	1.50	1.50	
(3) Full value of the 1.50-Mill discretionary capital outlay per s.1011.71		\$41,882,274	\$42,719,919	\$43,574,317	\$44,445,804	\$45,334,720	\$217,957,034
(4) Value of the portion of the 1.50 -Mill ACTUALLY levied	370	\$35,899,092	\$36,617,073	\$37,349,415	\$38,096,403	\$38,858,331	\$186,820,314
(5) Difference of lines (3) and (4)		\$5,983,182	\$6,102,846	\$6,224,902	\$6,349,401	\$6,476,389	\$31,136,720

PECO Revenue Source

The figure in the row designated "PECO Maintenance" will be subtracted from funds available for new construction because PECO maintenance dollars cannot be used for new construction.

Item	Fund	2023 - 2024 Actual Budget	2024 - 2025 Projected	2025 - 2026 Projected	2026 - 2027 Projected	2027 - 2028 Projected	Total
PECO New Construction	340	\$1,400,852	\$1,428,869	\$1,457,446	\$1,486,595	\$1,516,327	\$7,290,089
PECO Maintenance Expenditures		\$0	\$0	\$0	\$0	\$0	\$0
		\$1,400,852	\$1,428,869	\$1,457,446	\$1,486,595	\$1,516,327	\$7,290,089

Page 15 of 34 2/20/2024 2:52:57 PM

CO & DS Revenue Source

Revenue from Capital Outlay and Debt Service funds.

Item	Fund	2023 - 2024 Actual Budget	2024 - 2025 Projected	2025 - 2026 Projected	2026 - 2027 Projected	2027 - 2028 Projected	Total
CO & DS Cash Flow-through Distributed	360	\$1,261,661	\$1,261,661	\$1,261,661	\$1,261,661	\$1,261,661	\$6,308,305
CO & DS Interest on Undistributed CO	360	\$20,201	\$20,201	\$20,201	\$20,201	\$20,201	\$101,005
		\$1,281,862	\$1,281,862	\$1,281,862	\$1,281,862	\$1,281,862	\$6,409,310

Fair Share Revenue Source

All legally binding commitments for proportionate fair-share mitigation for impacts on public school facilities must be included in the 5-year district work program. Nothing reported for this section.

Sales Surtax Referendum

Specific information about any referendum for a 1-cent or 1/2-cent surtax referendum during the previous year.

Did the school district hold a surtax referendum during the past fiscal year 2022 - 2023?

No

Additional Revenue Source

Any additional revenue sources

Item	2023 - 2024 Actual Value	2024 - 2025 Projected	2025 - 2026 Projected	2026 - 2027 Projected	2027 - 2028 Projected	Total
Proceeds from a s.1011.14/15 F.S. Loans	\$0	\$0	\$0	\$0	\$0	\$0
District Bonds - Voted local bond referendum proceeds per s.9, Art VII State Constitution	\$0	\$0	\$0	\$0	\$0	\$0
Proceeds from Special Act Bonds	\$0	\$0	\$0	\$0	\$0	\$0
Estimated Revenue from CO & DS Bond Sale	\$0	\$0	\$0	\$0	\$0	\$0
Proceeds from Voted Capital Improvements millage	\$0	\$0	\$0	\$0	\$0	\$0
Other Revenue for Other Capital Projects	\$0	\$0	\$0	\$0	\$0	\$0
Proceeds from 1/2 cent sales surtax authorized by school board	\$30,674,234	\$31,287,718	\$31,913,473	\$32,551,742	\$33,020,777	\$159,447,944
Proceeds from local governmental infrastructure sales surtax	\$0	\$0	\$0	\$0	\$0	\$0
Proceeds from Certificates of Participation (COP's) Sale	\$0	\$0	\$0	\$0	\$0	\$0

2/20/2024 2:52:57 PM

Subtotal	\$45,816,855	\$40,979,090	\$39,283,382	\$37,615,661	\$38,576,163	\$202,271,151
Capital Outlay Projects Funds Balance Carried Forward From Total Fund Balance Carried Forward	\$0	\$0	\$0	\$0	\$0	\$0
One Cent - 1/2 Cent Sales Surtax Debt Service From Total Fund Balance Carried Forward	\$0	\$0	\$0	\$0	\$0	\$0
Special Facilities Construction Account	\$0	\$0	\$0	\$0	\$0	\$0
General Capital Outlay Obligated Fund Balance Carried Forward From Total Fund Balance Carried Forward	\$0	\$0	\$0	\$0	\$0	\$0
Total Fund Balance Carried Forward	\$15,142,621	\$9,691,372	\$7,369,909	\$5,063,919	\$5,555,386	\$42,823,207
Revenue from Bonds pledging proceeds from 1 cent or 1/2 cent Sales Surtax	\$0	\$0	\$0	\$0	\$0	\$0
Interest, Including Profit On Investment	\$0	\$0	\$0	\$0	\$0	\$0
Grants from local governments or not-for- profit organizations	\$0	\$0	\$0	\$0	\$0	\$0
Private donations	\$0	\$0	\$0	\$0	\$0	\$0
Impact fees received	\$0	\$0	\$0	\$0	\$0	\$0
Proportionate share mitigation (actual cash revenue only, not in kind donations)	\$0	\$0	\$0	\$0	\$0	\$0
Federal Grants	\$0	\$0	\$0	\$0	\$0	\$0
District Equity Recognition	\$0	\$0	\$0	\$0	\$0	\$0
Classrooms for Kids	\$0	\$0	\$0	\$0	\$0	\$0
Classrooms First Bond proceeds amount authorized in FY 1997-98	\$0	\$0	\$0	\$0	\$0	\$0

Total Revenue Summary

Item Name	2023 - 2024 Budget	2024 - 2025 Projected	2025 - 2026 Projected	2026 - 2027 Projected	2027 - 2028 Projected	Five Year Total
Local 1.5 Mill Discretionary Capital Outlay Revenue	\$35,899,092	\$36,617,073	\$37,349,415	\$38,096,403	\$38,858,331	\$186,820,314
PECO and 1.5 Mill Maint and Other 1.5 Mill Expenditures	(\$39,142,297)	(\$36,738,344)	(\$36,728,981)	(\$30,541,367)	(\$30,541,367)	(\$173,692,356)
PECO Maintenance Revenue	\$0	\$0	\$0	\$0	\$0	\$0
Available 1.50 Mill for New Construction	(\$3,243,205)	(\$121,271)	\$620,434	\$7,555,036	\$8,316,964	\$13,127,958

Item Name	2023 - 2024 Budget	2024 - 2025 Projected	2025 - 2026 Projected	2026 - 2027 Projected	2027 - 2028 Projected	Five Year Total
CO & DS Revenue	\$1,281,862	\$1,281,862	\$1,281,862	\$1,281,862	\$1,281,862	\$6,409,310
PECO New Construction Revenue	\$1,400,852	\$1,428,869	\$1,457,446	\$1,486,595	\$1,516,327	\$7,290,089

Page 17 of 34 2/20/2024 2:52:57 PM

Other/Additional Revenue	\$45,816,855	\$40,979,090	\$39,283,382	\$37,615,661	\$38,576,163	\$202,271,151
Total Additional Revenue	\$48,499,569	\$43,689,821	\$42,022,690	\$40,384,118	\$41,374,352	\$215,970,550
Total Available Revenue	\$45,256,364	\$43,568,550	\$42,643,124	\$47,939,154	\$49,691,316	\$229,098,508

Project Schedules

Capacity Project Schedules

A schedule of capital outlay projects necessary to ensure the availability of satisfactory classrooms for the projected student enrollment in K-12 programs.

Project Description	Location		2023 - 2024	2024 - 2025	2025 - 2026	2026 - 2027	2027 - 2028	Total	Funded
Renovate/Remodel to close in pods and add additional classrooms - includes sprinkling buildings and re-roof	WALTER T MOORE JR ELEMENTARY	Planned Cost:	\$0	\$4,500,000	\$0	\$0	\$0	\$4,500,000	No
	St	udent Stations:	0	66	0	0	0	66	
	Tot	al Classrooms:	0	2	0	0	0	2	
		Gross Sq Ft:	0	2,862	0	0	0	2,862	
New Wing - 10 classrooms	AUGUSTA RAA MIDDLE	Planned Cost:	\$0	\$0	\$15,000,000	\$14,000,000	\$12,000,000	\$41,000,000	Yes
	St	udent Stations:	0	0	220	0	0	220	
	Tot	al Classrooms:	0	0	10	0	0	10	
		Gross Sq Ft:	0	0	15,000	0	0	15,000	
New Construction, Remodel and Renovation	ELIZABETH COBB MIDDLE	Planned Cost:	\$0	\$0	\$0	\$14,000,000	\$10,000,000	\$24,000,000	Yes
	St	udent Stations:	0	0	0	132	0	132	
	Tot	al Classrooms:	0	0	0	6	0	6	
		Gross Sq Ft:	0	0	0	12,858	0	12,858	

Page 18 of 34 2/20/2024 2:52:57 PM

90,222

New Building - 15 classrooms - to Replace buildings 2 & 4 and increase the number of classrooms - Demolish building 2 & 4 Remodel and Renovate Gym	GRIFFIN MIDDLE	Planned Cost:	\$0	\$0	\$12,000,000	\$0	\$0	\$12,000,000	Yes
	St	udent Stations:	88	0	0	0	0	88	
	Tot	al Classrooms:	4	0	0	0	0	4	
		Gross Sq Ft:	30,000	0	0	0	0	30,000	
New Office and Classroom Wing and new Gym	WOODVILLE SCHOOL	Planned Cost:	\$0	\$12,000,000	\$0	\$0	\$0	\$12,000,000	No
	St	udent Stations:	0	286	0	0	0	286	
	Tot	al Classrooms:	0	2	60	0	0	62	
		Gross Sq Ft:	0	29,502	0	0	0	29,502	
V		Planned Cost:	\$0	\$16,500,000	\$27,000,000	\$28,000,000	\$22,000,000	\$93,500,000	
	Stu	dent Stations:	88	352	220	132	0	792	
	Tota	l Classrooms:	4	4	70	6	0	84	

30,000

12,858

15,000

Other Project Schedules

Major renovations, remodeling, and additions of capital outlay projects that do not add capacity to schools.

Gross Sq Ft:

Project Description	Location	2023 - 2024 Actual Budget	2024 - 2025 Projected	2025 - 2026 Projected	2026 - 2027 Projected	2027 - 2028 Projected	Total	Funded
Remodel buildings 1 & 8	GILCHRIST ELEMENTARY	\$0	\$1,111,120	\$0	\$0	\$0	\$1,111,120	Yes
MS Enterprise Agreement	TECHNOLOGY AND INFORMATION SERVICES	\$2,300,000	\$2,300,000	\$2,300,000	\$2,300,000	\$2,300,000	\$11,500,000	Yes
Upgrade core switches; upgrade wireless access points	TECHNOLOGY AND INFORMATION SERVICES	\$2,500,000	\$2,500,000	\$2,500,000	\$2,500,000	\$2,500,000	\$12,500,000	Yes
Site Improvement	APALACHEE ELEMENTARY	\$0	\$0	\$0	\$100,000	\$0	\$100,000	No
Site Improvement	ASTORIA PARK ELEMENTARY	\$0	\$200,000	\$0	\$0	\$0	\$200,000	Yes
Site Improvement	BOND ELEMENTARY SCHOOL	\$0	\$0	\$0	\$114,974	\$0	\$114,974	No
Renovate Bldgs 1, 2, 3, 4, 6, 7	BUCK LAKE ELEMENTARY	\$0	\$0	\$0	\$10,834,242	\$0	\$10,834,242	No
Renovate Buildings 1-7	CHAIRES ELEMENTARY	\$0	\$0	\$0	\$11,635,194	\$0	\$11,635,194	No
Bldgs 2, 3, 4, 6 and 7 - Renovation	DEERLAKE MIDDLE	\$0	\$0	\$0	\$4,000,000	\$0	\$4,000,000	No
Cafeteria/Kitchen	FRANK HARTSFIELD ELEMENTARY	\$3,000,000	\$0	\$0	\$0	\$0	\$3,000,000	Yes

Page 19 of 34 2/20/2024 2:52:57 PM

Site Improvement	JOHN C RILEY ELEMENTARY	\$0	\$100,000	\$0	\$0	\$0	\$100,000	Yes
Renovate Bldgs 1, 2, 9, 10, 11 and 12	JOHN C RILEY ELEMENTARY	\$0	\$0	\$0	\$5,720,376	\$0	\$5,720,376	No
Renovate Bldgs 1, 3 and 4	KATE SULLIVAN ELEMENTARY	\$0	\$0	\$5,000,000	\$2,824,625	\$6,919,612	\$14,744,237	No
Renovate Bldgs 1, 2, 3, 5, 6, 7 and 8	LAWTON M CHILES SENIOR HIGH	\$0	\$0	\$0	\$14,000,000	\$0	\$14,000,000	No
Renovate Bldgs 1, 2, 3, 4, 5, 6 and 8	OAK RIDGE ELEMENTARY	\$0	\$0	\$0	\$11,939,154	\$0	\$11,939,154	Yes
Site Improvement	PINEVIEW ELEMENTARY	\$0	\$0	\$0	\$100,000	\$0	\$100,000	Yes
Renovate Bldgs 1, 2, 4 and 5	PINEVIEW ELEMENTARY	\$0	\$0	\$0	\$0	\$7,740,006	\$7,740,006	No
Renovate Bldgs 1-4	ROBERTS ELEMENTARY	\$0	\$0	\$0	\$12,397,230	\$0	\$12,397,230	No
Renovate Campus	SPRINGWOOD ELEMENTARY	\$0	\$0	\$0	\$11,848,818	\$0	\$11,848,818	No
Site Improvement	SWIFT CREEK MIDDLE	\$0	\$0	\$0	\$200,000	\$0	\$200,000	No
Renovate Bldgs 2, 3, 4, 5, 6, 7 and 8	SWIFT CREEK MIDDLE	\$0	\$0	\$0	\$12,653,625	\$0	\$12,653,625	No
Renovate Buildings 1 & 2	WOODVILLE SCHOOL	\$0	\$5,727,150	\$0	\$0	\$0	\$5,727,150	Yes
Site Improvement	OAK RIDGE ELEMENTARY	\$0	\$0	\$100,000	\$0	\$0	\$100,000	No
Site Improvement	AMOS P GODBY SENIOR HIGH	\$0	\$200,000	\$0	\$0	\$0	\$200,000	Yes
Site Improvement	LILLIAN RUEDIGER ELEMENTARY	\$0	\$0	\$0	\$100,000	\$0	\$100,000	No
Site Improvement	CANOPY OAKS ELEMENTARY	\$0	\$0	\$0	\$100,000	\$0	\$100,000	No
Site Improvement	LAWTON M CHILES SENIOR HIGH	\$0	\$0	\$0	\$100,000	\$0	\$100,000	No
Renovate Bldgs 1, 2, 3, 4, 5, 6 and 9	KILLEARN LAKES ELEMENTARY	\$0	\$0	\$5,000,000	\$0	\$0	\$5,000,000	No
Site Improvement	AUGUSTA RAA MIDDLE	\$0	\$100,000	\$0	\$0	\$0	\$100,000	Yes
Site Improvement/Parking	BUCK LAKE ELEMENTARY	\$0	\$200,000	\$0	\$0	\$0	\$200,000	Yes
Site Improvement	DEERLAKE MIDDLE	\$0	\$0	\$0	\$100,000	\$0	\$100,000	No
Site Improvement	DESOTO TRAIL ELEMENTARY	\$0	\$0	\$0	\$100,000	\$0	\$100,000	No
Site Improvement	ELIZABETH COBB MIDDLE	\$0	\$100,000	\$0	\$0	\$0	\$100,000	Yes
Renovate Site	FOOD SERVICES FACILITY	\$0	\$0	\$0	\$7,000,000	\$0	\$7,000,000	No
Site Improvement	FRANK R NIMS MIDDLE	\$0	\$100,000	\$0	\$0	\$0	\$100,000	Yes
Site Improvement	GRIFFIN MIDDLE	\$0	\$0	\$0	\$100,000	\$0		
Site Improvement	HAWKS RISE ELEMENTARY	\$0	\$0	\$0	\$100,000	\$0	\$100,000	No
Site Improvement	KATE SULLIVAN ELEMENTARY	\$0	\$0	\$0	\$100,000	\$0	\$100,000	No
Site Improvement	KILLEARN LAKES ELEMENTARY	\$0	\$0	\$100,000	\$0	\$0	\$100,000	No

Page 20 of 34 2/20/2024 2:52:57 PM

LEON COUNTY SCHOOL DISTRICT

Site Improvement	MEHRDAD 'PEPPER' GHAZVINI LEARNING CENTER	\$0	\$0	\$0	\$100,000	\$0	\$100,000	No
Site Improvement	MICHAEL J CONLEY ELEMENTARY SCHOOL AT SOUTHWOOD	\$0	\$0	\$100,000	\$0	\$0	\$100,000	No
Site Improvement	ROBERTS ELEMENTARY	\$0	\$0	\$0	\$100,000	\$0	\$100,000	No
Site Improvement	SABAL PALM ELEMENTARY	\$0	\$0	\$0	\$100,000	\$0	\$100,000	No
Renovate Buildings 1, 2, 4, 5, and 6	SABAL PALM ELEMENTARY	\$0	\$0	\$0	\$3,632,988	\$0	\$3,632,988	No
Renovate Buildings 2-5	SEALEY ELEMENTARY	\$0	\$0	\$2,326,818	\$0	\$0	\$2,326,818	No
Site Improvement	WILLIAM J MONTFORD	\$0	\$0	\$0	\$100,000	\$0	\$100,000	No
Renovate/Remodel Building 7	LEON SENIOR HIGH	\$9,500,000	\$0	\$0	\$0	\$0	\$9,500,000	Yes
Site Expansion - 6 acres	LEON SENIOR HIGH	\$0	\$0	\$0	\$2,000,000	\$0	\$2,000,000	No
Expand Site 10 acres	JAMES RICKARDS SENIOR HIGH	\$0	\$0	\$0	\$1,500,000	\$0	\$1,500,000	No
Expand Site 15 acres	LAWTON M CHILES SENIOR HIGH	\$0	\$0	\$0	\$1,000,000	\$0	\$1,000,000	No
Renovate/Remodel Building 1	LEON SENIOR HIGH	\$0	\$4,000,000	\$0	\$0	\$0	\$4,000,000	Yes
Expand Site - 2 acres	FRANK HARTSFIELD ELEMENTARY	\$0	\$0	\$0	\$750,000	\$0	\$750,000	No
Contingency	Location not specified	\$2,956,364	\$0	\$0	\$0	\$0	\$2,956,364	Yes
Expand Site 2 acres	KATE SULLIVAN ELEMENTARY	\$0	\$0	\$0	\$1,000,000	\$0	\$1,000,000	No
Expand Site 17 acres	MAIN TRANSPORTATION FACILITY	\$0	\$0	\$0	\$1,000,000	\$0	\$1,000,000	No
Expand and Remodel office	SWIFT CREEK MIDDLE	\$0	\$0	\$0	\$1,700,000	\$0	\$1,700,000	No
Remodel/Expand Dining - Building 8	JOHN C RILEY ELEMENTARY	\$0	\$0	\$5,516,306	\$0	\$0	\$5,516,306	No
Re-roof Buildings DW	Location not specified	\$0	\$3,000,000	\$3,000,000	\$3,000,000	\$3,000,000	\$12,000,000	Yes
Renovate	AMOS P GODBY SENIOR HIGH	\$0	\$0	\$0	\$6,000,000	\$0	\$6,000,000	No
Bldgs 1, 2, 3, 4, 6 and 7 - Renovate	DESOTO TRAIL ELEMENTARY	\$0	\$0	\$5,000,000	\$6,217,606	\$0	\$11,217,606	No
Renovate Bldgs 3 and 5	LINCOLN SENIOR HIGH	\$0	\$0	\$0	\$3,977,688	\$0	\$3,977,688	No
Renovate Campus	FORT BRADEN SCHOOL (NEW)	\$0	\$0	\$6,000,000	\$6,275,835	\$0	\$12,275,835	No
Project description not specified	Location not specified	\$0	\$0	\$0	\$0	\$0	\$0	No
Site Improvement	LEON SENIOR HIGH	\$0	\$0	\$0	\$100,000	\$0	\$100,000	No
Re-roof Building 4	LEON SENIOR HIGH	\$0	\$0	\$0	\$1,000,000	\$0	\$1,000,000	No
Re-roof buildings	SABAL PALM ELEMENTARY	\$0	\$0	\$2,000,000	\$2,000,000	\$0	\$4,000,000	No
Replace Gym	AUGUSTA RAA MIDDLE	\$0	\$0	\$5,000,000	\$0	\$0	\$5,000,000	Yes
Replace Gym and Cafeteria	GRIFFIN MIDDLE	\$12,500,000	\$15,000,000	\$0	\$0	\$0	\$27,500,000	Yes
Renovate Buildings 1, 2, 3, 4, 5 and 6.	CANOPY OAKS ELEMENTARY	\$0	\$0	\$0	\$0	\$4,979,362	\$4,979,362	No

Page 21 of 34 2/20/2024 2:52:57 PM

New Cafeteria - remodel existing cafeteria - Gym	FRANK R NIMS MIDDLE	\$12,500,000	\$3,000,000	\$0	\$0	\$0	\$15,500,000	Yes
Remodel/Renovate campus	ELIZABETH COBB MIDDLE	\$0	\$0	\$2,843,124	\$0	\$19,891,316	\$22,734,440	Yes
New Construction - Multipurpose (Dining)	APALACHEE ELEMENTARY	\$0	\$0	\$0	\$0	\$868,180	\$868,180	No
Renovate Buildings 1 and 2	ASTORIA PARK ELEMENTARY	\$0	\$0	\$0	\$7,809,972	\$0	\$7,809,972	No
New Covered Play Area	CANOPY OAKS ELEMENTARY	\$0	\$0	\$0	\$1,108,465	\$0	\$1,108,465	No
New Covered Play Area	CHAIRES ELEMENTARY	\$0	\$0	\$0	\$894,740	\$0	\$894,740	No
Site improvement	CHAIRES ELEMENTARY	\$0	\$0	\$0	\$100,000	\$0	\$100,000	No
New Covered Play Area	DESOTO TRAIL ELEMENTARY	\$0	\$0	\$0	\$734,135	\$0	\$734,135	No
Site improvement/parking	FORT BRADEN SCHOOL (NEW)	\$0	\$0	\$200,000	\$0	\$0	\$200,000	No
Renovate Buildings 9, 10, 11, 12 and 16	FRANK HARTSFIELD ELEMENTARY	\$0	\$0	\$0	\$4,547,100	\$0	\$4,547,100	No
Remodel Buildings 1, 3, 4, 7, 8	FRANK R NIMS MIDDLE	\$0	\$0	\$0	\$1,501,180	\$0	\$1,501,180	No
Renovate buildings 4, 8, 9	FRANK R NIMS MIDDLE	\$0	\$0	\$0	\$3,848,916	\$0	\$3,848,916	No
Remodel buildings portions of Buildings 1 & 5	GRETCHEN EVERHART TRAINABLE MENTALLY HANDICAP CENT	\$0	\$600,000	\$0	\$0	\$0	\$600,000	Yes
Renovate buildings1, 3, 4, 5, 6, 7, 13, 14, & 15	GRETCHEN EVERHART TRAINABLE MENTALLY HANDICAP CENT	\$0	\$0	\$5,000,000	\$6,855,129	\$0	\$11,855,129	No
Site development - for PE	GRETCHEN EVERHART TRAINABLE MENTALLY HANDICAP CENT	\$0	\$0	\$500,000	\$0	\$0	\$500,000	No
New gym	GRETCHEN EVERHART TRAINABLE MENTALLY HANDICAP CENT	\$0	\$0	\$0	\$1,413,460	\$0	\$1,413,460	No
Renovate buildings 9, 10 and 12	GRIFFIN MIDDLE	\$0	\$0	\$0	\$3,809,925	\$0	\$3,809,925	No
Remodel buildings 2, 3, 4, 5, 12 and 16	FRANK HARTSFIELD ELEMENTARY	\$0	\$0	\$0	\$3,365,008	\$0	\$3,365,008	No
Remodel building 1 office	HAWKS RISE ELEMENTARY	\$0	\$0	\$0	\$134,368	\$0	\$134,368	No
Renovate buildings 1 & 2	HAWKS RISE ELEMENTARY	\$0	\$0	\$0	\$11,832,672	\$0		
New covered play area	HAWKS RISE ELEMENTARY	\$0	\$977,740	\$0	\$0	\$0		
Renovate buildings 12, 20 and 21	JAMES RICKARDS SENIOR HIGH	\$0	\$0	\$0	\$4,738,591	\$0	\$4,738,591	
Renovate buildings 1, 2, 3, 5, 6 7, 8 and 9	LAWTON M CHILES SENIOR HIGH	\$0	\$0	\$0	\$38,507,755		\$38,507,755	
Renovate buildings 2 & 3	LEON SENIOR HIGH	\$0	\$0	\$0	\$6,000,000	\$0	\$6,000,000	No
New industrial lab	LEWIS M LIVELY TECHNICAL CENTER	\$0	\$0	\$0	\$731,800	\$0	\$731,800	No
Remodel buildings 4 and 10	LEWIS M LIVELY TECHNICAL CENTER	\$0	\$0	\$0	\$2,100,000	\$0	\$2,100,000	No
Renovate buildings 1, 2, 3, 7, 8, 9, 10 and 14	LEWIS M LIVELY TECHNICAL CENTER	\$0	\$0	\$0	\$0	\$34,099,208	\$34,099,208	No
Renovate buildings 1, 9, 10, 11, 12, 13	LILLIAN RUEDIGER ELEMENTARY	\$0	\$0	\$0	\$4,153,524	\$0	\$4,153,524	No

Page 22 of 34 2/20/2024 2:52:57 PM

		\$45,256,364	\$43,568,550	\$52,586,248	\$263,229,865	\$82,297,684	\$486,938,711	
Covered Play Area	PINEVIEW ELEMENTARY	\$0	\$200,000	\$0	\$0	\$0	\$200,000	Yes
Add new northside transportation compound behind Chiles	MAIN TRANSPORTATION FACILITY	\$0	\$1,000,000	\$0	\$0	\$0	\$1,000,000	
Remodel Building 3	WOODVILLE SCHOOL	\$0	\$0	\$0	\$538,834	\$0	\$538,834	No
Site Improvement	WALTER T MOORE JR ELEMENTARY	\$0	\$100,000	\$0	\$0	\$0	\$100,000	Yes
New Covered Play Area	WALTER T MOORE JR ELEMENTARY	\$0	\$714,015	\$0	\$0	\$0	\$714,015	
New covered play area	SPRINGWOOD ELEMENTARY	\$0	\$894,740	\$0	\$0	\$0	\$894,740	
Site improvement	SPRINGWOOD ELEMENTARY	\$0	\$0	\$0	\$100,000	\$0	\$100,000	No
new covered play area	SEALEY ELEMENTARY	\$0	\$329,925	\$0	\$0	\$0	\$329,925	Yes
Site improvement	SEALEY ELEMENTARY	\$0	\$0	\$0	\$100,000	\$0	\$100,000	No
Remodel buildings 1, 3 and 8	SABAL PALM ELEMENTARY	\$0	\$0	\$0	\$896,240	\$0	\$896,240	No
Expand covered play area and multipurpose dining	ROBERTS ELEMENTARY	\$0	\$1,113,860	\$0	\$0	\$0	\$1,113,860	Yes
Remodel buildings 1, 3 & 4	ROBERTS ELEMENTARY	\$0	\$0	\$0	\$1,885,696	\$0	\$1,885,696	No
Site development	MAIN TRANSPORTATION FACILITY	\$0	\$0	\$0	\$3,000,000	\$0	, , , , , , , , , , , , , , , , , , , ,	

Additional Project Schedules

Any projects that are not identified in the last approved educational plant survey.

Nothing reported for this section.

Non Funded Growth Management Project Schedules

Schedule indicating which projects, due to planned development, that CANNOT be funded from current revenues projected over the next five years.

Nothing reported for this section.

Tracking

Capacity Tracking

Page 23 of 34 2/20/2024 2:52:57 PM

Location	2023 - 2024 Satis Stu. Sta.	Actual 2023 - 2024 FISH Capacity	Actual 2022 - 2023 COFTE	# Class Rooms	Actual Average 2023 - 2024 Class Size	Actual 2023 - 2024 Utilization	New Stu. Capacity	New Rooms to be Added/Re moved	Projected 2027 - 2028 COFTE	Projected 2027 - 2028 Utilization	Projected 2027 - 2028 Class Size
LEON SENIOR HIGH	1,918	1,822	1,860	76	24	102.00 %	0	0	1,892	104.00 %	25
KATE SULLIVAN ELEMENTARY	823	823	749	43	17	91.00 %	0	0	711	86.00 %	17
ELIZABETH COBB MIDDLE	1,044	939	760	46	17	81.00 %	0	0	746	79.00 %	16
FRANK HARTSFIELD ELEMENTARY	615	615	315	33	10	51.00 %	0	0	287	47.00 %	9
JAMES RICKARDS SENIOR HIGH	1,798	1,708	1,509	69	22	88.00 %	0	0	1,545	90.00 %	22
R.N. GOODEN/NANCY RUSSELL CENTER AT WESSON	334	334	35	19	2	10.00 %	0	0	35	10.00 %	2
SABAL PALM ELEMENTARY	695	695	497	37	13	71.00 %	0	0	459	66.00 %	12
SCHOOL FOR ARTS AND INNOVATIVE LEARNING-SAIL (NEW)	564	423	373	23	16	88.00 %	0	0	409	97.00 %	18
LILLIAN RUEDIGER ELEMENTARY	553	553	482	30	16	87.00 %	0	0	454	82.00 %	15
AUGUSTA RAA MIDDLE	1,121	1,008	845	49	17	84.00 %	0	0	831	82.00 %	17
CHAIRES ELEMENTARY PRE-KINDERGARTEN	103	0	0	7	0	0.00 %	0	0	0	0.00 %	0
WOODVILLE SCHOOL	553	497	487	30	16	98.00 %	0	0	449	90.00 %	15
AMOS P GODBY SENIOR HIGH	1,769	1,680	1,385	73	19	82.00 %	0	0	1,421	85.00 %	19
OAK RIDGE ELEMENTARY	695	695	435	37	12	63.00 %	0	0	407	59.00 %	11
SAIL (OLD)	0	0	0	0	0	0.00 %	0	0	0	0.00 %	0
GRIFFIN MIDDLE	873	785	535	37	14	68.00 %	0	0	530	68.00 %	14
JOHN C RILEY ELEMENTARY	613	613	529	32	17	86.00 %	0	0	501	82.00 %	16
FRANK R NIMS MIDDLE	1,057	951	604	45	13	64.00 %	0	0	590	62.00 %	13
PINEVIEW ELEMENTARY	667	667	374	37	10	56.00 %	0	0	346	52.00 %	9
LEWIS M LIVELY TECHNICAL CENTER	1,367	1,640	90	83	1	5.00 %	0	0	86	5.00 %	1
GILCHRIST ELEMENTARY	941	941	872	50		93.00 %		0	809	86.00 %	16
BELLE VUE MIDDLE	913	0	0	41	0	0.00 %	0	0	0	0.00 %	0
ASTORIA PARK ELEMENTARY	627	627	519	33	16	83.00 %	0	0	479	76.00 %	15
GRETCHEN EVERHART TRAINABLE MENTALLY HANDICAP CENT	351	351	104	34	3			0	100		3
WALTER T MOORE JR ELEMENTARY	717	717	589	38				0	551	77.00 %	15
SEALEY ELEMENTARY	568	568	409	30	14	72.00 %	0	0	395	70.00 %	13

Page 24 of 34 2/20/2024 2:52:57 PM

	40,094	37,718	29,314	1,935	15	77.72 %	0	0	28,173	74.69 %	15
WILLIAM J MONTFORD III MIDDLE SCHOOL	1,164	1,047	913	51	18	87.00 %	0	0	473	45.00 %	9
MICHAEL J CONLEY ELEMENTARY SCHOOL AT SOUTHWOOD	885	885	655	48	14	74.00 %	0	0	617	70.00 %	13
BOND ELEMENTARY SCHOOL	790	790	543	42	13	69.00 %	0	0	515	65.00 %	12
MEHRDAD 'PEPPER' GHAZVINI LEARNING CENTER	428	428	234	21	11	55.00 %	0	0	226	53.00 %	11
ROBERTS ELEMENTARY	980	980	866	53	16	88.00 %	0	0	808	82.00 %	15
CANOPY OAKS ELEMENTARY	742	742	634	39	16	85.00 %	0	0	584	79.00 %	15
SWIFT CREEK MIDDLE	995	895	768	45	17	86.00 %	0	0	763	85.00 %	17
LAWTON M CHILES SENIOR HIGH	1,987	1,887	1,858	81	23	98.00 %	0	0	1,893	100.00 %	23
HAWKS RISE ELEMENTARY	910	910	802	48	17	88.00 %	0	0	749	82.00 %	16
LIVELY TECHNICAL COLLEGE EAST CAMPUS	232	232	18	11	2	8.00 %	0	0	18	8.00 %	2
LINCOLN SENIOR HIGH	2,159	2,051	1,787	91	20	87.00 %	0	0	1,823	89.00 %	20
FORT BRADEN SCHOOL (NEW)	917	825	648	43	15	78.00 %	0	0	610	74.00 %	14
DEERLAKE MIDDLE	1,293	1,163	893	55	16	77.00 %	0	0	879	76.00 %	16
BUCK LAKE ELEMENTARY	779	779	728	41	18	93.00 %	0	0	700	90.00 %	17
DESOTO TRAIL ELEMENTARY	761	761	649	40	16	85.00 %	0	0	621	82.00 %	16
SPRINGWOOD ELEMENTARY	599	599	423	33	13	71.00 %	0	0	449	75.00 %	14
CHAIRES ELEMENTARY	599	599	478	33	14	80.00 %	0	0	450	75.00 %	14
KILLEARN LAKES ELEMENTARY	959	959	774	51	15	81.00 %	0	0	716	75.00 %	14
PACECENTER (old)	0	0	0	0	0	0.00 %	0	0	0	0.00 %	(
FAIRVIEW MIDDLE	1,018	916	749	44	17	82.00 %	0	0	735	80.00 %	17
APALACHEE ELEMENTARY	618	618	539	33	16	87.00 %	0	0	511	83.00 %	15

The COFTE Projected Total (28,173) for 2027 - 2028 must match the Official Forecasted COFTE Total (28,173) for 2027 - 2028 before this section can be completed. In the event that the COFTE Projected Total does not match the Official forecasted COFTE, then the Balanced Projected COFTE Table should be used to balance COFTE.

Projected COFTE for 2027 - 2028	
Elementary (PK-3)	8,652
Middle (4-8)	10,538
High (9-12)	8,983
	28,173

Grade Level Type	Balanced Projected COFTE for 2027 - 2028				
Elementary (PK-3)	0				
Middle (4-8)	0				

High (9-12)	0
	28,173

Relocatable Replacement

Number of relocatable classrooms clearly identified and scheduled for replacement in the school board adopted financially feasible 5-year district work program.

Location	2023 - 2024	2024 - 2025	2025 - 2026	2026 - 2027	2027 - 2028	Year 5 Total
Total Relocatable Replacements:	0	0	0	0	0	0

Charter Schools Tracking

Information regarding the use of charter schools.

Location-Type	# Relocatable units or permanent classrooms	Owner	Year Started or Scheduled	Student Stations	Students Enrolled	Years in Contract	Total Charter Students projected for 2027 - 2028
Arts and Sciences - Thomasville Rd	24	PRIVATE	1999	462	461	3	462
Governor's Charter Academy	51	PRIVATE	2012	1,145	229	4	800
School of Arts and Sciences at the Centre	30	PRIVATE	2015	450	448	6	450
Tallahassee School of Math and Science	31	PRIVATE	2015	600	575	7	600
Tallahassee Classical	43	PRIVATE	2020	1,200	421	2	1,100
	179			3,857	2,134		3,412

Special Purpose Classrooms Tracking

The number of classrooms that will be used for certain special purposes in the current year, by facility and type of classroom, that the district will, 1), not use for educational purposes, and 2), the co-teaching classrooms that are not open plan classrooms and will be used for educational purposes.

School	School Type	# of Elementary K-3 Classrooms	# of Middle 4-8 Classrooms	# of High 9-12 Classrooms	# of ESE Classrooms	# of Combo Classrooms	Total Classrooms
FRANK R NIMS MIDDLE	Educational	0	6	0	0	0	6
PINEVIEW ELEMENTARY	Educational	2	0	0	0	0	2
SWIFT CREEK MIDDLE	Educational	0	2	0	0	0	2
HAWKS RISE ELEMENTARY	Educational	1	0	0	0	0	1
OAK RIDGE ELEMENTARY	Educational	3	0	0	0	0	3
FRANK HARTSFIELD ELEMENTARY	Educational	0	6	0	0	0	6
R.N. GOODEN/NANCY RUSSELL CENTER AT WESSON	Educational	0	5	0	0	0	5
KILLEARN LAKES ELEMENTARY	Educational	1	0	0	0	0	□ 1

SEALEY ELEMENTARY	Educational	1	0	0	0	0	1
Total Educational Classrooms:		8	19	0	0	0	27

School	School Type	# of Elementary K-3 Classrooms	# of Middle 4-8 Classrooms	# of High 9-12 Classrooms	# of ESE Classrooms	# of Combo Classrooms	Total Classrooms
JOHN C RILEY ELEMENTARY	Co-Teaching	1	2	0	2	1	6
PINEVIEW ELEMENTARY	Co-Teaching	5	0	0	3	0	8
GILCHRIST ELEMENTARY	Co-Teaching	0	0	0	8	0	8
LAWTON M CHILES SENIOR HIGH	Co-Teaching	0	0	2	0	0	2
CANOPY OAKS ELEMENTARY	Co-Teaching	2	0	0	7	0	9
ROBERTS ELEMENTARY	Co-Teaching	0	0	0	5	7	12
HAWKS RISE ELEMENTARY	Co-Teaching	0	0	0	4	0	4
OAK RIDGE ELEMENTARY	Co-Teaching	4	0	0	4	0	8
LILLIAN RUEDIGER ELEMENTARY	Co-Teaching	0	0	0	2	0	2
AUGUSTA RAA MIDDLE	Co-Teaching	0	1	0	0	0	1
KATE SULLIVAN ELEMENTARY	Co-Teaching	1	0	0	5	0	6
FRANK HARTSFIELD ELEMENTARY	Co-Teaching	0	0	0	6	1	7
SABAL PALM ELEMENTARY	Co-Teaching	0	0	0	4	0	4
BOND ELEMENTARY SCHOOL	Co-Teaching	0	1	0	0	0	1
FORT BRADEN SCHOOL (NEW)	Co-Teaching	2	2	0	2	0	6
MEHRDAD 'PEPPER' GHAZVINI LEARNING CENTER	Co-Teaching	0	1	0	2	0	3
KILLEARN LAKES ELEMENTARY	Co-Teaching	3	2	0	4	0	9
CHAIRES ELEMENTARY	Co-Teaching	1	4	0	5	0	10
SPRINGWOOD ELEMENTARY	Co-Teaching	0	0	0	4	0	4
DESOTO TRAIL ELEMENTARY	Co-Teaching	0	0	0	0	9	9
BUCK LAKE ELEMENTARY	Co-Teaching	1	1	0	2	0	4
ASTORIA PARK ELEMENTARY	Co-Teaching	0	0	0	2	0	2
WALTER T MOORE JR ELEMENTARY	Co-Teaching	0	0	0	4	0	4
SEALEY ELEMENTARY	Co-Teaching	0	0	0	4	0	4
APALACHEE ELEMENTARY	Co-Teaching	0	0	0	4	0	4
Total Co-Teach	ing Classrooms:	20	14	2	83	18	137

Infrastructure Tracking

Necessary offsite infrastructure requirements resulting from expansions or new schools. This section should include infrastructure information related to capacity project schedules and other project schedules (Section 4).

Not Specified

Proposed location of planned facilities, whether those locations are consistent with the comprehensive plans of all affected local governments, and recommendations for infrastructure and other improvements to land adjacent to existing facilities. Provisions of 1013.33(12), (13) and (14) and 1013.36 must be addressed for new facilities planned within the 1st three years of the plan (Section 5).

Not Specified

Consistent with Comp Plan?

Νo

Net New Classrooms

The number of classrooms, by grade level and type of construction, that were added during the last fiscal year.

List the net new clas	List the net new classrooms to be added in the 2023 - 2024 fiscal year.							
"Classrooms" is defined as capacity carrying classrooms that are added to increase capacity to enable the district to meet the Class Size Amendment.					Totals for fiscal year 2023 - 2024 should match totals in Section 15A.			
Location	2022 - 2023 # Permanent	2022 - 2023 # Modular	2022 - 2023 # Relocatable	2022 - 2023 Total	2023 - 2024 # 2023 - 2024 Permanent Modular		2023 - 2024 # Relocatable	2023 - 2024 Total
Elementary (PK-3)	4	0	0	4	0	0	0	0
Middle (4-8)	0	0	0	0	4	0	0	4
High (9-12)	0	0	0	0	0	0	0	0
	4	0	0	4	4	0	0	4

Relocatable Student Stations

Number of students that will be educated in relocatable units, by school, in the current year, and the projected number of students for each of the years in the workplan.

Site	2023 - 2024	2024 - 2025	2025 - 2026	2026 - 2027	2027 - 2028	5 Year Average
SCHOOL FOR ARTS AND INNOVATIVE LEARNING- SAIL (NEW)	0	0	0	0	0	0
LILLIAN RUEDIGER ELEMENTARY	0	0	0	0	0	0
AUGUSTA RAA MIDDLE	22	22	0	0	0	9
CHAIRES ELEMENTARY PRE-KINDERGARTEN	0	0	0	0	0	0
WOODVILLE SCHOOL	0	0	0	0	0	0
KATE SULLIVAN ELEMENTARY	0	0	0	0	0	0
ELIZABETH COBB MIDDLE	0	0	0	0	0	0
FRANK HARTSFIELD ELEMENTARY	0	0	0	0	0	0
JAMES RICKARDS SENIOR HIGH	0	0	0	0	0	0
R.N. GOODEN/NANCY RUSSELL CENTER AT WESSON	0	0	0	0	0	0
SABAL PALM ELEMENTARY	0	0	0	0	0	0
BOND ELEMENTARY SCHOOL	0	0	0	0	0	0
LEON SENIOR HIGH	0	0	0	0	0	0

2/20/2024 2:52:57 PM

LEON COUNTY SCHOOL DISTRICT

DEERLAKE MIDDLE	0	0	0	0	0	0
FORT BRADEN SCHOOL (NEW)	0	0	0	0	0	0
LINCOLN SENIOR HIGH	0	0	0	0	0	0
MEHRDAD 'PEPPER' GHAZVINI LEARNING CENTER	0	0	0	0	0	0
PACECENTER (old)	0	0	0	0	0	0
KILLEARN LAKES ELEMENTARY	0	0	0	0	0	0
CHAIRES ELEMENTARY	0	0	0	0	0	0
SPRINGWOOD ELEMENTARY	0	0	0	0	0	0
DESOTO TRAIL ELEMENTARY	0	0	0	0	0	0
BUCK LAKE ELEMENTARY	0	0	0	0	0	0
ASTORIA PARK ELEMENTARY	0	0	0	0	0	0
GRETCHEN EVERHART TRAINABLE MENTALLY HANDICAP CENT	0	0	0	0	0	0
WALTER T MOORE JR ELEMENTARY	0	0	0	0	0	0
SEALEY ELEMENTARY	0	0	0	0	0	0
APALACHEE ELEMENTARY	0	0	0	0	0	0
FAIRVIEW MIDDLE	0	0	0	0	0	0
MICHAEL J CONLEY ELEMENTARY SCHOOL AT SOUTHWOOD	0	0	0	0	0	0
WILLIAM J MONTFORD III MIDDLE SCHOOL	0	0	0	0	0	0
JOHN C RILEY ELEMENTARY	0	0	0	0	0	0
FRANK R NIMS MIDDLE	0	0	0	0	0	0
PINEVIEW ELEMENTARY	0	0	0	0	0	0
LEWIS M LIVELY TECHNICAL CENTER	0	0	0	0	0	0
GILCHRIST ELEMENTARY	0	0	0	0	0	0
LAWTON M CHILES SENIOR HIGH	0	0	0	0	0	0
SWIFT CREEK MIDDLE	0	0	0	0	0	0
CANOPY OAKS ELEMENTARY	0	0	0	0	0	0
ROBERTS ELEMENTARY	0	0	0	0	0	0
LIVELY TECHNICAL COLLEGE EAST CAMPUS	0	0	0	0	0	0
HAWKS RISE ELEMENTARY	0	0	0	0	0	0
AMOS P GODBY SENIOR HIGH	0	0	0	0	0	0
OAK RIDGE ELEMENTARY	0	0	0	0	. 0	0
SAIL (OLD)	0	0	0	0	0	0
GRIFFIN MIDDLE	0	0	0	0	0	0
BELLE VUE MIDDLE	0	0	0	0	0	0

Page 29 of 34 2/20/2024 2:52:57 PM

Totals for LEON COUNTY SCHOOL DISTRICT						
Total students in relocatables by year.	22	22	0	0	0	9
Total number of COFTE students projected by year.	29,230	29,115	28,908	28,511	28,173	28,787
Percent in relocatables by year.	0 %	0 %	0 %	0 %	0 %	0 %

Leased Facilities Tracking

Exising leased facilities and plans for the acquisition of leased facilities, including the number of classrooms and student stations, as reported in the educational plant survey, that are planned in that location at the end of the five year workplan.

Location	# of Leased Classrooms 2023 - 2024	FISH Student Stations	Owner	# of Leased Classrooms 2027 - 2028	FISH Student Stations
LEON SENIOR HIGH	0	0		0	0
KATE SULLIVAN ELEMENTARY	0	0		0	0
ELIZABETH COBB MIDDLE	0	0		0	0
FRANK HARTSFIELD ELEMENTARY	0	0		0	0
JAMES RICKARDS SENIOR HIGH	0	0		0	0
R.N. GOODEN/NANCY RUSSELL CENTER AT WESSON	0	0		0	0
SABAL PALM ELEMENTARY	0	0		0	0
SCHOOL FOR ARTS AND INNOVATIVE LEARNING- SAIL (NEW)	0	0		0	0
LILLIAN RUEDIGER ELEMENTARY	0	0		0	0
AUGUSTA RAA MIDDLE	0	0		0	0
CHAIRES ELEMENTARY PRE-KINDERGARTEN	0	0		0	0
WOODVILLE SCHOOL	0	0		0	0
AMOS P GODBY SENIOR HIGH	0	0		0	0
OAK RIDGE ELEMENTARY	0	0		0	0
SAIL (OLD)	0	0		0	0
GRIFFIN MIDDLE	0	0		0	0
JOHN C RILEY ELEMENTARY	0	0		0	0
FRANK R NIMS MIDDLE	0	0		0	0
PINEVIEW ELEMENTARY	0	0		0	0
LEWIS M LIVELY TECHNICAL CENTER	0	0		0	0
GILCHRIST ELEMENTARY	0	0		0	0
BELLE VUE MIDDLE	0	0		0	0
ASTORIA PARK ELEMENTARY	0	0		0	0
GRETCHEN EVERHART TRAINABLE MENTALLY HANDICAP CENT	0	0		0	0
WALTER T MOORE JR ELEMENTARY	0	0		0	0

LEON COUNTY SCHOOL DISTRICT

SEALEY ELEMENTARY	0	0	0 0
APALACHEE ELEMENTARY	0	0	0 0
FAIRVIEW MIDDLE	0	0	0 0
PACECENTER (old)	0	0	0 0
KILLEARN LAKES ELEMENTARY	0	0	0 0
CHAIRES ELEMENTARY	0	0	0 0
SPRINGWOOD ELEMENTARY	0	0	0 0
DESOTO TRAIL ELEMENTARY	0	0	0 0
BUCK LAKE ELEMENTARY	0	0	0 0
DEERLAKE MIDDLE	0	0	0 0
FORT BRADEN SCHOOL (NEW)	0	0	0 0
LINCOLN SENIOR HIGH	0	0	0 0
LIVELY TECHNICAL COLLEGE EAST CAMPUS	0	0	0 0
HAWKS RISE ELEMENTARY	0	0	0 0
LAWTON M CHILES SENIOR HIGH	0	0	0 0
SWIFT CREEK MIDDLE	0	0	0 0
CANOPY OAKS ELEMENTARY	0	0	0 0
ROBERTS ELEMENTARY	0	0	0 0
MEHRDAD 'PEPPER' GHAZVINI LEARNING CENTER	0	0	0 0
BOND ELEMENTARY SCHOOL	0	0	0 0
MICHAEL J CONLEY ELEMENTARY SCHOOL AT SOUTHWOOD	0	0	0 0
WILLIAM J MONTFORD III MIDDLE SCHOOL	0	0	0 0
	0	0	0 0

Failed Standard Relocatable Tracking

Relocatable units currently reported by school, from FISH, and the number of relocatable units identified as 'Failed Standards'.

Nothing reported for this section.

Page 31 of 34 2/20/2024 2:52:57 PM

Planning

Class Size Reduction Planning

Plans approved by the school board that reduce the need for permanent student stations such as acceptable school capacity levels, redistricting, busing, year-round schools, charter schools, magnet schools, public-private partnerships, multitrack scheduling, grade level organization, block scheduling, or other alternatives.

The current Educational Plant Survey for Leon District schools indicates that class size reduction targets can be achieved through a combination of new classroom construction at existing schools, promoting magnet programs at selected schools, and redistricting.

School Closure Planning

Plans for the closure of any school, including plans for disposition of the facility or usage of facility space, and anticipated revenues.

Not Specified

Long Range Planning

Ten-Year Maintenance

District projects and locations regarding the projected need for major renovation, repair, and maintenance projects within the district in years 6-10 beyond the projects plans detailed in the five years covered by the work plan.

Nothing reported for this section.

Ten-Year Capacity

Schedule of capital outlay projects projected to ensure the availability of satisfactory student stations for the projected student enrollment in K-12 programs for the future 5 years beyond the 5-year district facilities work program.

Nothing reported for this section.

Ten-Year Planned Utilization

Schedule of planned capital outlay projects identifying the standard grade groupings, capacities, and planned utilization rates of future educational facilities of the district for both permanent and relocatable facilities.

Grade Level Projections	FISH Student Stations	Actual 2022 - 2023 FISH Capacity	Actual 2022 - 2023 COFTE		Actual 2023 - 2024 / 2032 - 2033 new Student Capacity to be added/removed		Projected 2032 - 2033 Utilization
Elementary - District Totals	16,470	16,470	12,893.42	78.28 %	0	13,983	84.90 %

Page 32 of 34 2/20/2024 2:52:57 PM

LEON COUNTY SCHOOL DISTRICT

	40,094	37,718	29,313.74	77.72 %	0	29,787	78.97 %
Other - ESE, etc	3,394	2,651	446.32	16.82 %	0	500	18.86 %
High - District Totals	10,195	9,571	8,772.60	91.66 %	0	9,053	94.59 %
Middle - District Totals	10,035	9,026	7,201.40	79.78 %	0	6,251	69.26 %

Combination schools are included with the middle schools for student stations, capacity, COFTE and utilization purposes because these facilities all have a 90% utilization factor. Use this space to explain or define the grade groupings for combination schools.

No comments to report.

Ten-Year Infrastructure Planning

Proposed Location of Planned New, Remodeled, or New Additions to Facilities in 06 thru 10 out years (Section 28).

Nothing reported for this section.

Plans for closure of any school, including plans for disposition of the facility or usage of facility space, and anticipated revenues in the 06 thru 10 out years (Section 29).

Nothing reported for this section.

Twenty-Year Maintenance

District projects and locations regarding the projected need for major renovation, repair, and maintenance projects within the district in years 11-20 beyond the projects plans detailed in the five years covered by the work plan.

Nothing reported for this section.

Twenty-Year Capacity

Schedule of capital outlay projects projected to ensure the availability of satisfactory student stations for the projected student enrollment in K-12 programs for the future 11-20 years beyond the 5-year district facilities work program.

Nothing reported for this section.

Twenty-Year Planned Utilization

Schedule of planned capital outlay projects identifying the standard grade groupings, capacities, and planned utilization rates of future educational facilities of the district for both permanent and relocatable facilities.

Grade Level Projections	FISH Student Stations	Actual 2022 - 2023 FISH Capacity	Actual 2022 - 2023 COFTE	Actual 2022 - 2023 Utilization	Actual 2023 - 2024 / 2042 - 2043 new Student Capacity to be added/removed	Projected 2042 - 2043 COFTE	Projected 2042 - 2043 Utilization
Elementary - District Totals	16,470	16,470	12,893.42	78.28 %	0	14,200	86.22 %
Middle - District Totals	10,035	9,026	7,201.40	79.78 %	0	6,500	72.01 %
High - District Totals	10,195	9,571	8,772.60	91.66 %	0	9,300	97.17 %
Other - ESE, etc	3,394	2,651	446.32	16.82 %	0	600	22.63 %
	40,094	37,718	29,313.74	77.72 %	0	30,600	81.13 %

Combination schools are included with the middle schools for student stations, capacity, COFTE and utilization purposes because these facilities all have a 90% utilization factor. Use this space to explain or define the grade groupings for combination schools.

No comments to report.

Twenty-Year Infrastructure Planning

Proposed Location of Planned New, Remodeled, or New Additions to Facilities in 11 thru 20 out years (Section 28).

Nothing reported for this section.

Plans for closure of any school, including plans for disposition of the facility or usage of facility space, and anticipated revenues in the 11 thru 20 out years (Section 29).

Nothing reported for this section.